# Addressing People's Information Needs Directly in a Web Search Result Page

Lydia B. Chilton University of Washington Seattle, WA, USA

hmslydia@cs.washington.edu

Jaime Teevan Microsoft Research Redmond, WA, USA

teevan@microsoft.com

# **ABSTRACT**

Web search engines have historically focused on connecting people with information resources. For example, if a person wanted to know when their flight to Hong Kong was leaving, a search engine might connect them with the airline where they could find flight status information. However, search engines have recently begun to try to meet people's search needs directly. providing, for example, flight status information in response to queries that include an airline and a flight number. In this paper, we use large scale query log analysis to explore the challenges a search engine faces when trying to meet an information need within the context of the search result page. We look at how people's interaction behavior changes when this happens, finding that inline answers can cannibalize clicks from the algorithmic results. We see that in the absence of interaction behavior, an individual's repeat search behavior can be useful in understanding the information's value. We also look at some of the ways user behavior can be used to provide insight into when inline answers might better trigger and what types of additional information might be included in the results.

# **Categories and Subject Descriptors**

H.3.3 [Information Storage and Retrieval]: Information Search and Retrieval – *query formulation, search process*.

## **General Terms**

Measurement, Human Factors.

# Keywords

Answers, question asking, query log analysis, Web search.

# 1. INTRODUCTION

Most Web search engine users have discovered (perhaps without realizing it) a search feature that we call in this paper *Answers*. For example, the query "weather" no longer returns a link to http://www.weather.com as the first result. Instead, major search engines like Google, Yahoo!, and Bing use the top result space to answer the user's query directly within the result page, providing

Permission to make digital or hard copies of all or part of this work for personal or classroom use is granted without fee provided that copies are not made or distributed for profit or commercial advantage and that copies bear this notice and the full citation on the first page. To copy otherwise, or republish, to post on servers or to redistribute to lists, requires prior specific permission and/or a fee.

Conference '10, Month 1–2, 2010, City, State, Country. Copyright 2010 ACM 1-58113-000-0/00/0010...\$10.00.

a pictorial weather forecast of the user's local weather. Figure 1 shows a snapshot of the Weather Answer returned by Bing for the query "weather Beijing". Answers are a step towards the long-standing goal of Web search engines to directly address their searchers' needs, versus merely linking to relevant content.

The process of providing inline search result Answers is different from identifying relevant search results, and thus presents interesting new challenges for search researchers. Information needs that can be answered directly must first be identified. For example, the search engine must realize people issuing weatherrelated queries typically want forecast information. Answer content must then be created or extracted and presented in a way that is targeted towards those needs. For example, weather forecast information must be gathered and shown directly to the user. Further, the presence of Answers on a search result page changes the value of interaction metrics that have been traditionally used to evaluate and improve Web search result quality. When people's needs are met by an Answer, they may not interact with the search result page at all - a signal that is traditionally interpreted as a negative experience. sophisticated interaction metrics, such as ones based on interaction with other elements on the page or repeat engagement, must be used instead.

In this paper we describe our approach to better understand search result Answer evaluation and use. We describe the query log data we analyzed and provide details of the specific Answer types we studied. Our findings include:

- Answers that provide content inline can reduce engagement with the search result page, thus cannibalizing interaction.
- Repeat usage gives us insight into the relevance of Answers, even when clicks are cannibalized.
- People who consistently use the same Answer type over time are often monitoring Answer content. Repeat Answer usage within a session indicates task-based re-use.



Figure 1. An example of a *Weather Answer*. The first result for the query "weather beijing" is a pictorial weather forecast.

 Answers that are triggered with identical queries are often being monitored for new content, while those that are triggered with different queries are exploratory

These findings suggest rich opportunities for search engines as they attempt to directly meet their users needs. We end with a discussion of these promising directions.

# 2. RELATED WORK

There has been a lot of valuable research done in the area of information retrieval and natural language processing to automatically answer the questions people ask via Web search engines. Much of this research focuses on identifying Web queries that have a question-answering intent or using content from the Web to identify and provide good answers [1][11]. This body of work is valuable for understanding when to trigger Answers and what information to provide when they trigger.

In this paper, however, we focus on what Web query log data can tell us about people's interactions with search results that contain Answers. Log data can be a useful tool for understanding what real people do in real world situations with real, self-motivated tasks. But observed behavior does not always reflect the most obvious interpretation. As search engines evolve to provide more content directly to their users versus through links to content, it is important to step back and reflect on how behavioral data can best be used to understand the user's experience.

People's interactions with search results have been studied by a number of researchers as a way to infer how those people understand the results they are presented with. Kelly and Teevan [9] give an overview of this work. Typically, features like which results are clicked (called *clickthrough*) have been used infer which results are relevant and whether the search was an overall success. The use of implicit data must be done with care. People are strongly biased by position in what they choose to click [8], and clicks on results do not necessarily imply satisfaction with the search [6]. Joachims et al. [8] found that clickthrough is more accurate when understood as a relative preference for a result over those surrounding the current result.

When no results are clicked following a query, the query can be considered *abandoned*. Abandoned queries are generally understood to be the result of low quality search results. For example, Radlinski [12] found that a negative correlation between result quality and the abandonment rate, and Hassan et al. [7] found abandoned search sessions were only 10% likely to be successful. As such, abandonment has been used to evaluate search engine performance for specific queries. Wang et al. [19] made use of abandonment as a measure of search result quality, and Sarma et al. [13] used skipped results as negative feedback to reduce query abandonment rate.

Recently there has been some recognition of the fact that people do not always abandoned searches because they are dissatisfied with the results. White and Dumais [1] studied people's motivations for switching search engines, a behavior often proceeded by query abandonment, and found that dissatisfaction and frustration accounted for only about a third of the changes. Feild et al. [5] used abandonment as a baseline for predicting user frustration during search, and found that 43% of the time it did not predict frustration. They were able to predict frustration much better by using richer query log features suggested by White and Dumais [1], like query length and duration of the task. Dupret

and Liao [4] developed a model for interpreting post-click log data to understand document relevance that is particularly useful for queries with a high abandonment rate.

Queries without clicks represent successful searches when the search engine is able to satisfy its user's information need directly within the search result page. Stamou and Efthimiadis found that for 27% of the queries they studied, searchers intended to find what they were looking for directly on the result page. Common reasons cited for this included checking the spelling of the query term, monitoring the query for new content, and learning generally about the query term from the returned snippets.

Although search engines have for years tried to provide as much relevant information as possible about a result within the result page summary [3][17], search results have recently begun to actively provide relevant content separately from search results. We refer to result-less content provided by a search engine as an Answer. Although Answers represent an important shift in how search engines respond to information requests, people's interactions in the presence of Answers are poorly understood. Li et al. [10] analyzed query logs to estimate the potential impact of Answers on abandonment, arguing that any abandoned query for which an Answer was shown probably represents a type of good abandonment. They found nearly half of all abandoned queries returned an Answer that could have satisfied the information need without requiring additional interactions. Their initial exploration into the types of queries with good abandonment suggest the behavior varies greatly by entry point and country of origin.

In this paper, we look more closely at the implicit user interaction behavior that surrounds Answers. We build on the work described above to understand how positive search interactions can be observed in Web search logs for items that do not require interaction to provide benefit. We use different types of implicit feedback than have previously explored. Bailey et al. [2] present a way to understand the relevance of a search page as a whole based on a complete picture of a person's Web page interactions. In a related manner, one approach we take is to look at how behavior with other parts of a result page can tell us about the part we are interested in, namely the Answer. Building on the notion that clicks on some results provide feedback about the unclicked results [8], we introduce the notion of cannibalism. When the clickthrough rate on search result content that is traditionally clicked a lot is reduced, or cannibalized, it helps inform us of the usefulness of search result content that does not receive a lot of clicks. We also look at using search behavior over time to understand a user's satisfaction with their results. People repeat search engine queries regularly [16][18], and we show that this repeat behavior is one way to evaluate a system.

# 3. METHODS

Our analysis of Answer interaction is based on a one week sample of Bing Web search engine query data from August 23, 2010 to August 29, 2010, with a focus on answer triggering, interaction, and use. Associated with each query, the query logs include the query text, an anonymized user identifier, a timestamp, a list of the Web search results returned, their position on the search result page, and whether or not each result was clicked. The query logs also contain information about any Answers that are displayed to the user, and the users' interactions with those Answers.

Although Answers can appear anywhere within the search result list, we focus in our analysis only on Answers shown at the top of the result list. For some queries (e.g., "william shatner") answers are aggregated into a group (e.g., pictures of William Shatner, tweets posted by William Shatner, and a list of movies William Shatner has been in). We exclude these instances from our analysis so as to focus on individual answers.

Users in our sample were selected to have issued at least ten queries spanning at least 24 hours to ensure they had a baseline level of activity. Users are identified by an anonymous ID associated with a user account on a particular computer. As is the case with most log analyses, if a user has more than one computer, that user will have multiple IDs. Conversely, if more than one person uses the same account on a computer, they are amalgamated into a single user. We only look at queries issued in English from within the United States. We exclude IP addresses from within Microsoft, and exclude users with extremely atypical behavior, including any user with more than 400 queries in the seven day window or 100 queries in a single session. (A session is defined as the set of queries issued by an individual with less than 30 minutes between sequential queries.) The sample was further filtered to remove spam and processed so that pagination and back button clicks were treated as the same query.

The resulting sample represents over 200 million queries from 8 million users. Almost a hundred different Answer types triggered as a result of those queries, 42 of which appear in the top position 10,000 times or more (or more than 0.005% of the time). We focus in this paper on a subset of 15 answer types that are 1) occur 10,00 times or more, and 2) illustrate interesting properties of Answer interaction. They are:

- 1. Attractions Answer A list of attractions in a location.
- 2. Currency Answer Currency conversion information.
- 3. Dictionary Answer A dictionary definition of a query term.
- Finance Answer Financial information for a company mentioned in the query.
- 5. *Flight Status Answer* The status of the flight number indicated in the query.
- 6. Golf Answer Information related to professional golf.
- Horoscope Answer A list of links to horoscope readings for all Zodiac signs.
- 8. News Answer Top news headlines related to the query.
- 9. Newspaper Answer A list of newspapers in a location.
- Phonebook Answer Contact information for local people and businesses.
- 11. Reference Answer Inline factual information.
- 12. *Time Zone Answer* The local time in a specificed time zone.
- 13. *Translate Answer* Direct translation for query terms, or a link to the Bing Translator.
- 14. Twitter Answer Twitter updates from a verified celebrity or company Twitter account related to the query.
- 15. **Weather Answer** A multi-day weather forecast related to the user's location or a location mentioned in the guery.

Screenshots of the 15 different answer types can be found in Figures 1 and 2, and example queries can be found in Table 2.

Note that there are other Answer types that are similar to the above 15 that will trigger for different but related queries or circumstances. For example, the Horoscope Answer displays a list of horoscope readings following the query *horoscope*, but a different answer triggers for the query *virgo horoscope*, displaying a reading specific to the Virgo Zodiac sign.

In the next section, we use the log data to explore when each of these Answer types are triggered and how people interact with them to better understand how and when people use answers.

# 4. ANALYSIS

After a brief overview of when each Answer type is triggered, we look at how people engage with Answers and with the associated Web search results. We then discuss how Answer use over time can tell us more than interaction behavior alone, diving deeply into the consistency of the queries people use to trigger them and their use within a session versus across multiple sessions.

# 4.1 Answer Occurrence

We start by looking at how often each Answer type is triggered, and for which queries. Given the great variety of queries that get issued to a Web search engine, most types trigger only rarely. In our data, the most frequently triggered Answer type was the Phonebook Answer, and the least frequently triggered was the Time Zone Answer. The disparity in triggering rates is great; the Phonebook Answer appeared almost 500 times as often as the Time Zone answer. Just a few Answer types accounted for a large portion of the Answer volume. The two most popular answers we studied (Phonebook and News) were responsible for 89% of the Answer query volume in our sample.

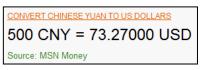
Examples of the queries that trigger each Answer type can be found in Table 2. Some Answer types trigger for many queries, and others for only very few. The Horoscope Answer, for example, is only triggered by queries closely related to the term "horoscope", while the News Answer triggers for a wide variety of queries including (during the week of our analysis) "miss usa", "justin bieber sick", and "ghost train hunter killed".

Identifying the appropriate time to trigger an answer can be hard. Some queries have clear interpretations, while others are less easy to interpret. The Flight Status Answer for "alaska 600", the Currency Answer for "500 cny", and the Dictionary Answer for "define retrench", all shown in Figure 2, are examples of Answerquery pairs for which the answer is most likely relevant to the searcher's need and able to fully satisfy it. The challenge for these Answers is often to identify all of the cases where triggering is appropriate. For example, while the queries "weather", "weather boston", and "tomorrow's weather" all trigger the Weather Answer, the query "what's the weather?" does not.

Other times, Answers trigger for queries with less obvious intents. When the Golf Answer triggers for "pga", the News Answer triggers for "miss usa", or the Finance Answer triggers for "jedi mind inc", it is less likely that the answer will fully satisfy the user's information need, or even address the user's specific need at all. A person searching for "miss usa", for example, could want to find an application to be in the next pageant and not be interested in news items. Of course, even a seemingly straightforward query like "weather" can be ambiguous. It could express a desire to learn about what causes weather patterns. Moreover, if the user wants to see a 10-day forecast, the short-term Weather Answer forecast relevant but not sufficient.



# Phonebook Answer ("dog grooming westlake ohio")



Currency Answer ("500 cny")

Christmas Day | 2010

Saturday, December 25, 2010

Data provided by Wolfram|Alpha

Reference Answer ("what day is christmas?")

Confirmed: Miss USA Rima Fakih first Arab-American It is indeed true that Rima Fakih is the first open Arab-American to win Miss USA. False claims on... Detroit Free Press 17 minutes ago What Is So Controversial? First Arab-American Crowned ... Huffington Post (blog) 1 hour ago Miss USA Rima Fakih: My victory means anyone can make ... Detroit Free Press 36 minutes ago

Share: If Facebook I Twitter I Email I Copy

See today's top stories · See recent tweets · Create news alert

# News Answer ("miss usa")

# Newspapers

News Pine Bluff Commercial Jonesboro Sun Courier Texarkana Gazette Benton Courier Paragould Daily Press Nashville News Harrison Daily Times Helena Daily World

Newspaper Answer ("arkansas newspaper")

#### Attractions in Bozeman

Museum of the Rockies The Emerson Center for the ... Norris Hot Springs Gallatin County Pioneer Mus.. American Computer Museum Children's Museum of Bozeman Attractions data by Frommer's®

#### Attractions Answer ("bozeman montana attractions")



Flight Status Answer ("alaska 600")

#### Definitions of retrench (v) re-trench [ ri trénch ] 🕟 economize: to reduce something such as costs 2. cut something out: to cut out, cut back, or omit something 3. reorganize: to stop doing something in order to reorganize or rethink something Synonyms: cut back, economize, save, save money, tighten your belt, make savings, make economies, make cuts, draw in your horns See full definition · Encarta World English Dictionary

#### Dictionary Answer ("define retrench")



Finance Answer ("jedi mind inc")

Translate "capabilities" from English using Bing Translator

Spanish: capacidades

NEWS ABOUT MISS USA

#### Translate Answer ("translate capabilities into spanish")

CVS/pharmacy on Twitter @cvs\_extra Hi @adorableyaya if you register for a new card online or in-store & call 1-800-SHOP-CVS, we can link your new ExtraCare card to the old one · 12 hours ago Last chance to pick up a FREE hand sanitizer from CVS. Simply visit this link & answer our flu trivia! http://trick.ly/4vu · 13 hours ago ee more tweets · Source: twitter.com

#### Twitter Answer ("cvs")

Current time in Beijing, China

It is currently 3:51:38 AM on 9/22/2010 (China Standard Time)

## Time Zone Answer ("time beijing")



#### Golf Answer ("pga")

```
Horoscope
Aries · Have you been having...
                                             Libra · Some fascinating news..
Taurus · Today, a flash of inspiration...
                                             Scorpio · Friends who are interested...
Gemini · Are you presently negotiating...
                                             Sagittarius · A rush of physical energy...
Cancer · Professional difficulties...
                                             Capricorn · Invaluable help with...
Leo · Idealistic romantic notions.
                                             Aquarius · Are you looking for a..
Virgo · Your home could be a...
                                             Pisces · The opportunity to fly...
Data provided by MSN Horoscopes, in partnership with AstroCenter
```

Horoscope Answer ("horoscope")

Figure 2. Examples of 14 of the answer types we studied.

Table 1. User engagement with Answers and the corresponding search results, broken down by how often the engagement was with only the Answer, only the search results, or both. All values are normalized relative to the average engagement of our 15 answer types. The highest and lowest two values for each column have a gray background.

Answer	Only Answer	Only results	With both
Horoscope	2.24	0.78	2.60
Golf	1.90	0.78	0.35
Translate	1.73	1.23	1.42
Flight Status	1.67	0.80	0.68
News	1.36	0.79	1.30
Phonebook	1.34	1.07	1.38
Weather	1.22	0.97	0.86
Attractions	1.09	0.98	2.85
Currency	0.76	0.66	0.37
Newspaper	0.73	1.64	0.48
Dictionary	0.31	0.30	0.54
Finance	0.29	0.73	0.24
Twitter	0.26	1.67	1.60
Reference	0.09	1.30	0.32
Time Zone	0.00	1.32	0.00

#### 4.2 Interaction Behavior

To better understand whether Answers are useful when triggered, we begin by looking at how people interact with them. While interaction data can be valuable for this purpose, it must be interpreted carefully. This is because different Answers provide different amounts of information directly in the search result page and support different levels of engagement. For example, as can be seen in Figure 2, the horoscope readings provided by the Horoscope Answer are not useful without clicking through on the desired Zodiac sign, where as the Phonebook Answer displays phones numbers and answers directly on the search result page. However, even among Answers that provide significant content on the result page, some provide more opportunity for interaction than others. The Phonebook Answer in Figure 2 displays a map with the locations of five local businesses and lists contact information for each of the businesses. There are many links within this Answer: the map, the business URLs, and links to directions to name a few. In contrast, the Time Zone Answer (also shown in Figure 2) offers no opportunity for interaction.

In this section we look more deeply at how people engage with Answers. We begin by looking at people's level of engagement with each Answer types when it is triggered. We then explore how engagement with the algorithmically generated search results interacts with Answer engagement to better understand what this can tell us about the value of the Answer.

## 4.2.1 Engagement with the Answer

To measure a user's overall engagement with an Answer type, we look at how often the user clicks on some component of the Answer given the Answer has triggered. Table 1 shows the relative percentage of clicks each Answer type received, as compared with the level of engagement we see averaged across all Answer types. The Attractions Answer displayed the most

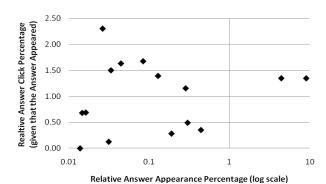


Figure 3. How often each of our 15 Answer types occurred, as

compared to how often each Answer was clicked.

average level of engagment, and was interacted with 1.09 times as often as the average Answer type.

As can be seen in Figure 3, there is no correlation between how often an Answer type appeared and how often users engaged with that type. Answers that appeared often were not necessarily clicked a high percentage of the time they were presented.

However, engagement did vary substantially by type. Some Answers were engaged with a lot. For example, the Horoscope Answer was clicked 2.24 times as often as the average Answer. The Golf, Translate, and Flight Status Answers were all interacted with more than 50% as often as the average Answer. These answers all provide ample opportunity for the user to interact with them, and some of them, such as the Horoscope and Translate Answers, require user interaction to before presenting content.

Other Answers types are engaged with very rarely. Lack of interaction with a search result page is typically taken to be a negative sign, but for some Answer types, interaction is not even possible. The Time Zone Answer is only text and contains no links at all for the user to click. Other Answers provide some opportunity, but still are interacted with rarely. The Dictionary, Finance, Twitter, and Reference Answers are all interacted with less than half as much as the average Answer. All potentially provide a full response to the searcher's information need directly within the text of the Answer.

Most Answers with low engagement also display relatively few links as compared with other Answers. An exception is the Finance Answer, which provides several links to additional financial information and related stock quotes. The lack of interaction may be because it also provides a lot of direct content. In contrast, the Translate Answer has high engagement despite only having one link. Although translated content is sometimes presented in the text of the Answer (see Figure 2 for an example), that content is visually overwhelmed by the link to the translator.

# 4.2.2 Cannibalization of Algorithmic Clicks

To further understand what Answer engagement can tell us about the Answer type, we look at how people's engagement with an Answer related to their engagement with the algorithmically provided search result links. Given a user interacted with one of the two elements following a query that triggered an Answer, we look at the percentage of time just the Answer was clicked, the percentage of time just an algorithmic search result was clicked, and the percentage of time both were clicked (Table 1). Table 2

Table 2. Example queries that triggered each Answer type, given a click only on the Answer or only on the results.

Answer	Answer Click Only	Results Click Only
Attractions	baseball hall of fame; kansas attractions; chinatown san francisco	key west attractions; places to go in georgia;
Currency	1 usd in pkr; 37 euros; convert 100000 indonesia rupiah to sgd	euro exchange rate;turkish lira;
Dictionary	synonym for dispute; define whole numbers; the meaning of compassion	what is a green card;christian name meanings; what is death
Finance	msft; goog; aapl; bac quote; sara lee stock	amok stock; dsny; christian quotes;
Flight Status	aa 154; airtran airways flight schedule	qantas 93;flight status
Golf	golf tiger woods; us open schedule; pga	golf scores;pga
Horoscope	horoscope	horoscope
News	2010 emmy awards; movies in theaters;	big brother 12; mariah carey pregnant?
Newspaper	tennessee newspapers; sri lanka newspapers; louisanna newspaper	fayetteville, ar. newspapers;vermont newspaper;
Phonebook	mini-golf in olney; keg steakhouse; chevrolet dealers;	bank of america; lucky draw tattoo in phoenix; language classes seattle
Reference	hawaii capital; russell crowe height; homer simpson quotes	superman returns sequel; evel knievel death; iron man 2 release date
Time Zone	[No clicks possible]	what time is it in italy;germany time;
Translate	Translator; free translation; translate capabilities to spanish	english to chinese pronunciation; english to italian phrases
Twitter	snooki; youtube; spirit airlines; obama twitter	american airlines; youtube;facebook;cvs;
Weather	weather 92808; weather in vegas; weather;	weather; tucson az weather;

shows several examples of queries that triggered each Answer, broken down by whether the user clicked only on the Answer following the query or clicked only on a search result following the query.

We see many examples where the same query leads to either a click on just the returned Answer or on just the search results . Examples of such queries include "weather", "germany time", "horoscope", "pga" and "flight status". Users can have many intents for the same query, and an Answer may not always address every user's intent. For highly engaging and interactive Answers, engagement with the Answer or the result can be indicative of what the user is seeking.

In these cases, engagement with the search results instead of an Answer can indicates imperfect triggering. For example, the Finance answer is probably inappropriate for the query "christian quotes", as is the Dictionary answer for the query "what is death". And most people looking for the television show "big brother 12" probably do not want the News Answer. Search result content may also be preferred to Answer content when it is presented in a

more appealing manner. The search result snippets for specific newspapers, for example, contain much more information than the corresponding links shown in the Newspaper Answer.

Several Answers that have very low Answer engagement also have very low engagement with the search results. For example, the Dictionary Answer is interacted with only 0.31 times as often as the average Answer type, but people are only likely to click on a search result 0.30 times as well. Similar behavior can be observed for the Currency Answer. In these cases, the presence of the Answer appears to be *cannibalizing* clicks from the search results. The absence of interaction with traditional search results can be seen as an indication that the answer is meeting the user's need, even in the absence of direct interaction. Other Answers, like the Twitter answer, have low Answer engagement but high search result engagement. In these cases the Twitter content is probably supplemental or not relevant to the user's direct task.

The Answer types that are most likely to receive both Answer and search result clicks are the Horoscope, Attractions and Dictionary Answers. This might indicate these Answers are sometimes relevant to the query that triggers them, but not sufficient to fully satisfy the searcher's need.

# 4.3 Repeat Usage of Answer Types

Although many Answer types receive very little direct user interaction during any given query, we found that repeated use by the same user of the exact same Answer (e.g., the Weather Answer for weather in Boston, or the Finance Answer for a specific company's stock price) or the same Answer type (e.g., a lookup of a phone number or a flight's status) could suggest that the user was finding value in the specific Answer or Answer type. In this section, we explore what repeat usage can tell us about Answers. In the subsequent section, we look more closely at whether people re-used particular Answer types to return to a class of information or specific content by looking at whether they usually trigger an answer with the same query or different queries.

Earlier we discussed how different Answers trigger with different probabilities. The Phonebook Answer, for example, is very popular and appears hundreds of times more than less popular Answer types like the Time Zone or Reference Answer. We now look at how often an individual triggers a query over time, rather than how often the query triggers as a whole. For example, a frequent air traveler may search for Flight Status for "ua 600" many times in one session looking for status updates, and "alaska 240" later in the week. We show that some Answer types were used occasionally by all people, while others were used repeatedly by the same user.

If Answer behavior were independently and identically distributed across queries, the number of times we would expect to see an individual trigger the same Answer would follow a multinomial distribution. Not surprisingly, however, none of the Answer types we studied appeared to match a multinomial distribution. All of our Answer types were clustered by user in a way that would be almost impossible if Answer triggering were i.i.d.

Although the Answer types co-occur much more than expected, we would like to know which co-occur more than others. This is challenging because popular answers will inherently cluster to some degree. For example, given the Phonebook and News answers triggers fairly often, it is not surprising when we observe an individual issuing queries that return those Answer types two

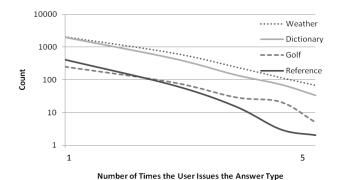


Figure 4. How often four different Answer Types are issued multiple times by the same person, shown on a log-log scale.

or three times. However, the Time Zone answer triggers rarely, so it is surprising when the answer is observed being triggered by the same person two or three times. To understand what information is contained in a particular answer types being used by the same individual multiple times, we must account for the triggering frequency of the answer.

Figure 4 show the distribution of Answer co-occurrence for four of our Answer types. The curves represent the number of users who issued exactly 26 queries who triggered each Answer type exactly *x* times. The Weather and Dictionary Answers are higher than than the Golf and Reference Answers because they are more popular answers, and thus are more likely to be triggered in the course of 26 queries. However, it is also evident that the Weather Answer has a heavier tail than the Dictionary Answer, meaning the same user is more likely to issue the Weather Answer multiple times than the same user is to issue the Dictionary Answer. Similarly, the Golf Answer has a heavier tail than the Reference Answer, meaning the same user is likely to issue multiple Golf Answers compared to the Reference Answer.

The curves in Figure 4 are shown on a log-log scale, and appear fairly straight, suggesting that a power-law distribution would be a much better fit for the data than a multinomial distribution. Power-law distributions can be represented as:

$$f(x) = ax^k$$

where a and k are constants. The value of k represents the slope of the specific distribution. What is nice about power-law distributions is that they exhibit scale-invariance, meaning that rescaling the function's argument preserves the shape of the function. Queries that trigger answers very often can have the same slope and be either very popular or unpopular. If we use k to represent the "heaviness" of the tail, we can compare tail weight across answers of different popularity.

For this reason, we fitted a power-law distribution to each Answer type. Because uncommon answers were unlikely to co-occur many times together despite our large number of observations, we used only the first five points in each curve to do the fit.

The value of k, or the slope or heaviness of the tail for each Answer Type, is shown in Table 3. The higher the number, the less steep the slope and the heavier the tail. We can see, for example, that, as expected given Figure 4, the Weather Answer (k=-2.15) has a heavier tail than the Dictionary Answer (k=-2.52), and the Golf Answer (k=-2.25) has a heavier tail than the Reference Answer (k=-3.45).

Table 3. The tail strength of each Answer type. Answers with a high tail strength are repeated more by the same user than answers with a low tail strength are.

Answer	Strength (k)	Answer	Strength (k)
Phonebook	-1.12	Dictionary	-2.52
Flight Status	-1.70	Newspaper	-2.54
News	-1.81	Finance	-2.58
Weather	-2.15	Currency	-2.89
Golf	-2.25	Attractions	-2.93
Twitter	-2.28	Time Zone	-3.04
Translate	-2.31	Reference	-3.45
Horoscope	-2.46		

In general, the Phonebook Answer, the Flight Status Answer, and the News Answer are very likely to cluster by user. News and Phonebook are seen by many of the users, and also have a strong set of users who use them heavily. However, the Flight Status and Weather Answers are seen by relatively few users, but within the set of users are large contingent that use them often. Assuming the users are intentionally triggering these Answers, their behavior is a signal that the users who trigger them find value in them.

On the other hand, the Reference Answer, the Time Zone Answer, and the Attraction Answer are relatively less likely to cluster by user. It is possible that fewer users, once discovering the Answer, have strong use cases that would merit repeated use.

# 4.4 Query Similarity in Answer Triggering

When an Answer type is triggered more than once, it can be useful to know the relationship between the queries that triggered it. In this section we look at whether the same Answers are triggered by repeat queries, related queries, or entirely different queries.

To do this, for each Answer type we identified all users who triggered the Answer type exactly four times (5% of all users). We took the four queries they issued that triggered the Answer, and calculated three values to express the similarity of the set. We disregarded the order in which the queries were issued, and generated a list of the six possible query pairs from the four queries. Each pair can be either:

- Repeat The two queries in the query pair are identical.
- Overlapping The two queries overlap by at least one term, but are not identical.
- Different The terms in the two queries are completely different.

For example, in the following set of queries that trigger the Weather Answer {"weather", "weather", "weather boston", "wether"}, there is one repeat pair, two overlapping pairs, and three pairs that are completely different. We sum across all users to determine how the query pairs of each Answer Type relate to each other. The results can be seen in Figure 5.

Queries can, of course, sometimes appear different when they are related or intended to be the same. For example, "horoscope" gets misspelled often, but still triggers the Horoscope Answer. For the phonebook Answer, the pair "big timber campground" and "seeley lake cabins" are likely related. For the News Answer, "body left in hearse 9 days" and "las vegas hoarder found dead"

are related in that they are both examples of morbid news items. But we find these metrics to be a valuable approximation.

# 4.4.1 Answers Triggered with Repeat Queries

The Answer types with the highest percentage of identical query terms are: Twitter, Newspaper, Horoscope, Finance and Weather. When Twitter and Newspaper queries were repeated, the intent appeared to be largely navigational. For example, the Newspaper Answer triggers repeatedly for "tulsa newspaper," and the Twitter Answer triggers repeatedly for "american airlines", "pbs kids" and "youtube." Navigational queries have been shown to be repeated commonly [18], and this use is supported by what we observed in the interaction data for these queries. In these cases, the Answer information is probably supplemental at best.

It makes sense that users are fairly consistent in the way they trigger the Weather answer; users are probably most interested in their local weather, and issue the same query that they know will trigger the Answer. Finance is similar; users are interested in a limited set of stocks, or even one stock in particular that they want to check in this manner. Horoscope has limited triggers, so we are not surprised that users use the same query to trigger it.

The Answer types with the lowest percentage of identical queries are the Dictionary, News, and Phonebook Answers. People most likely do not want to find the same word definition, news item, or local business multiple times. When queries with these Answers are repeated, users are sometimes looking for updated information. For example, Phonebook-triggering query "jobs in 08210" is issued multiple times, as is the News-triggering query "lottery ticket". The Dictionary Answer does not typically update. It is sometimes used repeatedly for seemingly normal definitions such as "definition of nuance." Other repeated Dictionary queries do not appear to be intended to trigger the Answer. Examples include "what is time", "the apocrypha definition", or "what is the self".

The Reference Answer gives fairly definitive answers to queries such as "israeli currency" "stand by me director" and "aa milne birthday" and yet they are queried multiple times. A surprisingly high 43% of users' Reference query pairs are identical. Some of this is probably due to repeat interest (consider the query "hannah montana songs").

#### 4.4.2 Answers Triggered by Overlapping Queries

The Answers that have a large number of query pairs that overlap are the Dictionary, Reference, Weather, Attractions and Phonebook Answers. The Dictionary, Weather and to some degree, Attractions Answers are usually triggered by a smallest of words that are shared between many of the queries, both within a user and across users. Almost all Dictionary Answer queries contain the word "define" or "meaning." Many Weather Answer queries contain the word "weather." Finance Answers are likely to contain "stock", and Phonebook Answers sometimes contain a city, for example "spca Cincinnati" and "channel 12 cincinnati". Such queries are unrelated in any way other than by the word that triggers the Answer.

However, the Reference Answer is more interesting. Users seem to issue several queries of the same kind of response (e.g., "john wayne death" and "gary cooper death", or "number the stars author" and "wrinkle in time author", or "barack obama's birthday" and "bill clinton's birthday"). This suggests that the users are consciously triggering the Answer. The Reference

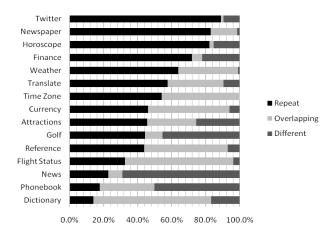


Figure 5. Percentage of users' query pairs that are repeat, overlapping, and different.

Answer can be hard to discover, and it may be that when a user stumbles upon a particular way to trigger it, they later seek to use it again.

The Phonebook and Attractions Answers are also often triggered with related queries, such as "oak alley plantation" and "nottoway plantation" (Attractions) and "medford oregon hotels" and "hotels in westley ca" (Phonebook). These queries look like they are being used within a session to accomplish a task. To a lesser extent, related queries that seem to be part of a larger task also exist for the News Answer ("brandy sued" and "jersey shore sued", or "miss mexico 2010" and "mexico drug war") and the Currency Answer ("50 peso" and "20 peso").

# 4.4.3 Answers Triggered with Different Queires

Overwhelmingly, the Answers with the highest percentage of different query pairs are Phonebook and News. This makes sense, a large number of needs that trigger these Answers are fairly unique. The Golf answer has a large fraction of query pairs with no shared terms, usually the name of tournaments.

# 4.5 Session Versus Cross-Session Answer Use

In the previous two sections, we have looked at how individuals re-use Answers. In this section, we look more closely at how Answers are re-used within a single session as compared to across all of the queries an individual issues.

The first column of Table 4 shows the average number of times each Answer type was triggered in a session of any length, given that the Answer was triggered at least once. For example, the Dictionary Answer was often used many times in a signle session, while the Twitter Answer was typically used just once in a session. The second column of Table 4 how often users repeated queries to trigger the Answer, as presented in Figure 5. We compare this to the third column, which reports what percentage of query pairs were repeated within all sessions of length four. We see, for example, that the queries that triggered the News Answer were relatively similar within a single session, and relatively dissimilar across all of a user's sessions.

The Dictionary and Flight Status Answers are both triggered multiple times per session. We observe that people often look for many definitions at the same time. The common repeat use of the

Table 4. The average number of times the Answer is observed by an individual (given that it is seen once in the session) compared to the percentage of query pairs that are repeated within a user or session.

Angrean	Average	Repeat Query Pairs	
Answer	Triggers	Within Users	Within Sessions
Dictionary	2.64	14%	13%
Flight Status	1.84	33%	26%
Phonebook	1.48	18%	24%
Golf	1.47	44%	32%
News	1.30	23%	40%
Attractions	1.29	45%	39%
Newspaper	1.29	83%	78%
Translate	1.28	58%	47%
Weather	1.26	64%	44%
Currency	1.25	46%	30%
Finance	1.24	72%	42%
Reference	1.22	44%	45%
Horoscope	1.21	82%	84%
Time Zone	1.20	54%	56%
Twitter	1.17	89%	89%

Flight Status Answer within a session may represent individuals researching flights or monitoring an upcoming flight.

The Answers that on average trigger the least number of times per session are Reference, Horoscope, Time Zone, and Twitter. It is unsurprising that Horoscopes are queried for, on average, just once per session (and probably once per day). Since many of the queries that trigger the Twitter Answer are navigational, it is also not surprising that the Twitter Answer appears once per session, most of the time.

When the percentage of repeat query pairs differs between within a user and within a session, it provides a strong indication that the Answer is being used differently in sessions. The Finance Answer has a very pronounced difference; query pairs are more likely to be similar within a user than within a session. This is consistent with a behavior of having a constant set of stocks that one would check consistently over time, but each session in which you check, you check a greater variety of of stocks. A similar story applies to the Currency and Weather.

The opposite is true of the News and Phonebook Answers. Here the query pairs are more likely to be identical within the same session. This suggests users are searching for more information on the same topic at any particular time (e.g., a breaking story or a particular local business type), but a greater variety over time.

# 5. DISCUSSION

We have looked at which Answers are triggered the most, interacted with the most, and used over and over again by the same person the most. We have seen that the relevance of an Answer to a query must be judged according to the nature of the Answer type. Some Answer are engaging, providing links to valuable information or even requiring the user to click to retrieve the desired information. For these Answers, interaction data can useful. Many of these Answer types provide a list of curated or structured examples. For example, the Attractions Answer shows

a set of attractions in an area, and the News Answer shows a set of relevant news articles. These often complement the algorithmic results, and click data with these results can be understood in a similar way to how click data is understood for search results.

Other Answers types, like the Time Zone and Currency Answers, are intended to provide a clear inline answers to unambiguous queries. In these case, user interaction is not expected. Instead, we have seen that is may be possible to use clicks on the algorithmic search results (rather than the Answer) as a negative sign of satisfaction. We note is that it can be particularly difficult to assess the potential satisfaction users derive from Answers that provide diversity in results, especially for answers with low interaction. For example, if a person wants to learn about a celebrity, they may not engage with the Twitter Answer returned and may choose to click on a search result, but still receive value from seeing Tweets by that celebrity embedded in their search result page. We believe that repeat triggering of the Answer by the same user as a positive sign of satisfaction can be particularly useful in such cases. Our findings regarding repeat engagement could be useful for understanding any search system where direct interaction with the search results is difficult to capture (e.g., sentence retrieval engines or Twitter search engines).

Answers could also be designed to encourage greater interaction. This would allow engagement immediately following a query to be useful, and be particularly valuable for determining which queries appropriately triggered the answer and which did not. The Translate Answer, for example, gets significant click through in part because of the prominence of the link to the translator in the Answer. Interaction does not need to come in the form of links. For example, the map in the Phonebook Answer could be interactive, allowing the user to pan and zoom, and these interactions can be captured by the the search provider.

Conversely, Answers that receive significant clickthrough may, via the links that are clicked, be able to suggest content that could be displayed directly on the search result page. For example, the Weather Answer is clicked a lot compared with other Answers that similarly provide content directly on the result page. The content found following these clicks could be pulled up into the Answer, so that if everyone clicks on the hourly forecast link, the Answer could be modified to provide hourly weather information. Potential modifications to the content displayed by an Answer could be tested by including it via links and then measuring the relative engagement.

Similarly, the search results that are clicked in conjunction with Answers can provide clues as to what additional information might be useful to include in an Answer. Although the Movie Showtimes Answer is not discussed in this paper, we have observed that people who engage with it are very likely to click on Fandango.com as well. This suggests that the Answer could provide additional value to users if it were augmented to support movie ticket purchases.

We observed that some Answer types (and some specific Answerquery pairs) were used over and over again, either by the same user or in the same session. We believe that there is an opportunity here to personalize the user's experience with the answer. For Answers with high engagement, Answer click data could be used as a guide as to the content that might best be included in the Answer. A user who always engages with the list of attractions provided by the Attractions Answer might be

provided with a longer list of attractions, or a user that always clicks on the Virgo Zodiac sign of the Horoscope Answer might later be shown the Virgo reading directly in the context of the search result page. Answers that people sometimes monitor over time for the same query, like the Twitter, Weather, and Finance Answer could also provide information about what has changed since the last time the user issued the query.

For users that trigger or engage with a particular type of Answer frequently, it may make sense to raise the trigger frequency of that Answer for that user. For example, somebody who regularly looks up stock quotes may want the query "bank of america" to trigger the Finance Answer, even though it does not for most people. Additionally, some Answers are often used in tandem to complete a task (the Phonebook and Weather Answers are an example). There may be ways to think about how Answers are used to complete tasks and make them work together.

A big challenge for Answers is discoverability. Many of the Answers we studied were seen by only a small percentage of our users during the one-week study period. While some of these are probably of interest to small subsets of the population (e.g., fans of professional golf), others are more broadly applicable but hard to discover. Did you know that if you entered a package tracking number into a search engine, you would be told directly where your package is? Or that if you entered your flight number you would learn whether your flight has been delayed? Or that the query "william shatner height" will inform you that he is 5' 9" tall? Answers work well to address the needs that people currently express, but do not work well for needs that people do not yet know to ask about. Discoverability could be improved by suggesting hard-to-discover Answer types when a user issues a related-but-common query (e.g., a user who issues a travel-related query could be informed of the existence of the Flight Status Answer), or by connecting Answer information to existing user content (e.g., emails often contain flight information and package tracking numbers).

# 6. CONCLUSION

In this paper, we have used large scale query log analysis to explore the challenges a search engine faces when trying to meet an information need within the context of the search result page. We looked at how people's interaction behavior with search result answers differs from their interactions with typical search results, and found that inline answers can cannibalize clicks from the algorithmic results. We saw that in the absence of interaction behavior, an individual's repeat search behavior could be useful in understanding the information's value. We also looked at some of the ways user behavior could be used to provide insight into when inline answers might better trigger and what types of additional information might be included in the results. It is our hope that this work will be useful as Web search engines move towards the long-standing goal of directly addressing searchers' needs.

# 7. ACKNOWLEDGMENTS

We are greateful to Dan Liebling, Gheorghe Muresan, Reid Andersen, Alec Berntson, James McCaffrey, and Shane Williams for their valuable feedback, technical assistance, and insight.

#### 8. REFERENCES

- [1] Agichtein, E., S. Lawrence, and L. Gravano. Learning to find answers to questions on the Web. TOIT 4 (2), 2004, 129-162.
- [2] Bailey, P., N. Craswell, R. W. White, L. Chen, A. Satyanarayana, S. M. M. Tahaghoghi. Evaluating search systems using result page context. IIiX 2010, 105-114.
- [3] Cutrell, E. and Z. Guan. What are you looking for?: An eyetracking study of information usage in Web search. CHI 2007, 407-416.
- [4] Dupret, G. and C. Liao. A model to estimate intrinsic document relevance from clickthrough logs of a Web search engine. WSDM 2010, 181-190.
- [5] Feild, H. A., J. Allan, and R. Jones. Predicting searcher frustration. SIGIR 2010, 34-41.
- [6] Fox, S., K. Karnawat, M. Mydland, S. Dumais, and T. White. Evaluating implicit measures to improve Web search. *TOIS*, 23(2), 2005, 147-168.
- [7] Hassan, A., R. Jones, and K. L. Klinkner. Beyond DCG: User behavior as a predictor of a successful search. WSDM 2010, 221-230.
- [8] Joachims, T., L. Granka, B. Pan, H. Hembrooke, F. Radlinski, and G. Gay. Evaluating the accuracy of implicit feedback from clicks and query reformulations in Web search. *TOIS* 25(2), 2007.
- [9] Kelly, D. and J. Teevan. Implicit feedback for inferring user preference: A bibliography. SIGIR Forum 37 (2), 2003, 18-28.
- [10] Li, J., S. B. Huffman, and A. Tokuda. Good abandonment in mobile and PC internet search. SIGIR 2009, 43-50.
- [11] Lin, J. An exploration of the principles underlying redundancy-based factoid question answering. *TOIS* 25 (2), 2007
- [12] Radlinski, F., M. Kurup, and T. Joachims. How does clickthrough data reflect retrieval quality? CIKM 2008, 43-52
- [13] Sarma, A., S. Gollapudi, and S. Ieong. Bypass rates: Reducing query abandonment using negative inferences. KDD 2008, 177-185.
- [14] Stamou, S. and E. N. Efthimiadis. Queries without clicks: Successful or failed searches? Workshop on the Future of IR Evaluation, SIGIR 2009.
- [15] Stamou, S. and E. N. Efthimiadis. Interpreting user inactivity on serch results. ECIR 2010, 100-113.
- [16] Teevan, J., E. Adar, R. Jones, and M. Potts. Information reretrieval: Repeat queries in Yahoo's logs. SIGIR 2007, 151-158.
- [17] Tombros, A. and M. Sanderson. Advantages of query biases summaries in information retrieval. SIGIR 1998, 2-10.
- [18] Tyler, S. K. and J. Teevan. Large scale query log analysis of re-finding. WSDM 2010, 191-200.
- [19] Wang, K., T. Walker, and Z. Zheng. PSkip: Estimating relevance ranking quality from Web search clickthrough data. KDD 2009, 1355-1364.
- [20] White, R. W. and S. T. Dumais. Characterizing and predicting search engine switching behavior. CIKM 2009.