CS 4705 N-Grams and Corpus Linguistics

Homework

- Regular expressions for asking questions about the stock market from stock reports
- Due midnight, Sept. 29th
- Use Perl or Java reg-ex package
 - HW focus is on writing the "grammar" or FSA for dates and times
- The files are the kind of input you can expect. You are given files for "training" your program. When we grade, we will run your program on similar "test" files.

Questions?

- "But it must be recognized that the notion of "probability of a sentence" is an entirely useless one, under any known interpretation of this term." Noam Chomsky (1969)
- "Anytime a linguist leaves the group the recognition rate goes up."
 Fred Jelinek (1988)

THE 2008 CAMPAIGN: The Message and Corporate Marketing

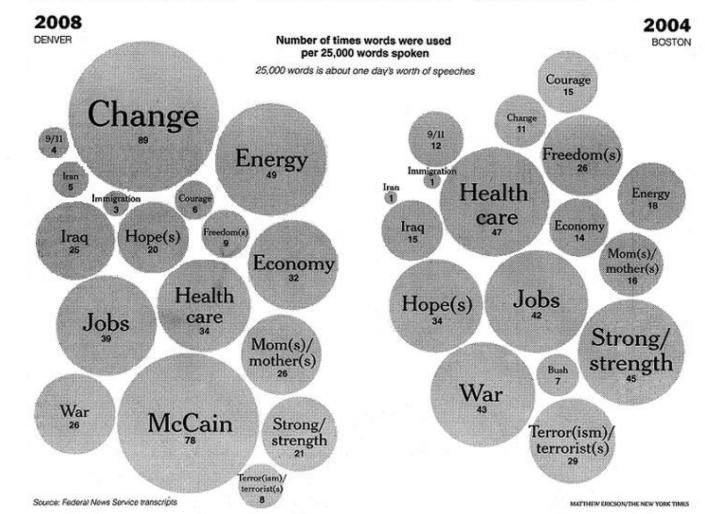
The Words They Used

The words that the speakers have used during the Democratic convention suggest how the party's themes have changed since the last presidential campaign.

Speakers have hammered home Barack Obama's "change" theme, using the word about eight times as often as they

did in 2004.

Also, unlike 2004, when the Kerry campaign sought to avoid direct attacks on the president at the convention, the speakers have regularly have been mentioning John McCain by name. Speakers in 2004 practiced "the art of the implicit slam," a veteran Democratic speechwriter said then, indirectly bashing Mr. Bush while barely using his name. Also on the upswing: more mentions of the economy, energy, Iran and Iraq. Words less frequently used: freedom, Sept. 11 and terrorism.



Next Word Prediction

- From a NY Times story...
 - Stocks ...
 - Stocks plunged this
 - Stocks plunged this morning, despite a cut in interest rates
 - Stocks plunged this morning, despite a cut in interest rates by the Federal Reserve, as Wall ...
 - Stocks plunged this morning, despite a cut in interest rates by the Federal Reserve, as Wall Street began

Stocks plunged this morning, despite a cut in interest rates by the Federal Reserve, as Wall Street began trading for the first time since last

 Stocks plunged this morning, despite a cut in interest rates by the Federal Reserve, as Wall Street began trading for the first time since last Tuesday's terrorist attacks.

Human Word Prediction

- Clearly, at least some of us have the ability to predict future words in an utterance.
- How?
 - Domain knowledge
 - Syntactic knowledge
 - Lexical knowledge

More Examples

- The stock exchange posted a gain
- The stock exchange took a loss
- Stock prices surged at the start of the day
- Stock prices got off to a strong start
- I set the table (American)
- I lay the table (British)

Claim

- A useful part of the knowledge needed to allow Word Prediction can be captured using simple statistical techniques
- In particular, we'll rely on the notion of the probability of a sequence (of letters, words,...)

Applications

- Why do we want to predict a word, given some preceding words?
 - Rank the likelihood of sequences containing various alternative hypotheses, e.g. for ASR
 - Theatre owners say popcorn/unicorn sales have doubled...
 - Assess the likelihood/goodness of a sentence, e.g. for text generation or machine translation
 El doctor recommendó una exploración del gato. The doctor recommended a cat scan. The doctor recommended a scan of the cat.

N-Gram Models of Language

- Use the previous N-1 words in a sequence to predict the next word
- Language Model (LM)
 - unigrams, bigrams, trigrams,...
- How do we train these models?
 - Very large corpora

Corpora

- Corpora are online collections of text and speech
 - Brown Corpus
 - Wall Street Journal
 - AP newswire
 - Hansards
 - DARPA/NIST text/speech corpora (Call Home, ATIS, switchboard, Broadcast News, TDT, Communicator)
 - TRAINS, Radio News

Counting Words in Corpora

- What is a word?
 - e.g., are cat and cats the same word?
 - September and Sept?
 - zero and oh?
 - Is _ a word? * ? '(' ?
 - How many words are there in don't? Gonna?
 - In Japanese and Chinese text -- how do we identify a word?

Terminology

- Sentence: unit of written language
- Utterance: unit of spoken language
- Word Form: the inflected form as it actually appears in the corpus
- Lemma: an abstract form, shared by word forms having the same stem, part of speech, and word sense – stands for the class of words with stem
- Types: number of distinct words in a corpus (vocabulary size)
- Tokens: total number of words

Simple N-Grams

- Assume a language has T word types in its lexicon, how likely is word x to follow word y?
 - Simplest model of word probability: 1/T
 - Alternative 1: estimate likelihood of x occurring in new text based on its general frequency of occurrence estimated from a corpus (unigram probability) *popcorn* is more likely to occur than *unicorn*
 - Alternative 2: condition the likelihood of x occurring in the context of previous words (bigrams, trigrams,...)

mythical unicorn is more likely than *mythical popcorn*

Computing the Probability of a Word Sequence

- Compute the product of component conditional probabilities?
 - P(the mythical unicorn) = P(the) P(mythical|the) * P(unicorn|the mythical)

The longer the sequence, the less likely we are to find it in a training corpus

P(Most biologists and folklore specialists believe that in fact the mythical unicorn horns derived from the narwhal)

Solution: approximate using n-grams

Bigram Model

- Approximate $P(w_n|w_1^{n-1})$ by $P(w_n|w_{n-1})$
 - P(unicorn|the mythical) by P(unicorn|mythical)
- Markov assumption: the probability of a word depends only on the probability of a limited history
- Generalization: the probability of a word depends only on the probability of the *n* previous words
 - trigrams, 4-grams, ...
 - the higher n is, the more data needed to train. Thus backoff models...

Using N-Grams

For N-gram models

$$P(W_n|W_1^{n-1}) \approx P(W_n|W_{n-1}^{n-1})$$

- $P(w_{n-1}, w_n) = P(w_n \mid w_{n-1}) P(w_{n-1})$ • By the Chain Pule we can decompo
- By the <u>Chain Rule</u> we can decompose a joint probability, e.g. P(w₁,w₂,w₃)

 $\begin{array}{l} \mathsf{P}(\mathsf{w}_1,\mathsf{w}_2,\,\ldots,\mathsf{w}_n) = \; \mathsf{P}(\mathsf{w}_1 | \mathsf{w}_2,\mathsf{w}_3,\ldots,\mathsf{w}_n) \; \mathsf{P}(\mathsf{w}_2 | \mathsf{w}_3,\,\ldots,\mathsf{w}_n) \; \ldots \\ \; \mathsf{P}(\mathsf{w}_{n-1} | \mathsf{w}_n) \; \mathsf{P}(\mathsf{w}_n) \end{array}$

For bigrams then, the probability of a sequence is just the product of the conditional probabilities of its bigrams

P(the,mythical,unicorn) = P(unicorn|mythical) P(mythical|the) P(the|<start>)

$$P(w_1^n) \approx \prod_{k=1}^n P(w_k | w_{k-1})$$

Training and Testing

- N-Gram probabilities come from a training corpus
 - overly narrow corpus: probabilities don't generalize
 - overly general corpus: probabilities don't reflect task or domain
- A separate test corpus is used to evaluate the model, typically using standard metrics
 - held out test set; development (dev) test set
 - cross validation

 results tested for statistical significance – how do they differ from a baseline? Other results?

A Simple Example

P(I want to each Chinese food) = P(I | <start>)
P(want | I) P(to | want) P(eat | to) P(Chinese | eat)
P(food | Chinese) P(<end>|food)

A Bigram Grammar Fragment from BERP

Eat on	.16	Eat Thai	.03
Eat some	.06	Eat breakfast	.03
Eat lunch	.06	Eat in	.02
Eat dinner	.05	Eat Chinese	.02
Eat at	.04	Eat Mexican	.02
Eat a	.04	Eat tomorrow	.01
Eat Indian	.04	Eat dessert	.007
Eat today	.03	Eat British	.001

<start> I</start>	.25	Want some	.04
<start> I'd</start>	.06	Want Thai	.01
<start> Tell</start>	.04	To eat	.26
<start> I'm</start>	.02	To have	.14
I want	.32	To spend	.09
I would	.29	To be	.02
I don't	.08	British food	.60
I have	.04	British restaurant	.15
Want to	.65	British cuisine	.01
Want a	.05	British lunch	.01

- P(I want to eat British food) = P(I|<start>) P(want|I) P(to|want) P(eat|to) P(British|eat) P(food|British) = .25*.32*.65*.26*.001*.60 = .000080
 - Suppose P(<end>|food) = .2?
 - vs. I want to eat Chinese food = .00015 * ?
- Probabilities roughly capture ``syntactic" facts, ``world knowledge"
 - eat is often followed by an NP
 - British food is not too popular
- N-gram models can be trained by counting and normalization

BERP Bigram Counts

	I	Want	То	Eat	Chinese	Food	lunch
I	8	1087	0	13	0	0	0
Want	3	0	786	0	6	8	6
То	3	0	10	860	3	0	12
Eat	0	0	2	0	19	2	52
Chinese	2	0	0	0	0	120	1
Food	19	0	17	0	0	0	0
Lunch	4	0	0	0	0	1	0

BERP Bigram Probabilities

 Normalization: divide each row's counts by appropriate unigram counts for w_{n-1}

I	Want	То	Eat	Chinese	Food	Lunch
3437	1215	3256	938	213	1506	459

- Computing the bigram probability of II
 - C(I,I)/C(all I)
 - p (I|I) = 8 / 3437 = .0023
- Maximum Likelihood Estimation (MLE): relative frequency of e.g.

 $freq(w_1, w_2)$

What do we learn about the language?

What's being captured with ...

- P(want | I) = .32
- P(to | want) = .65
- P(eat | to) = .26
- P(food | Chinese) = .56
- P(lunch | eat) = .055
- What about...
 - P(I | I) = .0023
 - $P(I \mid want) = .0025$
 - P(I | food) = .013

• P(I | I) = .0023 | I | I | want

•
$$P(I \mid want) = .0025 \mid want \mid want$$

 \circ P(I | food) = .013 the kind of food I want is ...

Approximating Shakespeare

- As we increase the value of N, the accuracy of an n-gram model increases, since choice of next word becomes increasingly constrained
- Generating sentences with random unigrams...
 - Every enter now severally so, let
 - Hill he late speaks; or! a more to leg less first you enter

With bigrams...

- What means, sir. I confess she? then all sorts, he is trim, captain.
- Why dost stand forth thy canopy, forsooth; he is this palpable hit the King Henry.

Trigrams

- Sweet prince, Falstaff shall die.
- This shall forbid it should be branded, if renown made it empty.
- Quadrigrams
 - What! I will go seek the traitor Gloucester.
 - Will you not tell me who I am?

- There are 884,647 tokens, with 29,066 word form types, in an approximately one million word Shakespeare corpus
- Shakespeare produced 300,000 bigram types out of 844 million possible bigrams: so, 99.96% of the possible bigrams were never seen (have zero entries in the table)
- Quadrigrams: What's coming out looks like Shakespeare because it *is* Shakespeare

N-Gram Training Sensitivity

- If we repeated the Shakespeare experiment but trained our n-grams on a Wall Street Journal corpus, what would we get?
- This has major implications for corpus selection or design

The wall street journal is *not* shakespeare

unigram: Months the my and issue of year foreign new exchange's september were recession exchange new endorsed a acquire to six executives

bigram: Last December through the way to preserve the Hudson corporation N. B. E. C. Taylor would seem to complete the major central planners one point five percent of U. S. E. has already old M. X. corporation of living on information such as more frequently fishing to keep her

trigram: They also point to ninety nine point six billion dollars from two hundred four oh six three percent of the rates of interest stores as Mexico and Brazil on market conditions

Perplexity and Entropy

- Information theoretic metrics
 - Useful in measuring how well a grammar or language model (LM) models a natural language or a corpus

Perplexity: At each choice point in a grammar or LM, what are the average number of choices that can be made, weighted by their probabilities of occurence? How much probability does a LM(1) assign to the sentences of a corpus, compared to another LM(2)?

Comparison with FSAs

How would ngram modeling be stronger than FSAs?

For what kinds of tasks would each be better?

What about the task of speech recognition?

Some Useful Empirical Observations

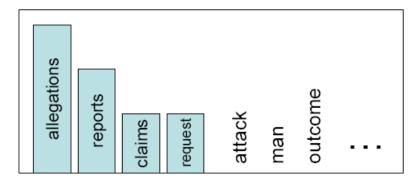
- A small number of events occur with high frequency
- A large number of events occur with low frequency
- You can quickly collect statistics on the high frequency events
- You might have to wait an arbitrarily long time to get valid statistics on low frequency events
- Some of the zeroes in the table are really zeros But others are simply low frequency events you haven't seen yet. How to address?

Some Important Concepts

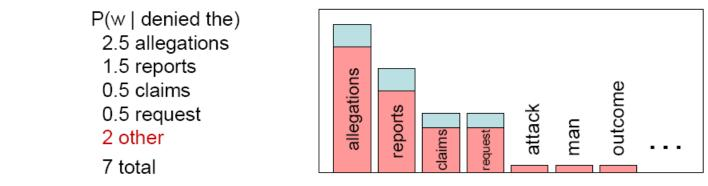
- Smoothing and Backoff: how do you handle unseen n-grams?
- Perplexity and entropy: how do you estimate how well your language model fits a corpus once you're done?

Smoothing is like Robin Hood: Steal from the rich and give to the poor (in probability mass)

- We often want to make predictions from sparse statistics:
 - P(w | denied the) 3 allegations 2 reports 1 claims 1 request
 - 7 total



Smoothing flattens spiky distributions so they generalize better



Very important all over NLP, but easy to do badly!

Slide from Slide

Smoothing Techniques

- Every n-gram training matrix is sparse, even for very large corpora
 - <u>Zipf's law</u>: a word's frequency is approximately inversely proportional to its rank in the word distribution list
- Solution: estimate the likelihood of unseen ngrams
- Problems: how do you adjust the rest of the corpus to accommodate these 'phantom' ngrams?

Add-one Smoothing

- For unigrams:
 - Add 1 to every word (type) count
 - Normalize by N (tokens) /(N (tokens) +V (types))
 - Smoothed count (adjusted for additions to N) is
 - Normalize by N to get the new unigram probability: $(c_i+1)\frac{N}{N+V}$

For bigrams:

- Add 1 to every bigram $c(w_{n-1} w_n) + 1$
- Incr unigram count by vocabulary size $c(w_{n-1}) + V$

$$p_i^* = \frac{c_i + 1}{N + V}$$

- Discount: ratio of new counts to old (e.g. add-one smoothing changes the BERP bigram (to|want) from 786 to 331 (d_c=.42) and p(to|want) from .65 to .28)
- But this changes counts drastically:
 - too much weight given to unseen ngrams
 - in practice, unsmoothed bigrams often work better!

Witten-Bell Discounting

- A zero ngram is just an ngram you haven't seen yet...but every ngram in the corpus was unseen once...so...
 - How many times did we see an ngram for the first time? Once for each ngram type (T)
 - Est. total probability of unseen bigrams as



 View training corpus as series of events, one for each token (N) and one for each new type (T)

- We can divide the probability mass equally among unseen bigrams....or we can condition the probability of an unseen bigram on the first word of the bigram
- Discount values for Witten-Bell are much more reasonable than Add-One

Good-Turing Discounting

- Re-estimate amount of probability mass for zero (or low count) ngrams by looking at ngrams with higher counts
 - Estimate

$$c^* = (c+1)\frac{N_{c+1}}{N}$$

- E.g. N₀'s adjusted count is a function of the count of ngrams that occur once, N₁
- Assumes:
 - word bigrams follow a binomial distribution
 - We know number of unseen bigrams (VxV-seen)

Backoff methods (e.g. Katz '87)

- For e.g. a trigram model
 - Compute unigram, bigram and trigram probabilities
 - In use:
 - Where trigram unavailable back off to bigram if available, o.w. unigram probability
 - E.g An omnivorous *unicorn*

Class-based Models

- Back-off to the class rather than the word
 - Particularly useful for proper nouns (e.g., names)
 - Use count for the number of names in place of the particular name

Google N-Gram Release

All Our N-gram are Belong to You

By Peter Norvig - 8/03/2006 11:26:00 AM

Posted by Alex Franz and Thorsten Brants, Google Machine Translation Team

Here at Google Research we have been using word <u>n-gram models</u> for a variety of R&D projects, such as <u>statistical machine translation</u>, speech recognition, <u>spelling correction</u>, entity detection, information extraction, and others. While such models have usually been estimated from training to share this enormous dataset with everyone. We processed 1,024,908,267,229 words of running text and are publishing the counts for all 1,176,470,663 five-word sequences that appear at least 40 times. There are 13,588,391 unique words, after discarding words that appear less than 200 times.

Google N-Gram Release

- serve as the incoming 92
- serve as the incubator 99
- serve as the independent 794
- serve as the index 223
- serve as the indication 72
- serve as the indicator 120
- serve as the indicators 45
- serve as the indispensable 111
- serve as the indispensible 40
- serve as the individual 234

Summary

- N-gram probabilities can be used to *estimate* the likelihood
 - Of a word occurring in a context (N-1)
 - Of a sentence occurring at all
- Smoothing techniques deal with problems of unseen words in corpus
- Entropy and perplexity can be used to evaluate the information content of a language and the goodness of fit of a LM or grammar
- Read Ch. 5 on word classes and pos