W4118: file systems

Instructor: Junfeng Yang

References: Modern Operating Systems (3rd edition), Operating Systems Concepts (8th edition), previous W4118, and OS at MIT, Stanford, and UWisc

Outline

□ File system concepts

- What is a file?
- What operations can be performed on files?
- What is a directory and how is it organized?
- □ File implementation
 - How to allocate disk space to files?

What is a file

User view

- Named byte array
 - Types defined by user
- Persistent across reboots and power failures

OS view

- Map bytes as collection of blocks on physical storage
- Stored on nonvolatile storage device
 - Magnetic Disks

Role of file system

- Naming
 - How to "name" files
 - Translate "name" + offset → logical block #
- Reliability
 - Must not lose file data
- Protection
 - Must mediate file access from different users
- Disk management
 - Fair, efficient use of disk space
 - Fast access to files

File metadata

- Name only information kept in human-readable form
- Identifier unique tag (number) identifies file within file system (inode number in UNIX)
- Location pointer to file location on device
- Size current file size
- Protection controls who can do reading, writing, executing
- Time, date, and user identification data for protection, security, and usage monitoring
- □ How is metadata stored? (inode in UNIX)

File operations

- int creat(const char* pathname, mode_t mode)
- int unlink(const char* pathname)
- int rename(const char* oldpath, const char* newpath)
- int open(const char* pathname, int flags, mode_t mode)
- int read(int fd, void* buf, size_t count);
- int write(int fd, const void* buf, size_t count)
- int lseek(int fd, offset_t offset, int whence)
- int truncate(const char* pathname, offset_t len)

D ...

Open files

- Problem: expensive to resolve name to identifier on each access
- □ Solution: open file before access
 - Name resolution: search directories for file name and check permission
 - Read relevant file metadata into open file table in memory
 - Return index in open file table (file descriptor)
 - Application pass index to OS for subsequent access
- □ System-wide open file table shared across processes
- Per-process open file table stores current pointer position and index to system-wide open file table

Directories

Organization technique

- Map file name to location on disk
- Also stored on disk
- Single-Level directory
 - Single directory for entire disk
 - Each file must have unique name
 - Not very usable
- Two-level directory
 - Directory for each user
 - Still not very usable

Tree-structured directory

Directory stored on disk just like files

- Data consists of <name, index> pairs
 - Name can be another directory
- Designated by special bit in meta-data
- Reference by separating names with slashes
- Operations
 - User programs can read (readdir())
 - Only special system calls can write
- Special directories
 - Root (/): fixed index for metadata
 - .: this directory
 - .. : parent directory

Acyclic-graph directories

- Directories can share files
- Create links from one file
- Two types of links
 - Hard link
 - Multiple directory entries point to same file
 - Store reference count in file metadata
 - Cannot refer to directories; why?
 - Symbolic link
 - Special file, designated by bit in meta-data
 - File data is name to another file

Path names

Absolute path name (full path name)

- Start at root directory
 - E.g. /home/junfeng/teaching
- Relative path name
 - Full path is lengthy and inflexible
 - Give each process current working directory
 - Assume file in current directory

Directories as files

- Direction as special files that store pointers to the contained files
 - File data is interpreted by FS code
- Separate functionality in two levels
 - Lowest: storage management
 - Highest: naming, directory
- Advantage: simplifies design and implementation

Protection

- Type of access
 - Read, write, execute, append, delete, list ...
- Access control list
 - Associate lists of users with access rights for every file
 - Advantage: complete control
 - Disadvantage
 - Tedious to construct list (may not know in advance for all users)
 - Require variable-size information
- Classify users
 - user, group, other
 - Advantage: easier to implement
 - Disadvantage: no fine grained control

Outline

□ File system concepts

- What is a file?
- What operations can be performed on files?
- What is a directory and how is it organized?

□ File implementation

How to allocate disk space to files?

Typical file access patterns

- Sequential Access
 - Data read or written in order
 - Most common access pattern
 - E.g., copy files, compiler read and write files,
 - Can be made very fast (peak transfer rate from disk)
- Random Access
 - Randomly address any block
 - E.g., update records in a database file
 - Difficult to make fast (seek time and rotational delay)

Disk management

Need to track where file data is on disk

- How should we map logical sector # to surface #, track #, and sector #?
 - Order disk sectors to minimize seek time for sequential access

Need to track where file metadata is on disk

- Need to track free versus allocated areas of disk
 - E.g., block allocation bitmap (Unix)
 - Array of bits, one per block
 - Usually keep entire bitmap in memory

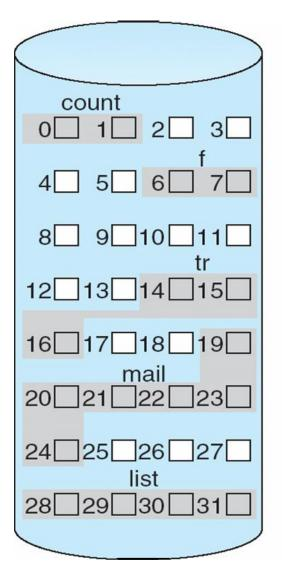
Allocation strategies

- Various approaches (similar to memory allocation)
 - Contiguous
 - Extent-based
 - Linked
 - FAT tables
 - Indexed
 - Multi-Level Indexed
- □ Key metrics
 - Fragmentation (internal & external)?
 - Grow file over time after initial creation?
 - Fast to find data for sequential and random access?
 - Easy to implement?
 - Storage overhead?

Contiguous allocation

- Allocate files like continuous memory allocation (base & limit)
 - User specifies length, file system allocates space all at once
 - Can find disk space by examining bitmap
 - Metadata: contains starting location and size of file

Contiguous allocation example



file	start	length	
count	0	2	
tr	14	3	
mail	19	6	
list	28	4	
f	6	2	

directory

Pros and cons

Pros

- Easy to implement
- Low storage overhead (two variables to specify disk area for file)
- Fast sequential access since data stored in continuous blocks
- Fast to compute data location for random addresses. Just an array index

Cons

- Large external fragmentation
- Difficult to grow file

Extent-based allocation

- Multiple contiguous regions per file (like segmentation)
 - Each region is an extent
 - Metadata: contains small array of entries designating extents
 - Each entry: start and size of extent

Pros and cons

Pros

- Easy to implement
- Low storage overhead (a few entries to specify file blocks)
- File can grow overtime (until run out of extents)
- Fast sequential access
- Simple to calculate random addresses

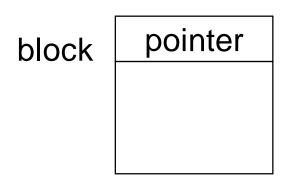
🗆 Cons

Help with external fragmentation, but still a problem

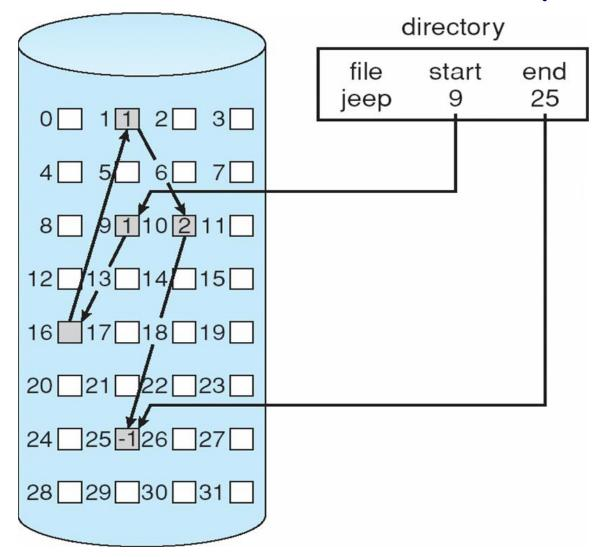
Linked allocation

□ All blocks (fixed-size) of a file on linked list

- Each block has a pointer to next
- Metadata: pointer to the first block



Linked allocation example



Pros and cons

Pros

- No external fragmentation
- Files can be easily grown with no limit
- Also easy to implement, though awkward to spare space for disk pointer per block

🗆 Cons

- Moderate storage overhead (one pointer per block)
- Potentially slow sequential access
- Difficult to compute random addresses

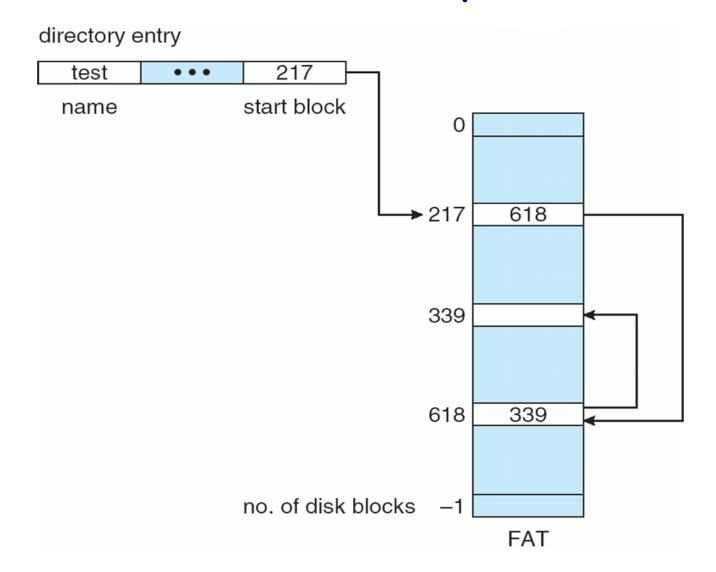
Variation: FAT table

Store linked-list pointers outside block in File-Allocation Table

- One entry for each block
- Linked-list of entries for each file

Used in MSDOS and Windows operating systems

FATexample



Pros and cons

Pros

- Fast random access. Only search cached FAT

Cons

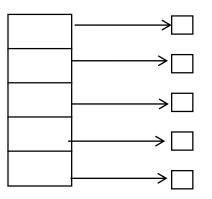
- Moderate storage overhead for FAT table
- Potentially slow sequential access

Indexed allocation

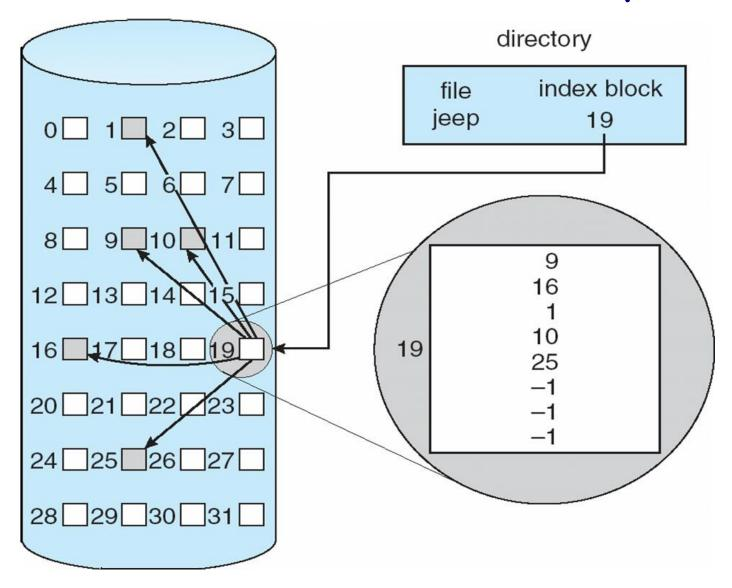
□ File has array of pointers (index) to block

- Allocate block pointers contiguously in metadata
 - Must set max length when file created
 - Allocate pointers at creation, allocate blocks on demand
 - Cons:
- Maintain multiple lists of block pointers
 - Last entry points to next block of pointers
 - Cons:

block pointers



Indexed allocation example



Pros and cons

Pros

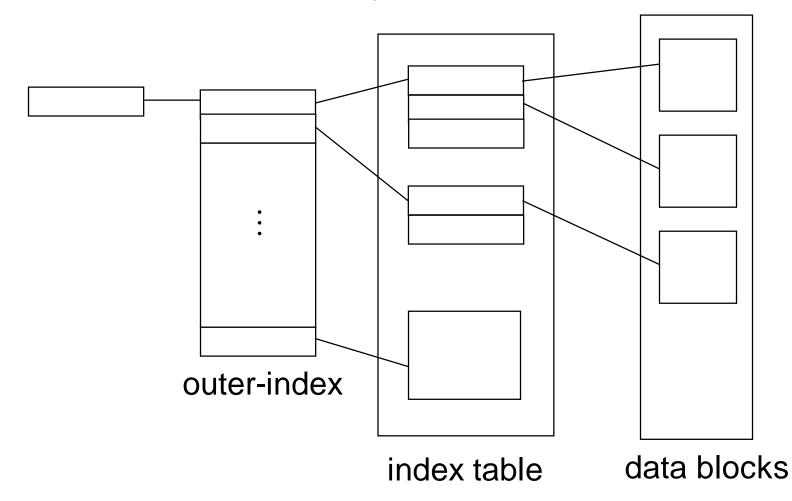
- Easy to implement
- No external fragmentation
- Files can be easily grown with the limit of the array size
- Fast random access. Use index

🗆 Cons

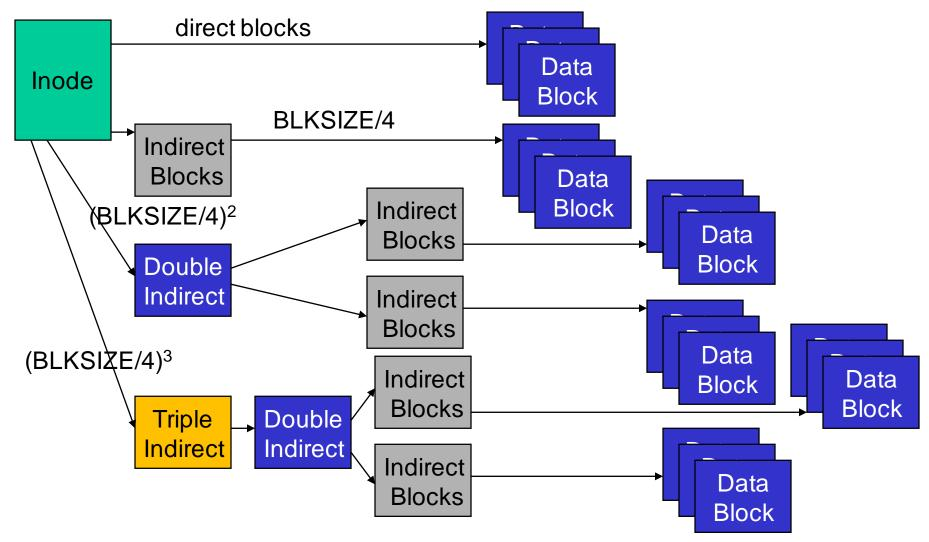
- Large space overhead (index)
- Sequential access may be slow.
 - Must allocate contiguous block for fast access

Multi-level indexed files

Block index has multiple levels



Multi-level indexed allocation example (xv6, UNIX FFS, and Linux ext2/ext3)



Pros and cons

Pros

- No external fragmentation
- Files can be easily grown with much larger limit compared to one-level index
- Fast random access. Use index
- Cons
 - Large space overhead (index)
 - Sequential access may be slow.
 - Must allocate contiguous block for fast access
 - Implementation can be complex