Revisiting Storage for Smartphones

Hyojun Kim *, Nitin Agrawal, Cristian Ungureanu NEC Laboratories America

hyojun.kim@cc.gatech.edu, nitin@nec-labs.com, cristian@nec-labs.com

Abstract

Conventional wisdom holds that storage is not a big contributor to application performance on mobile devices. Flash storage (the type most commonly used today) draws little power, and its performance is thought to exceed that of the network subsystem. In this paper we present evidence that storage performance does indeed affect the performance of several common applications such as web browsing, Maps, application install, email, and Facebook. For several Android smartphones, we find that just by varying the underlying flash storage, performance over WiFi can typically vary between 100% to 300% across applications; in one extreme scenario the variation jumped to over 2000%. We identify the reasons for the strong correlation between storage and application performance to be a combination of poor flash device performance, random I/O from application databases, and heavy-handed use of synchronous writes; based on our findings we implement and evaluate a set of pilot solutions to address the storage performance deficiencies in smartphones.

1 Introduction

Mobile phones, tablets, and ultra-portable laptops are no longer viewed as the wimpy siblings of the personal computer; for many users they have become the dominant computing device for a wide variety of applications. According to a recent Gartner report, within the next three years, mobile devices will surpass the PC as the most common web access device worldwide [38]. By 2013, over 40% of the enhanced phone installed-base will be equipped with advanced browsers [57].

Research pertaining to mobile devices can be broadly split into applications and services, device architecture, and operating systems. From a systems perspective, research has tackled many important aspects: understanding and improving energy management [36, 59, 26], network middleware [53], application execution models [30, 29], security and privacy [25, 32, 34, 39], and usability [27]. Prior research has also addressed several important issues centered around mobile functionality [55, 65], data management [66], and disconnected access [49, 37]. However, one important component is conspicuously missing from the mobile research landscape – storage performance.

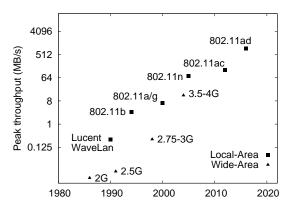


Figure 1: **Peak throughput of wireless networks.** Trends for local and wide-area wireless networks over past three decades; y-axis is log base 2.

Storage has traditionally not been viewed as a critical component of phones, tablets, and PDAs – at least in terms of the expected performance. Despite the impetus to provide faster mobile access to content locally [40] and through cloud services [61], performance of the underlying storage subsystem on mobile devices is not well understood. Our work started with a simple motivating question: does storage affect the performance of popular mobile applications? Conventional wisdom suggests the answer to be *no*, as long as storage performance exceeds that of the network subsystem. We find evidence to the contrary – even interactive applications like web browsing slow down with slower storage.

Storage performance on mobile devices is important for end-user experience today, and its impact is expected to grow due to several reasons. First, emerging wireless technologies such as 802.11n (600 Mbps peak throughput) [68] and 802.11ad (or "60 GHz", 7 Gbps peak throughput) offer the potential for significantly higher network throughput to mobile devices [41]. Figure 1 presents the trends for network performance over the last several decades; local-area networks are not necessarily the de-facto bottleneck on modern mobile devices. Second, while network throughput is increasing phenomenally, latency is not [62]. As a result, access to several cloud services benefits from a *split* of functionality between the cloud and the device [29], placing a greater burden on local resources including storage [51]. Third, mobile de-

^{*}Work done as an intern, now at Georgia Institute of Technology

vices are increasingly being used as the primary computing device, running more performance intensive tasks than previously imagined. Smartphone usage is on the rise; smartphones and tablet computers are becoming a popular replacement for laptops [23]. In developing economies, a mobile/enhanced phone is often the only computing device available to a user for a variety of needs.

In this paper, we present a detailed analysis of the I/O behavior of mobile applications on Android-based smartphones and flash storage drives. We particularly focus on popular applications used by the majority of mobile users, such as, web browsing, app install, Google Maps, Facebook, and email. Not only are these activities available on almost all smartphones, but they are done frequently enough that performance problems with them negatively impacts user experience. Further, we provide pilot solutions to overcome existing limitations.

To perform our analysis, we build a measurement infrastructure for Android consisting of generic firmware changes and a custom Linux kernel modified to provide resource usage information. We also develop novel techniques to enable detailed, automated, and repeatable measurements on the internal and external smartphone flash storage, and with different network configurations that are otherwise not possible with the stock setup; for automated testing with GUI-based applications, we develop a benchmark harness using MonkeyRunner [16].

In our initial efforts, we propose and develop a set of pilot solutions that improve the performance of the storage subsystem and consequently mobile applications. Within the context of our Android environment, we investigate the benefits of employing a small amount of phase-change memory to store performance critical data, a RAID driver encompassing the internal flash and external SD card, using a log-structured file system for storing the SQLite databases, and changes to the SQLite fsync codepath. We find that changes to the storage subsystem can significantly improve user experience; our pilot solutions demonstrate possible benefits and serve as references for deployable solutions in the future.

As the popularity of Android-based devices surges, the setup we have examined reflects an increasingly relevant software and hardware stack used by hundreds of millions of users worldwide; understanding and improving the experience of mobile users is thus a relevant research thrust for the storage community. Through our analysis and design we make several observations:

Storage affects application performance: often in unanticipated ways, storage affects performance of applications that are traditionally thought of as CPU or network bound. For example, we found web browsing to be severely affected by the choice of the underlying storage; just by varying the underlying flash storage,

performance of web browsing over WiFi varied by 187% and over a faster network (setup over USB) by 220%. In the case of a particularly poor flash device, the variation exceeded 2000% for WiFi and 2450% for USB.

Speed class considered irrelevant: our benchmarking reveals that the "speed class" marking on SD cards is not necessarily indicative of application performance; although the class rating is meant for sequential performance, we find several cases in which higher-grade SD cards performed worse than lower-grade ones overall.

Slower storage consumes more CPU: we observe higher total CPU consumption for the same application when using slower cards; the reason can be attributed to deficiencies in either the network subsystem, the storage subsystem, or both. Unless resolved, lower performing storage not only makes the application run slower, it also increases the energy consumption of the device.

Application knowledge ensues efficient solutions: leveraging a small amount of domain or application knowledge provides efficiency, such as in the case of our pilot solutions; hardware and software solutions can both benefit from a better understanding of how applications are using the underlying storage.

The contributions of this paper are threefold. First, we describe our measurement infrastructure that enables custom setup of the firmware and software stack on Android-devices to perform in-depth I/O analysis; along with the systems software, we contribute a set of benchmarks that automate several popular GUI-based applications. Second, we present a detailed analysis of storage performance on real Android smartphones and flash devices; to the best of our knowledge, no such study currently exists in the research literature. We find a strong correlation between storage and performance of common applications and contribute all our research findings. Third, we propose and evaluate pilot solutions to address the performance issues on mobile devices.

Based on our experimental findings and observations we believe improvements in the mobile storage stack can be made along multiple dimensions to keep up with the increasing demands placed on mobile devices. Storage device improvements alone can account for significant improvements to application performance. Device manufacturers are actively looking to bring faster devices to the mobile market; Samsung announced the launch of a PCM-based multi-chip package for mobile handsets [60]. Mobile I/O and memory bus technology needs to evolve as well to sustain higher throughput to the devices. Limitations in the systems software stack can however prevent applications from realizing the full potential of hardware improvements; we believe changes are also warranted in the mobile software stack to complement the hardware.

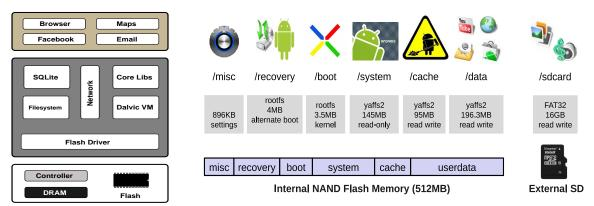


Figure 2: Android Architecture.

Figure 3: Overview of Android's Storage Schema.

Partition	Function	Size and Type
misc	Miscellaneous system settings (e.g., Carrier ID, USB config, hardware settings, IMEI number);	896 KB
	persistent shared space for OS and bootloader to communicate	
recovery	Alternative boot-into-recovery partition for advanced recovery and maintenance ops	4 MB, rootfs
boot	Enables the phone to boot, includes the bootloader and kernel/initrd	3.5 MB, rootfs
system	Contains remaining OS, pre-installed system apps, and user interface; typically read-only	145 MB, yaffs2
cache	Android can use it to stage and apply "over the air" updates; holds system images	95 MB, yaffs2
data	Stores user data (e.g., contacts, messages, settings) and installed applications; SQLite database	196 MB, yaffs2
	containing app data also stored here. Factory reset wipes this partition	
sdcard	External SD card partition to store media, documents, backup files etc	multi-GB, FAT32
sd-ext	Additional partition on SD card that can act as data partition, setup is possible through a	Varies
	custom ROM and data2SD software; non-standard Android partition	

Table 1: Data storage partitions for Android. Partitions on internal flash and external SD card for Nexus One phone.

2 Mobile Device Overview

2.1 Android Overview

We present a brief overview of Android as it pertains to our storage analysis and development. Figure 2 shows a simplified Android stack consisting of flash storage, operating system and Java middleware, and applications; the OS itself is based on Linux and contains low-level drivers (e.g., flash memory, network, and power management), Dalvik virtual machine for application isolation and memory management, several libraries (e.g., SQLite, libc), and an application framework for development of new applications using system services and hardware.

The Dalvik VM is a fast register-based VM providing a small memory footprint; each application runs as its own process, with its own instance of the Dalvik VM. Android also supports "true" multitasking and several applications run as background processes; processes continue running in the background when user leaves an application (*e.g.*, a browser downloading web pages). Android's web browser is based on the open-source WebKit engine [4]; details on Android architecture and development can be found on the developer website [2].

2.2 Android Storage Subsystem

Most mobile devices are provisioned with an internal flash storage, an external SD card slot, and a limited amount of RAM. In addition, some devices (*e.g.*, LG G2X phone) also have a non-removable SD partition inside the phone; such storage is still treated as external.

Figure 3 shows the internal raw NAND and external flash storage on the Google Nexus One phone. The internal flash storage contains all the important system partitions, including partitions for the bootloader and kernel, recovery, system settings, pre-installed system applications, and user-installed application data. The external storage is primarily used for storing user content such as media files (*i.e.*, songs, movies, and photographs), documents, and backup images. Table 1 presents the functionality of the partitions in detail; this storage setup is fairly typical across Android devices.

Applications can store configuration and data on the device's internal storage as well as on the external SD card. Android uses SQLite [22] database as the primary means for storage of structured data. SQLite is a transactional database engine that is lightweight, occupying a small amount of disk storage and memory; it is thus popular on embedded and mobile operating systems. Applications are provided a well defined interface to create, query, and

manage their databases; one or more SQLite databases are stored per application on /data.

The YAFFS2 [52] file system managing raw NAND flash was traditionally the file system of choice for the various internal partitions including /system and /data; it is lightweight and optimized for flash storage. Recently, Android transitioned to Ext4 as the default file system for these partitions [64]. Android provides a filesystem-like interface to access the external storage as well, with FAT32 as the commonly used file system on SD cards for compatibility reasons.

We believe the storage architecture described in this section is similar for other mobile operating systems as well; for example, Apple's iOS also uses SQLite to store application data. iOS Core Data is a data model framework built on top of SQLite; it provides applications access to common functionality such as save, restore, undo and redo. iOS 4 does not have a central file storage architecture, rather every file is stored within the context of an application. We focus on Android, since it allows systems-level development.

3 Android Measurement Setup

Since setting up smartphones for systems analysis and development is non-trivial, we describe our process here in detail; we believe this setup can be useful for someone conducting storage research on Android devices.

3.1 Mobile Device Setup

In this paper we present results for experiments on the Google Nexus One phone [12]. We also performed the same or a subset of experiments on the HTC Desire [13], LG G2X [15], and HTC EVO [14]; the results were similar and are omitted to save space.

The Nexus One is a GSM phone with a 1 GHz Qualcomm QSD8250 Snapdragon processor, 512 MB RAM, and 512 MB internal flash storage; the phone is running Android Gingerbread 2.3.4, the CyanogenMod 7.1.0 firmware [10] or the Android Open Source Project (AOSP) [3] distribution (as needed), and a Linux kernel 2.6.35.7 modified to provide resource usage information. We present a brief description of the generic OS customizations, which are fairly typical, and then explain the storage-specific customization later in this section.

In order to prepare the phones for our experiments, we setup the Android Debug Bridge (ADB) [1] on a Linux machine running Ubuntu 10.10. ADB is a command-line tool provided as part of Android developer platform tools that lets a host computer communicate with an Android device; the target device needs to be connected to the host via USB (in the USB debugging mode) or via TCP/IP. We subsequently *root* the device with unrevoked3 [20] to flash a custom recovery image (ClockworkMod [7]).

For our experiments we needed to bypass some of

the constraints of the stock firmware; in particular, we needed support for *reverse tethering* the mobile device via USB, the ability to custom partition the storage, and access to a wider range of system tools and Linux utilities for development. For example, BusyBox [6] is a software application that provides many of the standard Linux tools within a single executable, ideal for an embedded device. CyanogenMod [10] is a custom firmware that provides these capabilities and is supported on a variety of smartphones. The Android Open Source Project (AOSP) [3] distribution provides capabilities similar to CyanogenMod but is supported only on a handful of Google-smartphones, including the Google Nexus One.

We used the CyanogenMod distribution for all experiments on non-Nexus phones, and for experiments that require comparison between a non-Nexus and the Nexus One phone (not shown in this paper). All Google Nexus One results presented in this paper exclusively use AOSP; we equipped both CyanogenMod and AOSP distributions with our measurement-centric customizations.

An important requirement, specific to our storage experiments, is to be able to compare and contrast application performance on different storage devices. Some of these applications heavily use the internal non-removable storage. In order to observe and measure all I/O activity, we change Android's init process to mount the different internal partitions on the external storage. Our approach is similar to the one taken by Data2SD [19]; in addition, we were able to also migrate to the SD card the /system and /cache partitions.

In order to adhere to Android's boot-time compatibility tests, we provided a 256 MB FAT32 partition at the beginning of the SD card, mounted as /sdcard. The /system, /cache, and /data partitions were formatted as Ext3; at the time we conducted our experiments, YAFFS2 and Ext3 were the pre-installed file systems on our test phones. We performed a preliminary comparison between Ext3 and Ext4 since Android announced the switch to Ext4 [64], but found the performance differences to be minor; a detailed comparison across several file systems can provide more useful data in the future.

Note that this setup is not normally used by end-users but allows us to run what-if scenarios with storage devices of different performance characteristics; the internal flash represents only a single data point in this set.

As part of our experiments, we want to understand the impact of storage on application performance under current WiFi networks, as well as under faster network connectivity (likely to be available in the future). For WiFi, we set up a dedicated wireless access point (IEEE 802.11 b/g) on a Dell laptop having 2GB RAM and an Intel Core2 processor. Since we do not have a faster wireless network on the phone, we emulate one by reverse tethering [21] it over the miniUSB cable connection with the same laptop

N/W	Rx	Tx
USB	8.04	7.14
WiFi	1.10	0.53

Table 2: **Network Performance.**Transfer rates for
WiFi and USB
reverse tether link
with iperf (MB/s).

SD Card	Speed	Cost	Perform	Performance on desktop (MB/s)			Performance on phone (MB/s)			
(16 GB)	Class	US\$	Sq W	Sq R	Rn W	Rn R	Sq W	Sq R	Rn W	Rn R
Transcend	2	26	4.16	18.03	1.18	2.57	4.35	13.52	1.38	2.92
RiData	2	27	7.93	16.29	0.02	2.15	5.86	11.51	0.03	2.76
Sandisk	4	23	5.48	12.94	0.68	1.06	4.93	8.44	0.67	0.73
Kingston	4	25	4.92	16.93	0.01	1.68	4.56	9.84	0.01	1.94
Wintec	6	25	15.05	16.34	0.01	3.15	9.91	13.38	0.01	3.82
A-Data	6	30	10.78	17.77	0.01	2.97	8.93	13.49	0.01	3.64
Patriot	10	29	10.54	17.67	0.01	2.96	8.83	13.38	0.01	3.72
PNY	10	29	15.31	17.90	0.01	3.56	10.28	14.02	0.01	3.95

Table 3: **Raw device performance and cost.** Measurements on Desktop with card reader (left) and on actual phone (right). "Sq" is sequential and "Rn" is random performance.

(allowing the device to access the internet connection of the host); Table 2 shows the measured performance of our WiFi and USB RT link using *iperf* [46].

To minimize variability due to network connections and dynamic content, we setup a local web server running Apache on the laptop. The webserver downloads the web pages that are to be visited during an experiment and caches them in memory; where available, we download the *mobile friendly* version of a web site.

We conducted all experiments on the internal nonremovable flash storage and eight removable microSDHC cards, two each from the different SD speed classes [17]. Table 3 lists the SD cards along with their specifications and a baseline performance measurement done on a Transcend TS-RDP8K card reader¹ using the CrystalDiskMark benchmark V3.0.1 [9] (shown on the left side). The total amount of data written is 100 MB, random I/O size is 4KB, and we report average performance over 3 runs; observed standard deviation is low and we omit it from the table. Prices shown are as ordered from Amazon.com and its resellers, and Buy.com (to be treated as approximate). We also performed similar benchmarking experiments for the eight cards on the Nexus One phone itself, using our own benchmark program. Testing configuration is as before with 4KB random I/O size and 128 MB of sequential I/O; results in Table 3 (shown on the right side) exhibit a similar trend albeit lower performance than for desktop.

To summarize, read performance of the different cards is not a crucial differentiating factor and much better overall than the write performance. Sequential reads clearly show little or no correlation with the speed class; sequential write performance roughly improves with speed class, but with enough exceptions to not qualify as monotonic. Random read performance is not significantly different across the cards. The most surprising finding is for random writes: most if not all exhibit abysmal performance (0.02 MB/s or less!); even when sequential write performance quadruples (*e.g.*, Transcend versus Wintec), random writes perform several orders of magnitude worse.

In terms of overall write performance including random and sequential, Kingston consistently performs the worst and tends to considerably skew the results; we try not to rely on Kingston results alone when making a claim about storage performance. In practice, we find that application performance varies even with the other better cards. Transcend performs the best for random writes, by as much as a factor of 100 compared to many cards, but performs the worst for sequential writes; Sandisk shows a similar trend. A-Data, Patriot, Wintec, and PNY perform poorly for random, but give very good sequential performance. Kingston and RiData suffer on both counts as they not only have poor random write performance, but also mediocre sequential write performance (shown in bold in Table 3); appliation-level measurements in §4 reflect the consequences of the poor microbenchmark results.

3.2 Measurement Software

We first explain our measurement environment and the changes introduced to collect performance statistics: (1) We made small changes to the microSD card driver to allow us to check "busyness" of the storage device by polling the status of the /proc/storage_usage file. (2) We wrote a background monitoring tool (*Monitor*) to periodically read the proc file system and store summary information to a log file; the log file is written to the internal /cache partition to avoid influencing the SD card performance. CPU, memory, storage, and network utilization information is obtained from /proc/stat, /proc/meminfo, /proc/storage_usage (busyness) and /proc/diskstats, and /proc/net/dev respectively. (3) We use blktrace [5] to collect blocklevel traces for device I/O.

In order to ascertain the overheads of our instrumentation, we conducted experiments with and without the measurement environment; we found that our changes introduce an overhead of less than 2% in total runtime.

Since many popular mobile applications are interactive, we needed a technique to execute these applications in a representative and reproducible manner; for this purpose we used the MonkeyRunner [16] tool to automate the execution of interactive applications. Our MonkeyRunner

¹ Note that internal flash could not be measured this way.

App Name	Size	App Name	Size
(Install)	(MB)	(Launch)	(MB)
YouTube	1.95	AngryBird	18.65
Google Maps	6.65	SnowBoard	23.54
Facebook	2.96	Weather	2.60
Pandora	1.22	Imdb	1.38
Google Sky Map	2.16	Books	1.05
Angry Birds	18.65	Gallery	0.58
Music Download	0.70	Gmail	2.14
Angry Birds Rio	17.44	GasBuddy	1.88
Words With Friends	3.75	Twitter	1.36
Advanced Task Killer	0.10	YouTube	0.80

Table 4: **Apps for Install and Launch from Android Market.** Install: top Apps in Aug 2011, total size 55.58 MB, avg size 5.56 MB; Launch: 10 apps launched individually.

setup consists of a number of small programs put together to facilitate benchmarking with the necessary application; we illustrate the methodology next.

First, we start the Monitor tool to collect resource utilization information and note its PID. Second, we start the application under test using MonkeyRunner which defines "button actions" to emulate pressing of various keys on the device's touchscreen, for example, browsing forward and backward, zooming in and out with the touchscreen pinch, and clicking on screen to change display options. Third, while the various button actions are being performed, CPU usage is tracked in order to automatically determine the end of an interactive action. A class function Untilldle() that we wrote is called from the MonkeyRunner script to detect the execution status of an app; it determines idle status using a specified low CPU threshold and the minimum time the app needs to stay below the threshold to qualify as idle. Fourth, once the sequence of actions is completed, we perform necessary cleanup actions and return to the default home screen. Fifth, the Monitor tool is stopped and the resource usage data is dumped to the host computer. Similar scripts are used to reset the phone to a known state in order to repeat the experiment (to compute mean and deviation).

3.3 Application Benchmarks

We now describe the Android apps that we use to assess the impact of storage on application performance; we automate a variety of popular and frequently used mobile apps to serve as benchmarks.

WebBench: is a custom benchmark program we wrote to measure web browsing performance in a non-interactive manner; it is based on the standard WebView Java Class provided by Android. WebBench visits a preconfigured set of web sites one after the other and reports the total elapsed time for loading the web pages. In order to accurately measure the completion time, we made use of the public method of WebView class named onProgressChanged(); when a web page is fully

loaded, WebBench starts loading the next web page on the list. We ran WebBench to visit the top 50 web sites according to a recent ranking [8].

AppInstall: installs a set of top 10 Android apps on Google Android Market (listed in Table 4 on the left), successively, using the adb install command. App installation is an important and frequently performed activity on smartphones; each application on the phone once installed is typically updated several times during subsequent usage. In addition, often times a user needs to perform the install "on the go" based on location or situational requirements; for example, installing the IKEA app while shopping for furniture, or the GasBuddy app, when looking to refuel.

AppLaunch: launches a set of 10 Android apps using MonkeyRunner listed in Table 4 on the right; the apps are chosen to cover a variety of usage scenarios: games (AngryBird and SnowBoard) take relatively longer to load, read traffic to storage dominates. Weather and GasBuddy apps download and show real-time information from remote servers, *i.e.*, network traffic is high. Gmail and Twitter apps download and store data to local database, *i.e.*, both network and storage traffic is high. Books and gallery apps scan the local storage and display the list of contents, *i.e.*, read to storage dominates. Imdb has no storage or network traffic due to web cache hits, while YouTube launch is network intensive.

Facebook: uses the Facebook for Android application; each run constitutes the following steps: (a) sign into the author's Facebook account (b) load the news feed displayed initially on the phone screen (c) "drag" the screen five times to load more feed data (d) sign out.

Google Maps: uses the Google Maps for Android application; each run constitutes the following steps: (a) open the Maps application (b) enter origin and destination addresses, and get directions (c) zoom into the map nine times successively (d) switch from "map" mode to "satellite" mode (e) close application.

Email: uses the native email app in Android; each run constitutes the following steps: (a) open the app, (b) input account information, (c) wait until a list of received emails appears, and (d) close the application.

RLBench [56]: a synthetic benchmark app that generates a pre-defined number of various SQL queries to test SQLite performance on Android.

Pulse News [24]: a popular reader app that fetches news articles from a number of websites and stores them locally. Our benchmark consists of the following steps: (a) open Pulse app, (b) wait until news fetching process completes, and (c) close the app.

Background: another popular usage scenario is concurrent execution of two or more applications (Android and iOS are both multi-threaded); several apps run in the background to periodically "sync" data with a remote ser-

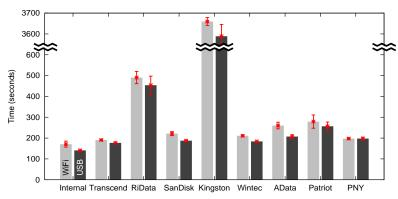


Figure 4: **Runtimes for WebBench on Google Nexus One.** Runtime for WebBench for SD cards and internal flash; each bar represents average over three trials with standard deviation; lighter bar is over WiFi, darker one for USB RT.

Activity	Write	(MB)	Read (MB)		
	Sq	Rn	Sq	Rn	
WebBench	41.3	32.2	6.8	0.5	
AppInstall	123.1	5.6	0.7	0.1	
Email	1.0	2.2	1.1	0.1	
Maps	0.2	0.3	0	0	
Facebook	2.0	3.1	0	0	
RLBench	25.6	16.8	0	0	
Pulse	2.6	1.0	0	0	

Table 5: **I/O Activity Breakdown.** Aggregate seq. and random, writes and reads during benchmark; note moderate to high rand:seq write ratios for WebBench, Email, Maps, Facebook, and low for AppInstall. Zero value means no activity during run.

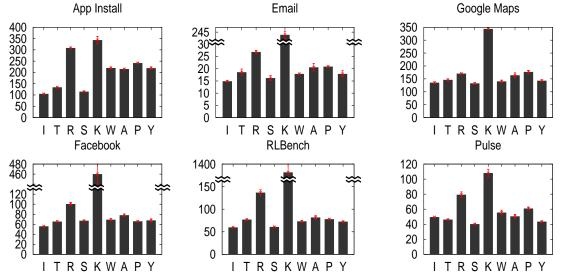


Figure 5: **Runtimes for popular applications.** Similar to Fig 4 but for several other apps on WiFi only; I: Internal, T: Transcend, R: RiData, S: Sandisk, K: Kingston, W: Wintec, A: AData, P: Patriot, Y: PNY. Some graphs are plotted with a discontinuous y-axis to preserve clarity of the figure in presence of outliers like Kingston.

vice or to provide proactive notifications. Our benchmark consists of the following set of apps in auto sync mode: Twitter, books, contacts, Gmail, Picasa, and calendar, and a set of active widgets: Pulse, news, weather, YouTube, calendar, Facebook, Market, and Twitter.

For many of the above benchmarks (*e.g.*, Facebook, Email, Pulse, Background), the actual contents and amount of data can vary across runs; we measure the total amount of data transferred and normalize the results per Megabyte. We also repeat the experiment several times to measure variations; for multiple iterations, the local application cache is deleted following each run.

4 Performance Evaluation

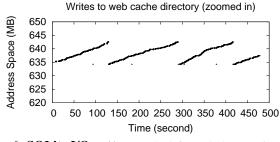
In this section we present detailed measurement results for application runtime performance, application launch times, concurrent app execution, and CPU consumption.

4.1 Application Runtime Performance

The first set of experiments compare the performance of WebBench on internal flash and the eight SD cards described earlier. Figure 4 shows the runtime of WebBench for WiFi and USB reverse tethering.

Surprisingly, even with WiFi, we notice a 187% performance difference between the internal flash and RiData; for Kingston, the difference was a whooping 2040%. To ensure that the Kingston results were not due to a defective device, we repeated the experiments with two more new Kingston cards from two different speed classes; we found the results to be similarly poor. Here onwards, so as to not rely on Kingston alone when making a claim about application performance, we mention the difference both with the second-worst and worst performing card for any given experiment.

As expected, the faster the network (USB RT) the



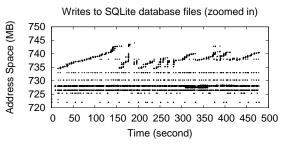
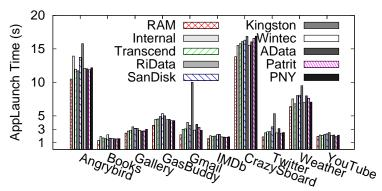


Figure 6: **SQLite I/O pattern.** The left graph shows write I/O to the webcache directory contents on /data, on right are writes to SQLite database files; reads are comparatively less and omitted from presentation.



App	R	W	Rx	Tx
AngryBird	20.69	0.04	4.09	4.44
SnowBoard	20.92	0.02	1.87	0.53
Weather	8.72	0.07	16.11	2.56
Imdb	2.71	0.00	0.08	0.00
Books	2.98	0.00	0.00	0.00
Gallery	1.88	0.00	0.00	0.00
Gmail	3.20	0.05	3.00	0.93
GasBuddy	7.47	0.00	2.28	0.80
Twitter	4.62	0.06	5.63	1.61
YouTube	2.06	0.00	65.47	4.83

Figure 7: **Application Launch.** Launch times (secs) for several popular apps on 8 SD cards, internal flash, and a memory-backed RAMdisk.

Table 6: **App Launch Summary.** Total data (MB) read and written to storage and transferred over the network for the set of apps launched.

higher the impact of storage: 222% difference between internal and RiData, 2450% for Kingston. We find a similar trend for several popular apps; Figure 5 shows the results over WiFi for AppInstall, email, Google Maps, Facebook, RLBench, and Pulse. Since the phenomenon of storage and application performance correlation is clearly identifiable with existing WiFi networks, we hereafter omit results for the USB network. The difference between the best and worst case performance varies from 195% (225%) for AppInstall, 80% (1670%) for email, 60% (660%) for Maps, 80% (575%) for Facebook, 130% (2210%) for RLBench, and 97% (168%) for Pulse; Kingston numbers are shown in parentheses.

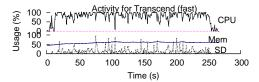
To better understand why storage affects application performance, we present in Table 5 presents a breakdown of the I/O activity during various workload runs. Amount of reads is less than writes for all workloads. In the case of WebBench roughly 1.3 times more data is written sequentially than randomly. Since the difference between sequential and random performance is at least a factor of 3 for all SD cards (see Table 3), the time to complete the random writes dominates; the same holds true for the other applications in the table. Although not shown in the table, the /data partition receives most of the I/O, with only a few reads going to the /system partition.

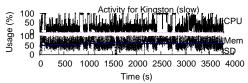
The disparity between sequential and random write performance is inherent with flash-based storage; our evaluation results suggest this to be one of the primary reasons behind the slower performance. However, this still doesn't explain the presence of the random writes and overwrites even for seemingly sequential application needs. In order to understand this we take a closer look at the applications and their usage of Android storage.

The storage schema used by the browser application consists of the cache as the unstructured web cache storing image and media files and two SQLite database files; webview.db is a database for application settings and preferences and webviewCache.db stores an index to manage the web cache. The database files are much smaller in size compared to the cache; in our setup, the cache consisted of 315 files totaling 6MB whereas the database files were 34KB and 137KB for webview.db and webview-Cache.db respectively. Figure 6 shows the write pattern to the web cache directory and the SQLite database files; web cache writes are mostly sequential with reuse of the same address space over time; SQLite exhibits a high degree of random writes and updates to the same block addresses. Since by default the database writes are synchronous, each write causes a (often unnecessary) delay.

4.2 Application Launch

Application launch is an important performance metric [47], especially for mobile users. Figure 7 shows the time taken to launch a number of Android applications on the various flash storage devices; Table 6 lists those apps along with a summary of disk I/O reads and writes, and





Card	Fast	Slow
Idle	1.5	0.7
ioWait	1.6	232.7
Active	20.8	133.3
Total	23.9	366.7

Figure 9: **Storage and CPU activity for WebBench on** *fast* **and** *slow* **SD cards.** The graph on the left shows instantaneous CPU utilization, memory consumption, and storage busyness during the course of a WebBench run on the fast Transcend card; the graph on the right repeats the *same* experiment for the slow Kingston, taking considerably longer to finish. Table summarizes the aggregate CPU ticks (in thousands) used for WebBench; compare the active counts for fast and slow.

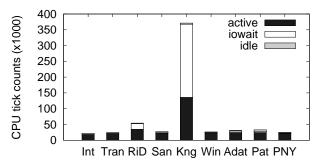


Figure 8: **Aggregate CPU for WebBench.** Stacked bar shows active, idle, and ioWait times on Nexus One; ioWait correlates with runtimes (Fig 4). Even active times vary across devices showing that some devices burn more CPU for same work!

data transferred over the network during the launch. Most apps take a few seconds to launch, with games taking upwards of 10 seconds. Larger apps (e.g., games) tend to take a noticeable amount of time to launch, contrary to the target of "significantly less than 1 second to launch a new app" [31]. As seen in Figure 7, barring a few exceptions, the launch time varies between about 10% (for the Snowboard game) to 40% (for the Weather app); Twitter (120%) and Gmail (250%) showed the most variation.

In order to ascertain the upper bound of launch time improvement through storage, we placed *all* application data on a RAMdisk; the test is conducted with the PNY card storing the /system, /sdcard, /cache partitions and the /data partition mounted with tmpfs. To remove the effects of reading from /system and /sdcard, we warm the buffer cache; we verify the same by tracking all I/O to the flash storage. Launch times do not significantly change even when all data is being read from memory. Storage is likely not a significant contributor to app launch performance; research to speed up launch will perhaps benefit by focusing on other sources of delay such as application think time.

4.3 Concurrent Applications

Figure 10 shows I/O activity for a 7200 second run of the Background workload; during the period, the phone received about 1.6 MB of data over the network. Interestingly, the amount of data written to storage in the same period is 30 MB (a factor of roughly 20); the majority

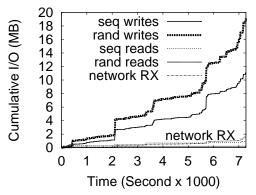


Figure 10: **Background I/O pattern.** Breakdown of I/O issued by Background apps in 2 hours.

of writes are for updating application-specific data and indices to the SQLite databases. Although the storage throughput requirement is quite low, the additional random writes can cause latency spikes for foreground applications (not shown). With the Android development team's desire to minimize application switch time and provide the appearance of "all applications running all of the time" [31] (see section: "When does an application 'stop'?") for mobile devices, handling concurrent applications and their I/O demands can be an increasingly important challenge in the future.

4.4 CPU Consumption

Figure 8 shows the breakdown of CPU utilization for WebBench; the stacked bar chart shows the CPU tick counts during active, idle, and ioWait periods (a "tick" corresponds to 10ms on our phone); Figure 9 shows the CPU utilization and I/O busyness for the same experiment for two SD cards: a fast Transcend, and a slow Kingston. Since the non-idle, non-ioWait CPU consumption includes not only the contribution of the benchmark but also all background activities, we also measured CPU consumption for background activities alone (to subtract from the total). Note that this is unlike the set of background activities discussed in Section §3.3 as we turned off automatic syncing and active widgets; we find that the share of CPU consumption due to background tasks is less than 1% of the total.

The graphs reveal the interesting phenomenon that ag-

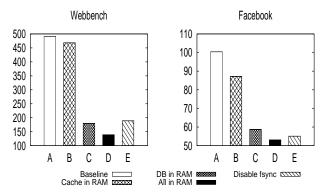


Figure 11: **What-If Performance Analysis.** Experiments were conducted for WebBench (left) and Facebook (right); data stored in memory using a RAMdisk and RiData card as the flash backing store where needed (*e.g.*, for baseline). Y-axis is Time in seconds; Solutions **A:** Baseline, **B:** Cache in RAM, **C:** DB in RAM, **D:** All in RAM, **E:** Disable Sync.

gregate CPU consumed for the same benchmark increases with a slower storage device (by just looking at the "active" component). This points to the fact that storage has an indirect impact on energy consumption by burning more CPU. Ideally, one would expect a fixed amount of CPU to be consumed for the same amount of work; since the results show CPU consumption to be disproportional to the amount of work, we hypothesize it being due to deficiencies in either the network subsystem, the storage subsystem, or both. We need to investigate this matter further to identify the root causes.

Slower storage also increases energy consumption in other indirect ways; for example, keeping the LCD screen turned on longer while performing interactive tasks, keeping the WiFi radio busy longer, and preventing the phone from going to a low-power mode sooner.

5 Pilot Solutions

We present potential improvements in application performance through storage system modifications. We start with a what-if analysis to provide the envelope of performance gains and then present a set of pilot solutions.

5.1 What-If Analysis

The detailed analysis of storage performance gave insights into the performance problems faced by applications, but before proposing actual solutions we wanted to understand the scope for potential improvements. We performed a set of *what-if* analyses to obtain the upper bounds on performance gains that could be achieved, for example, by storing all data in memory. For comparison sake, we performed experiments with both memory as the backing store (using RAMdisk) and SD cards as the backing store; in the different analysis experiments we placed different kinds of data on the RAMdisk, for example, the

cache, or the database files. Figure 11 compares the relative benefits of the various approaches, as measured for the WebBench and Facebook workloads for the RiData card and a RAMdisk; the trends for the other SD cards were similar, although the actual gains were of course different with every card.

Placing the entire "cache" folder on RAM (bars B) does improve performance, but not by much (*i.e.*, 5% for WebBench and 15% for Facebook). Placing the SQLite database on RAM (bars C) however improves performance by factors of three and two for WebBench and Facebook respectively; placing both the cache and the database on RAM (bars D) does not provide significant additional benefit. Transforming the cache and database writes to be asynchronous (bars E) recoups most of the performance and performs comparably to the SQLite on RAM solution.

The performance evaluation in the previous section and the what-if analysis lead to the following conclusions: First, the key bottleneck is the "wimpy" storage prevalent today on mobile devices; even while the internal flash and the SD cards are increasingly being used for desktop like-workloads, their performance is significantly worse than storage media on laptops and desktops. Second, the Android OS exacerbates the poor storage performance through its choice of interfaces; the synchronous SQLite interface primarily geared for ease of application development is being used by applications that are perhaps better off with more light-weight consistency solutions. Third, the SQLite write traffic itself is quite random with plenty of synchronous overwrites to the flash storage causing further slowdown. Finally, apps use the Android interfaces oblivious to performance. A particularly striking example is the heavy-handed management of application caches through SQLite; the web browser writes a cache map to SQLite significantly slowing down the cache writes.

We implement and evaluate a set of pilot solutions to show the potential for improving user experience through improvements in the Android storage system; while not rigorous enough to serve as deployable solutions, these can evolve into robust and detailed solutions in the future. We classify the solution space into four categories:

- Better storage media for mobile devices to provide baseline improvements
- Firmware and device drivers to effectively utilize existing and upcoming storage devices
- Enhancements to mobile OS to avoid the storage bottlenecks and provide new functionality
- Application-level changes to judiciously use the supplied storage interfaces

Figure 12 shows the improvements through the pilot solutions for WebBench and Facebook using Kingston and RiData; as with the what-if analysis, trends for other SD

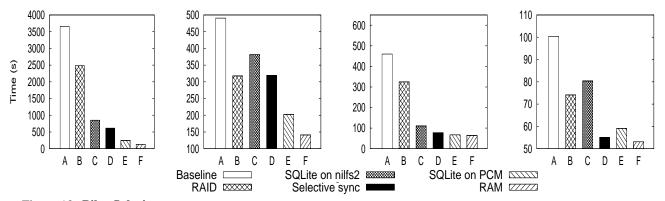


Figure 12: **Pilot Solutions.** Runtime results for WebBench (leftmost two) and Facebook (rightmost two) for the Kingston and RiData cards; y-axis is Time in seconds. Solutions **A:** Baseline, **B:** RAID over SD, **C:** SQLite on Nilfs2, **D:** Selective Sync, **E:** SQLite on PCM, **F:** All in RAM.

cards were similar but actual gains varied. Bars A in Figure 12 represent the baseline performance, while bars F are meant to represent an upper bound on performance with all data stored in RAM.

5.2 Storage Devices Not Wimpy Anymore

An obvious solution is to improve the performance of the storage device, i.e., using better flash storage or a faster non-volatile memory such as PCM. Indeed, flash fabrication technology itself is improving at a fair pace; scaling trends project flash to double in capacity every two years until the year 2016 [45]. However, when it comes to performance, cost pressures in the consumer market are driving manufacturers to move away from the more reliable, higher performing SLC flash to the less reliable, lower performing MLC or TLC flash; this makes it harder to rely solely on improvements due to flash scaling. Our findings reveal that performance of a relatively small fraction of I/O traffic is responsible for a large fraction of overall application performance. A more efficient solution is thus to use the faster storage media as a persistent write buffer for the performance-sensitive I/O traffic: a small amount of PCM to buffer writes issued by the SQLite database can improve the performance.

We built a simple PCM emulator for Android to evaluate our solution; the emulator is implemented as a pseudo block-device based on the timing specifications from recent work [28], using memory as the backing store. The PCM buffer can be used as staging area for all writes or as the final location for the SQLite databases; our emulator can be configured with a small number of device-specific parameters. Figure 12 (bars E) show the performance improvements by using a small amount (16 MB) of PCM; in this experiment, PCM is used as the final location for only the database files.

An alternative approach, as envisioned by Pocket Cloudlets [51], is to rely on substantial augmentation of existing flash storage capabilities on mobile devices

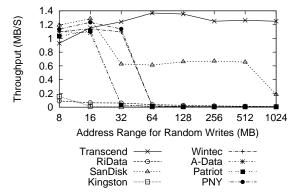


Figure 13: **Explanation of RAID Speedup.** Variation in throughput for SD cards with increasing write address range.

and/or full replacement of flash with PCM or STT-MRAM [43]. In reality, storage-class memory may be placed in different forms on the mobile system, for example, on the CPU-memory bus, or as backing store for the virtual memory. Our intent here was two-fold (a) understand the approximate benefits of using such a persistent buffer, and (b) demonstrate that even with a relatively small amount of PCM, significant gains can be made by judiciously storing performance-critical data; a deployed solution can certainly incorporate PCM in the storage hierarchy in better ways.

5.3 RAID over SD

Another solution is to leverage the I/O parallelism already existent on most phones: an internal flash drive and an external SD card. We built a simple software RAID driver for Android with I/O striped to the two devices (RAID-0) in 4 KB blocks. Note that a deployable solution will require more effort: (a) it would need to handle storage devices of potentially differing speeds (b) handle accidental removal of the external SD card.

While for some SD cards we obtained the expected improvements as in Figure 12 (bars B), *i.e.*, greater than 1X

and less than 2X, for others we obtained a speedup greater than 2X (not shown); we suspected that this could be due to the idiosyncrasies of the FTL on the card. As many consumer flash devices employ the log-block wear-leveling scheme [48], their performance is sensitive to the write footprint; a reduction in the amount of random writes reduces the overhead of the garbage collection, improving the performance.

To verify our hypothesis, we performed another experiment. Figure 13 shows the throughput obtained for an increasing address range with random writes; the I/O size is 4KB and number of requests is 2048, totaling 8 MB of writes. In order to minimize the effects of FTL state being carried forward from the previous experiment, we sequentially write 1 GB of data before every run.

For Kingston, Wintec, A-Data, Patriot, and PNY, as the address range increases, the throughput drops significantly and then stabilizes at the low level; for RiData, throughput drops but not as sharply, while for Transcend the throughput remains consistently high (we do not have an explanation for the slight increase, multiple measurements gave similar results). Sandisk exhibits more than one regime change, dropping first around the 32 MB mark and then around the 1024 MB mark.

To explain our surprising performance improvements, in a log-block FTL, a small number of physical blocks are available for use as *log blocks* to stage an updated block; a one-to-one correspondence exists between logical and physical blocks. Since the amount of data written to one disk in a 2-disk RAID-0 array is roughly half of the total, the disk write footprint reduces and block address range shrinks; the RAID scheme simply pushes the operating regime of an SD card towards the left, and depending on the actual footprint, provides super-linear speedup! While we came across this performance variation in course of our RAID experiments, the implications are more generic; one can design other solutions centered around the compaction of the write address range.

5.4 Using a Log-structured File System

Log-structured file systems provide good performance for random writes [58]; another solution to alleviate the effects of the random writes is thus to place the database files on a log-structured file system. We used the Nilfs2 [50] file system on Android since it works with block devices; we created a separate partition on the phone's flash storage to store the entire SQLite database. Figure 12 (bars C) show the benefits of log-structuring; SQLite on Nilfs2 improves the performance of WebBench and Facebook by more than a factor of 4 for Kingston, and over 20% for RiData.

5.5 Application Modifications

Finally, several solutions are possible if one is able to modify either the SQLite interface or the applications themselves. We demonstrate the benefits of such techniques with a simple modification to SQLite: providing the capability to perform *selective* sync operations based on application-specific requirements; in our current implementation, we simply turn off sync for the database files that are deemed asynchronous as per our analysis (for example, the WebView database file serving as the index for the web cache). Figure 12 (bars D) compare the benefits of the selective sync operation with other previously proposed solutions, providing noteworthy benefits especially for Facebook.

Another potential technique to improve performance at the application level is through the use of larger transactions, amortizing the overhead of the SQLite sync interface. A careful restructuring of the application programming interface can perhaps lead to significant gains for future apps, but is beyond the scope for this paper; the interface discussion is a classic chicken-and-egg problem in the context of storage systems [54, 63]. Recently a new backend for SQLite has been proposed that uses write-ahead logging [18]; such techniques have the potential to ameliorate the random write bottleneck without requiring changes to the API.

5.6 Summary of Solutions

Through our investigation of the solution space we notice several avenues for further performance improvements in the storage subsystem on mobile devices, and consequently the end-user experience. Our analysis reveals that a small amount of domain or application knowledge can improve performance in a more efficient way; through our pilot solutions we demonstrate the potential benefits of explicit and implicit storage improvements.

Programmers tend to heavily use the general-purpose "all-synchronous" SQLite interface for its ease of use but end up suffering from performance shortcomings. We posit that a *data-oriented* I/O interface would be one that enables the programmer to specify the I/O requirements in terms of its reliability, consistency, and the property of the data, *i.e.*, temporary, permanent, or cache data, without worrying about how its stored underneath. For example, a key-value store specifically for cache data does not need to provide ultra-reliability; a web browser can use the cache key-value store as its web cache in a more performance-efficient manner than SQLite.

6 Related Work

We found little published literature on storage performance for mobile devices. One of the earliest works on storage for mobile computers [33] compares the performance of hard disks and flash storage on an HP Omni-Book; remarkably, many of their general observations are still valid. Datalight [11], provider of data management technologies for mobile and embedded devices to OEMs,

make an observation similar to ours with reference to their proprietary Reliance Nitro file system. According to their website, lack of device performance and responsiveness is one of the important shortcomings of the [Windows] Mobile platforms; OEMs using an optimized software stack can improve performance. Our results also reaffirm some of the recent findings for desktop applications on the Mac OS X [42]: lack of pure sequential access for seemingly sequential application requests, heavy-handed use of synchronization primitives, and the influence of underlying libraries on application I/O.

A recent study of web browsers on smartphones [67] examined the reasons behind slow web browsing performance and found that optimizations centering around compute-intensive operations provide only marginal improvements; instead "resource loading" (e.g., files of various types being fetched from the webserver) contributes most to browser delay. While this work focuses more specifically on the browser and the network, it reaffirms the observation that improvements in the OS and hardware are needed to improve application performance.

Other related work has focused on the implications of network performance on smartphone applications [44] and on the diversity of smartphone usage [35]. Finally, there is extensive work in developing smarter, richer, and more powerful applications for mobile devices, far too much to cite here. We believe the needs of these applications are in turn going to drive the performance requirements expected of hardware devices, including storage, as well as the operating system software.

7 Conclusions

Contrary to conventional wisdom, we find evidence that storage is a significant contributor to application performance on mobile devices; our experiments provide insight into the Android storage stack and reveal its correlation with application performance. Surprisingly, we find that even for an interactive application such as web browsing, storage can affect the performance in non-trivial ways; for I/O intensive applications, the effects can get much more pronounced. With the advent of faster networks and I/O interconnects on the one hand, and a more diverse, powerful set of mobile apps on the other, the performance required from storage is going to increase in the future. We believe the storage system on mobile devices needs a fresh look and we have taken the first steps in this direction.

8 Acknowledgements

We thank the anonymous FAST reviewers and our shepherd, Raju Rangaswami, for their valuable feedback that improved the presentation of this paper. We thank Akshat Aranya for his assistance in setting up the Android test environment and experimental data analysis. We thank

Kishore Ramachandran for providing several useful discussions and detailed comments on the paper.

References

- [1] Android Debug Bridge (ADB). http://developer.android.com/guide/developing/tools/adb.html.
- [2] Android Developers Website. http://developer. android.com/index.html.
- [3] Android Open Source Project. http://source.android. com/index.html.
- [4] Android WebKit Package. http://developer. android.com/reference/android/webkit/ package-summary.html.
- [5] Block I/O Layer Tracing: blktrace. http://linux.die. net/man/8/blktrace.
- [6] Busybox unix utilities. http://www.busybox.net/ about.html.
- [7] Clockworkmod rom manager and recovery image. http://www.koushikdutta.com/2010/02/ clockwork-recovery-image.html.
- [8] Compete ranking of top 50 web sites for february 2011 reveals familiar dip. http://tinyurl.com/3ubxzbl.
- [9] CrystalDiskMark Benchmark V3.0.1. http:// crystalmark.info/software/CrystalDiskMark/ index-e.html.
- [10] Cyanogenmod. http://wiki.cyanogenmod.com/ index.php?title=What_is_CyanogenMod.
- [11] Datalight: Software for risk-free mobile data. http://www.datalight.com/solutions/linux-flash-file-system/performance-hardware-managed-media.
- [12] Google nexus one. http://en.wikipedia.org/wiki/ Nexus_One.
- [13] Htc desire. http://www.htc.com/www/product/ desire/specification.html.
- [14] HTC EVO Phone. http://www.htc.com/us/products/evo-sprint#tech-specs. Retrieved in Sep 2011.
- [15] LG G2X P999 Phone. http://www.lg.com/us/ products/documents/LG-G2x-Datasheet.pdf. Retrieved in Sep 2011.
- [16] MonkeyRunner for Android Developers. http://developer.android.com/guide/developing/tools/monkeyrunner_concepts.html.
- [17] SD Speed Class/UHS Speed Class. https://www.sdcard. org/consumers/speed_class/.
- [18] SQLite Backend with Write-Ahead Logging. http://www.sqlite.org/draft/releaselog/3_7_0.html.
- [19] Starburst data2sd. http://starburst.droidzone.in/.
- [20] Unrevoked 3: Set your phone free. http://unrevoked.com/ recovery/.
- [21] Usb reverse tethering setup for android 2.2 http://blog.mycila.com/2010/06/reverse-usb-tethering-with-android-22.html.
- [22] Using databases in android: Sqlite. http://developer. android.com/guide/topics/data/data-storage. html#db.
- [23] Motorola Webtop: Release Your Smartphone's True Potential. http://www.motorola.com/Consumers/US-EN/Consumer-Product-and-Services/WEBTOP/Meet-WEBTOP, 2011.
- [24] Alphonso Labs. Pulse News Reader. https://market. android.com/details?id=com.alphonso.pulse& hl=en.
- [25] J. Bickford, H. A. Lagar-Cavilla, A. Varshavsky, V. Ganapathy, and L. Iftode. Security versus energy tradeoffs in host-based mobile malware detection. In MobiSys'11: Proceedings of the 9th International Conference on Mobile Systems, Applications, and Services, page TBD, Bethesda, Maryland, USA, June/July 2011. ACM Press, New York, NY, USA.
- [26] A. Carroll and G. Heiser. An analysis of power consumption in a smartphone. In *Proceedings of the 2010 USENIX conference* on *USENIX annual technical conference*, USENIX ATC'10, pages 21–21, Berkeley, CA, USA, 2010. USENIX Association.
- [27] S. J. Castellucci and I. S. MacKenzie. Gathering text entry metrics on android devices. In *Proceedings of the 2011 Conference on Human Factors in Computing Systems (CHI)*, CHI EA '11, pages 1507–1512, New York, NY, USA, 2011. ACM.

- [28] S. Chen, P. B. Gibbons, and S. Nath. Rethinking database algorithms for phase change memory. In CIDR '11, pages 21–31, Asilomar, CA, 2011.
- [29] B.-G. Chun, S. Ihm, P. Maniatis, M. Naik, and A. Patti. Clonecloud: elastic execution between mobile device and cloud. In *Proceedings of the sixth conference on Computer systems*, EuroSys '11, pages 301–314, New York, NY, USA, 2011. ACM.
- [30] E. Cuervo, A. Balasubramanian, D.-k. Cho, A. Wolman, S. Saroiu, R. Chandra, and P. Bahl. Maui: making smartphones last longer with code offload. In *Proceedings of the 8th international conference on Mobile systems, applications, and services*, MobiSys '10, pages 49–62, New York, NY, USA, 2010. ACM.
- [31] Dianne Hackborn. Multitasking the Android Way. http://android-developers.blogspot.com/2010/04/multitasking-android-way.html, april 2010.
- [32] M. Dietz, S. Shekhar, Y. Pisetsky, A. Shu, and D. S. Wallach. Quire: Lightweight provenance for smart phone operating systems. In 20th USENIX Security Symposium, San Francisco, CA, Aug. 2011.
- [33] F. Douglis, R. Cáceres, M. F. Kaashoek, K. Li, B. Marsh, and J. A. Tauber. Storage alternatives for mobile computers. In OSDI, pages 25–37, 1994.
- [34] W. Enck, P. Gilbert, B.-G. Chun, L. P. Cox, J. Jung, P. McDaniel, and A. N. Sheth. Taintdroid: an information-flow tracking system for realtime privacy monitoring on smartphones. In *Proceedings of the 9th USENIX conference on Operating systems design and implementation*, OSDI'10, pages 1–6, Berkeley, CA, USA, 2010. USENIX Association.
- [35] H. Falaki, R. Mahajan, S. Kandula, D. Lymberopoulos, R. Govindan, and D. Estrin. Diversity in smartphone usage. In *Proceedings of the 8th international conference on Mobile systems, applications, and services*, MobiSys '10, pages 179–194, New York, NY, USA, 2010. ACM.
- [36] J. Flinn and M. Satyanarayanan. Energy-aware adaptation for mobile applications. In *Proceedings of the seventeenth ACM sym*posium on Operating systems principles, SOSP '99, pages 48–63, New York, NY, USA, 1999. ACM.
- [37] J. Flinn, S. Sinnamohideen, N. Tolia, and M. Satyanarayanan. Data Staging on Untrusted Surrogates.
- [38] Gartner. Gartner highlights key predictions for it organizations and users in 2010 and beyond. http://www.gartner.com/it/page.jsp?id=1278413.
- [39] R. Geambasu, J. P. John, S. D. Gribble, T. Kohno, and H. M. Levy. Keypad: an auditing file system for theft-prone devices. In *Proceedings of the sixth conference on Computer systems*, EuroSys '11, pages 1–16, New York, NY, USA, 2011. ACM.
- [40] V. Gundotra and H. Barra. Android: Momentum, Mobile and More at Google I/O. Keynote at Google I/O, May 2011.
- [41] D. Halperin, S. Kandula, J. Padhye, P. Bahl, and D. Wetherall. Augmenting data center networks with multi-gigabit wireless links. In *Proceedings of the ACM SIGCOMM 2011 conference*, SIGCOMM '11, pages 38–49, New York, NY, USA, 2011. ACM.
- [42] T. Harter, C. Dragga, M. Vaughn, A. C. Arpaci-Dusseau, and R. H. Arpaci-Dusseau. A File is Not a File: Understanding the I/O Behavior of Apple Desktop Applications. In SOSP '11, Cascais, Portugal, October 2011.
- [43] Y. Huai. Spin-transfer torque MRAM (STT-MRAM): Challenges and Prospects. AAPPS Bulletin, 18(6):33–40, Dec. 2008.
- [44] J. Huang, Q. Xu, B. Tiwana, Z. M. Mao, M. Zhang, and P. Bahl. Anatomizing application performance differences on smartphones. In Proceedings of the 8th international conference on Mobile systems, applications, and services, MobiSys '10, pages 165–178, New York, NY, USA, 2010. ACM.
- [45] I. T. R. for Semiconductors Working Group. International technology roadmap for semiconductors. Technical report, International Technology Roadmap for Semiconductors, 2009.
- [46] iperf network performance tool. http://sourceforge.net/projects/iperf.
- [47] Y. Joo, J. Ryu, S. Park, and K. G. Shin. Fast: quick application launch on solid-state drives. In *Proceedings of the 9th USENIX* conference on File and Storage Technologies, FAST '11, 2011.
- [48] J. Kim, J. M. Kim, S. Noh, S. L. Min, and Y. Cho. A space-efficient flash translation layer for CompactFlash Systems. *IEEE Transactions on Consumer Electronics*, 48(2):366–375, 2002.

- [49] J. Kistler and M. Satyanarayanan. Disconnected Operation in the Coda File System. ACM Trans. Comput. Syst., 10(1), February 1992
- [50] R. Konishi, Y. Amagai, K. Sato, H. Hifumi, S. Kihara, and S. Moriai. The linux implementation of a log-structured file system. SIGOPS Oper. Syst. Rev., 40(3):102–107, 2006.
- [51] E. Koukoumidis, D. Lymberopoulos, K. Strauss, J. Liu, and D. Burger. Pocket cloudlets. In *Proceedings of the sixteenth in*ternational conference on Architectural support for programming languages and operating systems, ASPLOS '11, pages 171–184, New York, NY, USA, 2011. ACM.
- [52] C. Manning. YAFFS: Yet Another Flash File System. http://www.alephl.co.uk/yaffs, 2004.
- [53] P. Meroni, E. Pagani, G. P. Rossi, and L. Valerio. An opportunistic platform for android-based mobile devices. In *Proceedings of the* Second International Workshop on Mobile Opportunistic Networking, MobiOpp '10, pages 191–193, New York, NY, USA, 2010. ACM.
- [54] Muthian Sivathanu and Vijayan Prabhakaran and Florentina I. Popovici and Timothy E. Denehy and Andrea C. Arpaci-Dusseau and Remzi H. Arpaci-Dusseau. Semantically-Smart Disk Systems. In Proceedings of the 2nd USENIX Symposium on File and Storage Technologies (FAST '03), pages 73–88, 2003.
- [55] B. D. Noble, M. Satyanarayanan, D. Narayanan, J. E. Tilton, J. Flinn, and K. R. Walker. Agile application-aware adaptation for mobility. In *Proceedings of the sixteenth ACM symposium on Op*erating systems principles, SOSP '97, pages 276–287, New York, NY, USA, 1997. ACM.
- [56] RedLicense Labs. RL Benchmark: SQLite. https://market. android.com/details?id=com.redlicense. benchmark.sqlite.
- [57] Richard Pentin (Summary). Gartner's mobile predictions. http://ifonlyblog.wordpress.com/2010/01/14/ gartners-mobile-predictions/.
- [58] M. Rosenblum and J. Ousterhout. The Design and Implementation of a Log-Structured File System. ACM Trans. Comput. Syst., 10(1):26–52, Feb. 1992.
- [59] A. Roy, S. M. Rumble, R. Stutsman, P. Levis, D. Mazières, and N. Zeldovich. Energy management in mobile devices with the cinder operating system. In *Proceedings of the sixth conference on Computer systems*, EuroSys '11, pages 139–152, New York, NY, USA, 2011. ACM.
- [60] Samsung Corp. Samsung ships industrys first multi-chip package with a pram chip for handsets. http://tinyurl.com/ 4y9bsds.
- [61] M. Satyanarayanan. Mobile computing: the next decade. In Proceedings of the 1st ACM Workshop on Mobile Cloud Computing & Services: Social Networks and Beyond, MCS '10, pages 5:1–5:6, New York, NY, USA, 2010. ACM.
- [62] M. Satyanarayanan, P. Bahl, R. Caceres, and N. Davies. The case for vm-based cloudlets in mobile computing. *IEEE Perva*sive Computing, 8:14–23, October 2009.
- [63] S. W. Schlosser and G. R. Ganger. MEMS-based storage devices and standard disk interfaces: A square peg in a round hole? pages 87–100.
- [64] Ted Tso. Android will be using ext4 starting with Gingerbread. http://www.linuxfoundation. org/news-media/blogs/browse/2010/12/ android-will-be-using-ext4-starting-gingerbread, Dec. 2010.
- [65] N. Tolia, J. Harkes, M. Kozuch, and M. Satyanarayanan. Integrating Portable and Distributed Storage. In *Proceedings of the 3rd USENIX Symposium on File and Storage Technologies (FAST '04)*, pages 227–238, San Francisco, California, April 2004.
- [66] K. Veeraraghavan, J. Flinn, E. B. Nightingale, and B. Noble. qufiles: the right file at the right time. In *Proceedings of the 8th USENIX conference on File and storage technologies*, FAST'10, Berkeley, CA, USA, 2010. USENIX Association.
- [67] Z. Wang, F. X. Lin, and L. Zhong. Why are Web Browsers Slow on Smartphones? In ACM HotMobile '11, March 2011.
- [68] WG802.11 Wireless LAN Working Group. IEEE STAN-DARD 802.11n-2009. http://standards.ieee.org/ findstds/standard/802.11n-2009.html.