# Fundamentals of Computer Systems Caches

Stephen A. Edwards

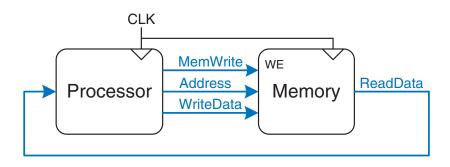
**Columbia University** 

Summer 2017

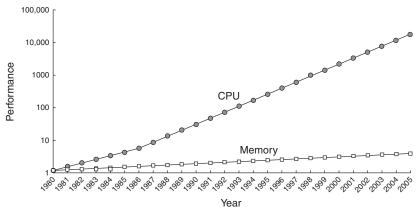
Illustrations Copyright © 2007 Elsevier

### **Computer Systems**

Performance depends on which is slowest: the processor or the memory system



### Memory Speeds Haven't Kept Up



Our single-cycle memory assumption has been wrong since 1980.

Hennessy and Patterson. Computer Architecture: A Quantitative Approach. 3rd ed., Morgan Kaufmann, 2003.

### **Your Choice of Memories**

	Fast	Cheap	Large
On-Chip SRAM	V	V	
Commodity DRAM		•	•
Supercomputer	~		~


# Memory Hierarchy

Fundmental trick to making a big memory appear fast

Technology	Cost (\$/Gb)	Access Time (ns)	Density (Gb/cm2)
SRAM	30 000	0.5	0.00025
DRAM	10	100	1 – 16
Flash	2	300*	8 – 32
Hard Disk	0.1	10 000 000	500 – 2000

<sup>\*</sup>Read speed; writing much, much slower

# A Modern Memory Hierarchy



AMD Phenom 9600 Quad-core 2.3 GHz 1.1–1.25 V 95 W 65 nm

#### A desktop machine:

Level	Size	Tech.
L1 Instruction*	* 64 K	SRAM
L1 Data*	64 K	SRAM
L2*	512 K	SRAM
L3	2 MB	SRAM
Memory	4 GB	DRAM
Disk	500 GB	Magnetic

<sup>\*</sup>per core

### **Temporal Locality**

#### FIRST BOOK

#### DEFINITIONS.


- 1 A point is that which is without parts.
- A line is length without breadth.
   I he extremities of a line are points.
- 4. A right line, is that which lies evenly between its extremities.
- 5. A superficies, is that which has only length and breadth.
- 6. The boundings of a superficies are lines.
- 7. A plane superficies, is that which lies evenly between its extreme right lines.
- 8. A rectilineal angle, is the inclination of two right lines to each other, which touch, but do not form one straight line.
- An angle is designated either by one letter at the vertex; or three, of which the middle one is at the vertex, the remaining two any place on the legs.
- 9. The legs of an angle, are the lines which make the angle.
- 10. The vertex of an angle is the point in which the legs mutually touch each other.

What path do your eyes take when you read this?

Did you look at the drawings more than once?

Euclid's Elements

### **Spatial Locality**



If you need something, you may also need something nearby

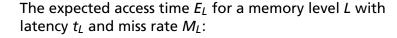
# **Memory Performance**

Hit: Data is found in the level of memory hierarchy

Miss: Data not found; will look in next level

$$Hit Rate = \frac{Number of hits}{Number of accesses}$$

Miss Rate = 
$$\frac{\text{Number of misses}}{\text{Number of accesses}}$$



$$E_L = t_L + M_L \cdot E_{L+1}$$



# **Memory Performance Example**

Two-level hierarchy: Cache and main memory Program executes 1000 loads & stores 750 of these are found in the cache What's the cache hit and miss rate?

### **Memory Performance Example**

Two-level hierarchy: Cache and main memory Program executes 1000 loads & stores 750 of these are found in the cache What's the cache hit and miss rate?

Hit Rate = 
$$\frac{750}{1000}$$
 = 75%  
Miss Rate = 1 – 0.75 = 25%

If the cache takes 1 cycle and the main memory 100, What's the expected access time?

### **Memory Performance Example**

Two-level hierarchy: Cache and main memory
Program executes 1000 loads & stores
750 of these are found in the cache
What's the cache hit and miss rate?

Hit Rate = 
$$\frac{750}{1000}$$
 = 75%  
Miss Rate = 1 – 0.75 = 25%

 $E_0 = t_0 + M_0 \cdot E_1 = 1 + 0.25 \cdot 100 = 26$  cycles

If the cache takes 1 cycle and the main memory 100, What's the expected access time? Expected access time of main memory:  $E_1 = 100$  cycles Access time for the cache:  $t_0 = 1$  cycle Cache miss rate:  $M_0 = 0.25$ 

#### Cache

Highest levels of memory hierarchy

Fast: level 1 typically 1 cycle access time

With luck, supplies most data

Cache design questions:

What data does it hold? Recently accessed

How is data found? Simple address hash

What data is replaced? Often the oldest

### What Data is Held in the Cache?

Ideal cache: always correctly guesses what you want before you want it.

Real cache: never that smart

#### Caches Exploit

#### Temporal Locality

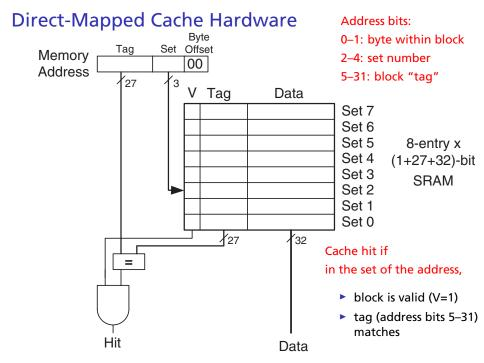
Copy newly accessed data into cache, replacing oldest if necessary

#### **Spatial Locality**

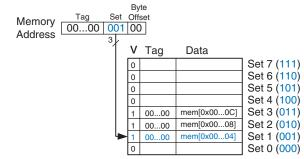
Copy nearby data into the cache at the same time

Specifically, always read and write a block at a time (e.g., 64 bytes), never a single byte.

#### A Direct-Mapped Cache This simple cache has Address Data 8 sets 11...11111100 mem[0xFFFFFFC] 11...11111000 mem[0xFFFFFF8] 1 block per set 11 11110100 mem[0xFFFFFFF4] 4 bytes per block 11 11110000 mem[0xFFFFFF0] 11...11101100 mem[0xFFFFFEC] To simplify answering 11...11101000 mem[0xFFFFFE8] "is this memory in the 11 11100100 mem[0xFFFFFE4] cache?," each byte is 11 11100000 mem[0xFFFFFE0] mapped to exactly one set. 00 00100100 mem[0x00000024] 00 00100000 mem[0x00000020] 00...00011100 mem[0x0000001C] Set 7 (111) mem[0x00000018] 00...00011000 Set 6 (110) 00 00010100 mem[0x00000014] Set 5 (101) 00 00010000 mem[0x00000010] Set 4 (100) mem[0x0000000C] Set 3 (011) 00...00001100 00...00001000 mem[0x00000008] Set 2 (010) 00 00000100 mem[0x00000004] Set 1 (001) 00 0000000 mem[0x00000000] Set 0 (000) 23-Word Cache 2<sup>30</sup>-Word Main Memory



### **Direct-Mapped Cache Behavior**



11: beq \$t0, \$0, done
 lw \$t1, 0x4(\$0)
 lw \$t2, 0xC(\$0)
 lw \$t3, 0x8(\$0)
 addiu \$t0, \$t0, -1
 j 11
done:

\$t0, 5

A dumb loop:

repeat 5 times

load from 0x4;

load from 0xC:

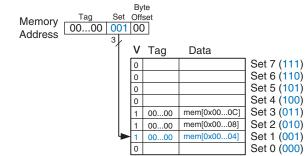
load from 0x8.

li

Assuming the cache starts empty, what's the miss rate?

Cache when reading 0x4 last time

### **Direct-Mapped Cache Behavior**



A dumb loop:

repeat 5 times

load from 0x4;

load from 0xC:

load from 0x8.

done:

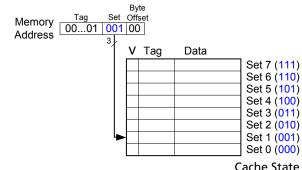
Assuming the cache starts empty, what's the miss rate?

Cache when reading 0x4 last time

4 C 8 4 C 8

3/15 = 0.2 = 20%

### **Direct-Mapped Cache: Conflict**



li \$t0, 5
l1: beq \$t0, \$0, done
lw \$t1, 0x4(\$0)
lw \$t2, 0x24(\$0)
addiu \$t0, \$t0, -1
j l1
done:

A dumber loop:

repeat 5 times

load from 0x4:

load from 0x24

Assuming the cache starts empty, what's the miss rate?

These are conflict misses

### Direct-Mapped Cache: Conflict

A dumber loop:

repeat 5 times

load from 0x4:

load from 0x24

\$t0, 5

addiu \$t0, \$t0, -1

11

lί

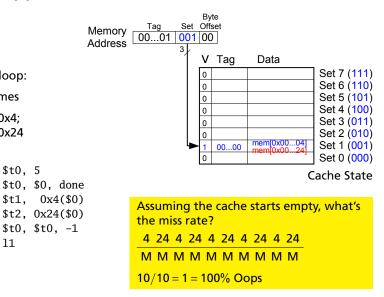
٦w

i

done:

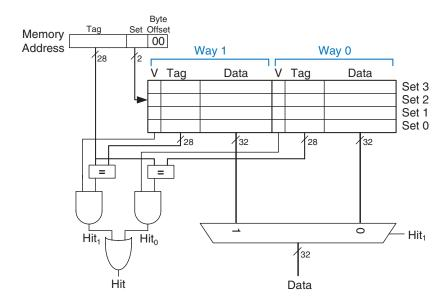
lw

l1: bea



These are conflict misses

### No Way! Yes Way! 2-Way Set Associative Cache



### 2-Way Set Associative Behavior

```
li $t0, 5

l1: beq $t0, $0, done
 lw $t1, 0x4($0)
 lw $t2, 0x24($0)
 addiu $t0, $t0, -1
 j l1

done:
```

```
Assuming the cache starts empty, what's the miss rate?

4 24 4 24 4 24 4 24 4 24

M M H H H H H H H H

2/10 = 0.2 = 20%
```

#### Associativity reduces conflict misses

Way 1				V		
٧	Tag	Data	٧	Tag	Data	_
0			0			Set 3
0			0			Set 2
1	0000	mem[0x0024]	1	0010	mem[0x0004]	Set 1
0			0			Set 0

### An Eight-way Fully Associative Cache

Way 7	Way 6	Way 5	Way 4	Way 3	Way 2	Way 1	Way 0
V Tag Data	V Tag Dat	a V Tag Data	V Tag Data				

No conflict misses: only compulsory or capacity misses

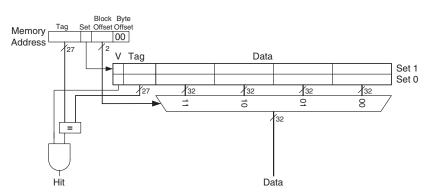
Either very expensive or slow because of all the associativity

### **Exploiting Spatial Locality: Larger Blocks**

0x8000 0009C: Memory Address

		Dioon	2,10
Tag	Set	Offset	Offset
100100	1	11	00
800000 9	(		

Block Byte



2 sets1 block per set (Direct Mapped)4 words per block

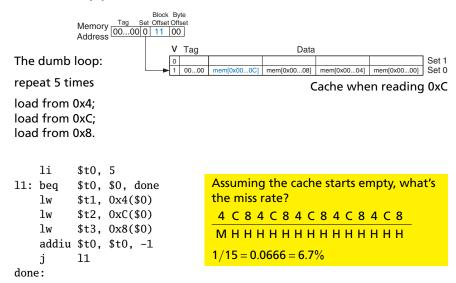
### Direct-Mapped Cache Behavior w/ 4-word block



load from 0x4; load from 0xC; load from 0x8.

Assuming the cache starts empty, what's the miss rate?

### Direct-Mapped Cache Behavior w/ 4-word block



Larger blocks reduce compulsory misses by exploting spatial locality

### The Desktop Machine Revisited



AMD Phenom 9600 Quad-core 2.3 GHz 1.1–1.25 V 95 W 65 nm

### On-chip caches:

Cach	e Size	Sets	Ways	Block
L1I*	64 K	512	2-way	64-byte
L1D*	64 K	512	2-way	64-byte
L2*	512 K	512	16-way	64-byte
L3	2 MB	1024	32-way	64-byte

<sup>\*</sup>per core

Intel On-Chip Caches

 Chip	Year Freq. L1		L2		
 -		(MHz)	Data	Instr	
80386	1985	16–25	off-cl	nip	none
80486	1989	25–100	8K uni	fied	off-chip
Pentium	1993	60–300	8K	8K	off-chip
Pentium Pro	1995	150–200	8K	8K	256K–1M (MCM)
Pentium II	1997	233–450	16K	16K	256K–512K (Cartridge)
Pentium III	1999	450–1400	16K	16K	256K-512K
Pentium 4	2001	1400–3730		12k op ace cache	256K–2M
Pentium M	2003	900–2130	32K	32K	1M-2M
Core 2 Duo	2005	1500–3000	32K per core	32K per core	2M-6M