Review for the Final

Stephen A. Edwards

Columbia University

Summer 2016



Table of Contents I

The Final

Structure of a Compiler

Scanning

Languages and Regular Expressions NFAs

Translating REs into NFAs

Building a DFA from an NFA: Subset Construction

Parsing

Resolving Ambiguity
Rightmost and Reverse-Rightmost Derivations
Building the LR(0) Automaton
Building an SLR Parsing Table
Shift/Reduce Parsing

Table of Contents II

Types and Static Semantics

Static Semantic Analysis Scope Applicative vs. Normal-Order Evaluation

Runtime Environments

Storage Classes and Memory Layout
The Stack and Activation Records
In-Memory Layout Issues
The Heap
Automatic Garbage Collection
Objects and Inheritance
Exceptions

Table of Contents III

Code Generation

Intermediate Representations
Optimization and Basic Blocks
Separate Compilation and Linking

Table of Contents IV

The Lambda Calculus

Lambda Expressions
Beta-reduction
Alpha-conversion
Reduction Order
Normal Form
The Y Combinator

Logic Programming in Prolog

Prolog Execution
The Prolog Environment
Unification
The Searching Algorithm
Prolog as an Imperative Language

The Final

75 minutes

Closed book

One double-sided sheet of notes of your own devising

Comprehensive: Anything discussed in class is fair game, including things from before the midterm

Little, if any, programming

Details of O'Caml/C/C++/Java syntax not required

Broad knowledge of languages discussed

Compiling a Simple Program

```
int gcd(int a, int b)
{
  while (a != b) {
    if (a > b) a -= b;
    else b -= a;
  }
  return a;
}
```

What the Compiler Sees

```
int gcd(int a, int b)
{
  while (a != b) {
    if (a > b) a -= b;
    else b -= a;
  }
  return a;
}
```

```
i n t sp g c d ( i n t sp a , sp i
n t sp b ) nl { nl sp sp w h i l e sp
( a sp ! = sp b ) sp { nl sp sp sp sp i
f sp ( a sp > sp b ) sp a sp - = sp b
; nl sp sp sp sp e l s e sp b sp - = sp
a ; nl sp sp } nl sp sp r e t u r n sp
a ; nl } nl
```

Text file is a sequence of characters

Lexical Analysis Gives Tokens

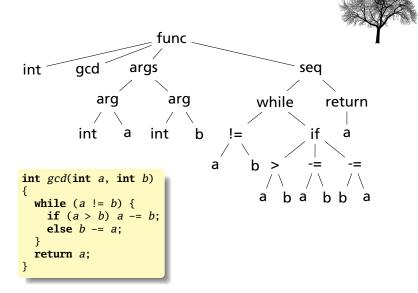
```
int gcd(int a, int b)
{
  while (a != b) {
    if (a > b) a -= b;
    else b -= a;
  }
  return a;
}
```



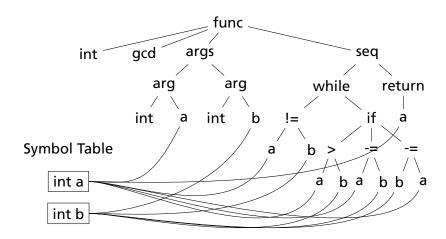
```
while
int
                int
                              int
      gcd
                       a
                if
                                                          else
!=
                                                  b
     b
                         a
                             >
                                 b
                                         a
                 }
                                      }
                    return
h
                              a
         a
```

A stream of tokens. Whitespace, comments removed.

Parsing Gives an Abstract Syntax Tree



Semantic Analysis Resolves Symbols and Checks Types



Translation into 3-Address Code

```
L0: sne $1, a, b
    seq $0, $1, 0
    btrue $0, L1  # while (a != b)
    sl $3, b, a
    seq $2, $3, 0
    btrue $2, L4  # if (a < b)
    sub a, a, b # a -= b
    jmp L5

L4: sub b, b, a # b -= a

L5: jmp L0

L1: ret a
```

```
int gcd(int a, int b)
{
  while (a != b) {
    if (a > b) a -= b;
    else b -= a;
  }
  return a;
}
```

Idealized assembly language w/infinite registers

Generation of 80386 Assembly



```
gcd:
     pushl %ebp
                        # Save BP
     movl %esp,%ebp
     movl 8(%ebp), %eax # Load a from stack
     movl
           12(%ebp),%edx # Load b from stack
.L8:
           %edx,%eax
     cmpl
           .L3
                        # while (a != b)
     je
     jle .L5
                        # if (a < b)
     subl
           %edx,%eax # a -= b
     jmp
           .L8
     subl
           %eax,%edx # b -= a
.L5:
           .L8
     jmp
.L3:
     leave
                        # Restore SP, BP
     ret
```

Describing Tokens

Alphabet: A finite set of symbols

Examples: $\{0, 1\}, \{A, B, C, ..., Z\}, ASCII, Unicode$

String: A finite sequence of symbols from an alphabet

Examples: ϵ (the empty string), Stephen, $\alpha\beta\gamma$

Language: A set of strings over an alphabet

Examples: \emptyset (the empty language), { 1, 11, 111, 1111 }, all English words, strings that start with a letter followed by any sequence of letters and digits

Operations on Languages

```
Let L = \{ \epsilon, \text{ wo } \}, M = \{ \text{ man, men } \}
```

Concatenation: Strings from one followed by the other

 $LM = \{ \text{ man, men, woman, women } \}$

Union: All strings from each language

 $L \cup M = \{\epsilon, \text{ wo, man, men }\}$

Kleene Closure: Zero or more concatenations

 $M^* = \{\epsilon\} \cup M \cup MM \cup MMM \cdots =$

 $\{\epsilon$, man, men, manman, manmen, menman, menmen, manmanman, manmanmen, manmenman, ... $\}$

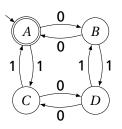
Regular Expressions over an Alphabet Σ

A standard way to express languages for tokens.

- 1. ϵ is a regular expression that denotes $\{\epsilon\}$
- 2. If $a \in \Sigma$, a is an RE that denotes $\{a\}$
- 3. If r and s denote languages L(r) and L(s),
 - ▶ $(r) \mid (s)$ denotes $L(r) \cup L(s)$
 - (r)(s) denotes $\{tu: t \in L(r), u \in L(s)\}$
 - $(r)^*$ denotes $\bigcup_{i=0}^{\infty} L^i$ ($L^0 = \{\epsilon\}$ and $L^i = LL^{i-1}$)

Nondeterministic Finite Automata

"All strings containing an even number of 0's and 1's"



1. Set of states

$$S: \left\{ \begin{array}{c|c} A & B & C & D \end{array} \right\}$$

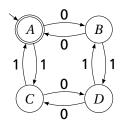
- 2. Set of input symbols Σ : {0,1}
- 3. Transition function $\sigma: S \times \Sigma_{\epsilon} \to 2^S$

state	ϵ	0	1
\overline{A}	Ø	$\{B\}$	{ <i>C</i> }
B	Ø	$\{A\}$	$\{D\}$
C	Ø	$\{D\}$	$\{A\}$
D	Ø	{ <i>C</i> }	$\{B\}$

- **4.** Start state $s_0: (A)$
- 5. Set of accepting states $F: \{ (A) \}$

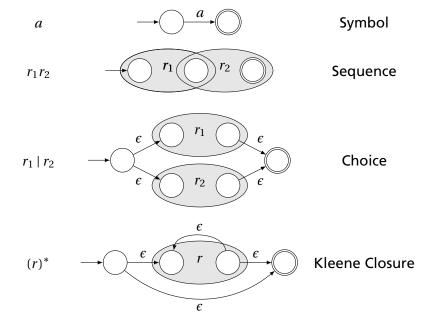
The Language induced by an NFA

An NFA accepts an input string x iff there is a path from the start state to an accepting state that "spells out" x.



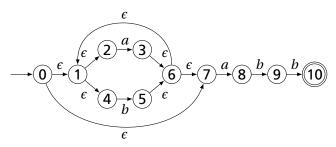
Show that the string "010010" is accepted.

Translating REs into NFAs



Translating REs into NFAs

Example: Translate $(a \mid b)^*abb$ into an NFA. Answer:



Show that the string "aabb" is accepted. Answer:

$$\longrightarrow 0 \xrightarrow{\epsilon} 1 \xrightarrow{\epsilon} 2 \xrightarrow{a} 3 \xrightarrow{\epsilon} 6 \xrightarrow{\epsilon} 7 \xrightarrow{a} 8 \xrightarrow{b} 9 \xrightarrow{b} 10$$

Simulating NFAs

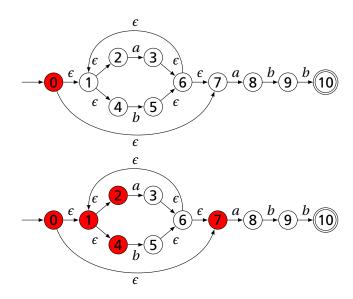
Problem: you must follow the "right" arcs to show that a string is accepted. How do you know which arc is right?

Solution: follow them all and sort it out later.

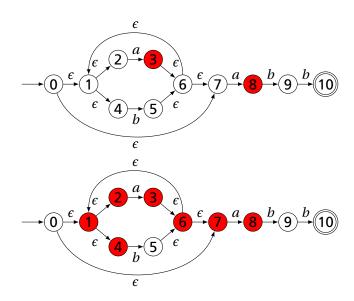
"Two-stack" NFA simulation algorithm:

- 1. Initial states: the ϵ -closure of the start state
- 2. For each character c,
 - New states: follow all transitions labeled c
 - Form the ϵ -closure of the current states
- Accept if any final state is accepting


Simulating an NFA: ·aabb, Start



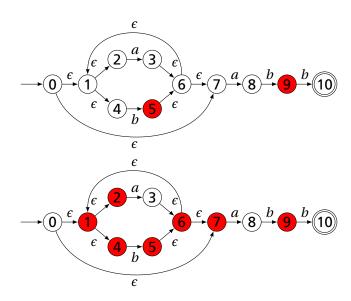
Simulating an NFA: a·abb



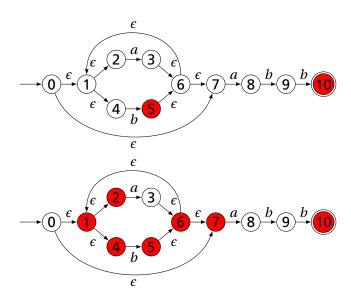
Simulating an NFA: $aa \cdot bb$



Simulating an NFA: $aab \cdot b$



Simulating an NFA: aabb., Done



Deterministic Finite Automata

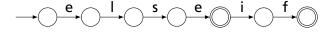
Restricted form of NFAs:

- No state has a transition on ϵ
- ► For each state *s* and symbol *a*, there is at most one edge labeled *a* leaving *s*.

Differs subtly from the definition used in COMS W3261 (Sipser, *Introduction to the Theory of Computation*)

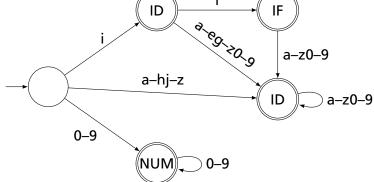
Very easy to check acceptance: simulate by maintaining current state. Accept if you end up on an accepting state. Reject if you end on a non-accepting state or if there is no transition from the current state for the next symbol.

Deterministic Finite Automata



Deterministic Finite Automata

```
{ type token = IF | ID of string | NUM of string }
rule token =
 parse "if"
                                            { IF }
      | ['a'-'z'] ['a'-'z' '0'-'9']* as lit { ID(lit) }
      | ['0'-'9']+
                                     as num { NUM(num) }
                        ID
                             a-eg-20-9
                                             a-z0-9
```

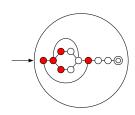


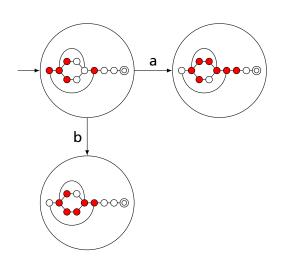
Building a DFA from an NFA

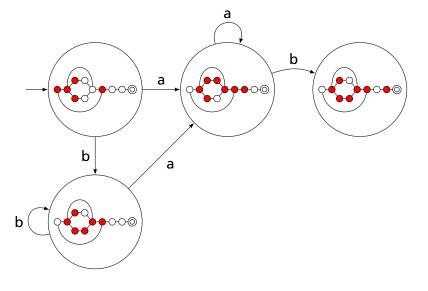
Subset construction algorithm

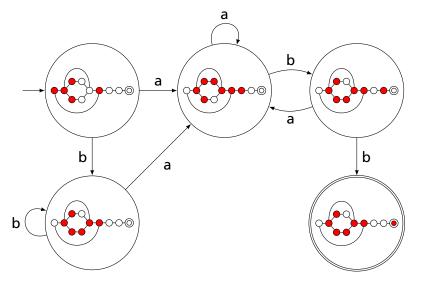
Simulate the NFA for all possible inputs and track the states that appear.

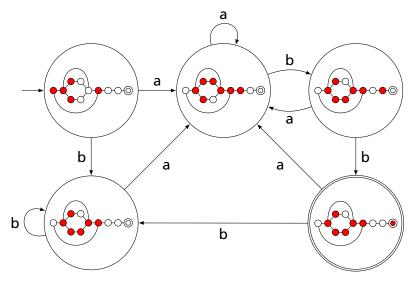
Each unique state during simulation becomes a state in the DFA.



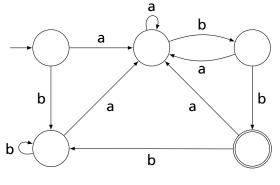








Result of subset construction for $(a \mid b)^*abb$



Is this minimal?

Ambiguous Arithmetic

Ambiguity can be a problem in expressions. Consider parsing

$$3 - 4 * 2 + 5$$

with the grammar

 $e \rightarrow e + e \mid e - e \mid e * e \mid e \mid e \mid N$

Operator Precedence

Defines how "sticky" an operator is.

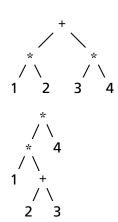
$$1 * 2 + 3 * 4$$

* at higher precedence than +:

$$(1 * 2) + (3 * 4)$$

+ at higher precedence than *:

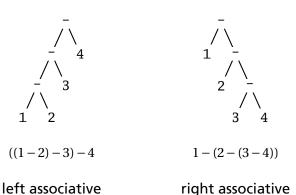
$$1 * (2 + 3) * 4$$



Associativity

Whether to evaluate left-to-right or right-to-left Most operators are left-associative

$$1 - 2 - 3 - 4$$



Fixing Ambiguous Grammars

A grammar specification:

```
expr :
    expr PLUS expr
| expr MINUS expr
| expr TIMES expr
| expr DIVIDE expr
| NUMBER
```

Ambiguous: no precedence or associativity.

Ocamlyacc's complaint: "16 shift/reduce conflicts."

Assigning Precedence Levels

Split into multiple rules, one per level

```
expr : expr PLUS expr
| expr MINUS expr
| term

term : term TIMES term
| term DIVIDE term
| atom

atom : NUMBER
```

Still ambiguous: associativity not defined

Ocamlyacc's complaint: "8 shift/reduce conflicts."

Assigning Associativity

Make one side the next level of precedence

```
expr : expr PLUS term
| expr MINUS term
| term

term : term TIMES atom
| term DIVIDE atom
| atom

atom : NUMBER
```

This is left-associative.

No shift/reduce conflicts.

Rightmost Derivation of Id * Id + Id

```
1: e \rightarrow t + e
2: e \rightarrow t
3: t \rightarrow \text{Id} * t
4: t \rightarrow \text{Id}
\text{Id} * t + \text{Id}
\text{Id} * \text{Id} + \text{Id}
```

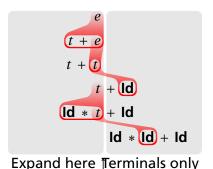
At each step, expand the rightmost nonterminal.

```
"handle": The right side of a production
```

Fun and interesting fact: there is exactly one rightmost expansion if the grammar is unambigious.

Rightmost Derivation: What to Expand

```
1:e \rightarrow t + e
2:e \rightarrow t
3:t \rightarrow \text{Id} * t
4:t \rightarrow \text{Id}
\text{Id} * t + \text{Id}
\text{Id} * \text{Id} + \text{Id}
```



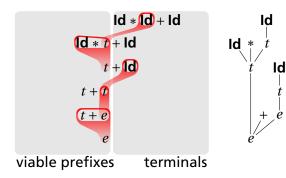
Reverse Rightmost Derivation

```
1: e \rightarrow t + e
2: e \rightarrow t
3: t \rightarrow \mathbf{ld} * t
4: t \rightarrow \mathbf{ld}
```

$$\begin{array}{c}
e \\
t + e \\
t + t
\end{array}$$

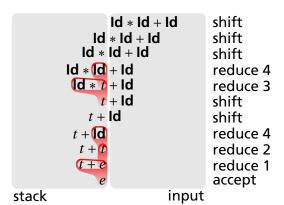
$$\begin{array}{c}
t + \text{Id} \\
\text{Id} * t + \text{Id}
\end{array}$$

$$\begin{array}{c}
\text{Id} * t + \text{Id} \\
\text{Id} * \text{Id} + \text{Id}
\end{array}$$



Shift/Reduce Parsing Using an Oracle

```
1:e \rightarrow t + e
2:e \rightarrow t
3:t \rightarrow \text{Id} * t
4:t \rightarrow \text{Id}
\text{Id} * t + \text{Id}
\text{Id} * (\text{Id}) + \text{Id}
```



Handle Hunting

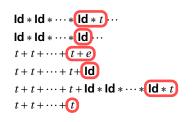
Right Sentential Form: any step in a rightmost derivation **Handle:** in a sentential form, a RHS of a rule that, when rewritten, yields the previous step in a rightmost derivation. The big question in shift/reduce parsing:

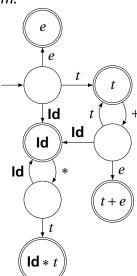
When is there a handle on the top of the stack?

Enumerate all the right-sentential forms and pattern-match against them? *Usually infinite in number, but let's try anyway.*

The Handle-Identifying Automaton

Magical result, due to Knuth: An automaton suffices to locate a handle in a right-sentential form.





Building the Initial State of the LR(0) Automaton

 $1: e \to t + e$ $2: e \to t$

 $3: t \rightarrow \text{Id} * t$

 $4:t\rightarrow \text{Id}$

Key idea: automata identify viable prefixes of right sentential forms. Each state is an equivalence class of possible places in productions.

At the beginning, any viable prefix must be at the beginning of a string expanded from e. We write this condition " $e' \rightarrow \cdot e$ "

Building the Initial State of the LR(0) Automaton

 $e' \to \cdot e$ $e \to \cdot t + e$ $e \to \cdot t$

 $1: e \rightarrow t + e$ $2: e \rightarrow t$ $3: t \rightarrow \mathbf{ld} * t$ $4: t \rightarrow \mathbf{ld}$

Key idea: automata identify viable prefixes of right sentential forms. Each state is an equivalence class of possible places in productions.

At the beginning, any viable prefix must be at the beginning of a string expanded from e. We write this condition " $e' \rightarrow \cdot e$ "

There are two choices for what an e may expand to: t+e and t. So when $e' \rightarrow \cdot e$, $e \rightarrow \cdot t + e$ and $e \rightarrow \cdot t$ are also true, i.e., it must start with a string expanded from t.

Building the Initial State of the LR(0) Automaton

 $1: e \rightarrow t + e$ $2: e \rightarrow t$ $3: t \rightarrow \mathbf{ld} * t$ $4: t \rightarrow \mathbf{ld}$

 $e \rightarrow e$ $e \rightarrow t + e$ $e \rightarrow t$ $t \rightarrow \mathbf{ld} * t$ $t \rightarrow \mathbf{ld}$

Key idea: automata identify viable prefixes of right sentential forms. Each state is an equivalence class of possible places in productions.

At the beginning, any viable prefix must be at the beginning of a string expanded from e. We write this condition " $e' \rightarrow \cdot e$ "

There are two choices for what an e may expand to: t+e and t. So when $e' \rightarrow \cdot e$, $e \rightarrow \cdot t + e$ and $e \rightarrow \cdot t$ are also true, i.e., it must start with a string expanded from t.

Similarly, t must be either $\mathbf{Id} * t$ or \mathbf{Id} , so $t \rightarrow \cdot \mathbf{Id} * t$ and $t \rightarrow \cdot \mathbf{Id}$.

 $e' \rightarrow \cdot e$ $e \rightarrow \cdot t + e$ $\mathbf{50} : e \rightarrow \cdot t$ $t \rightarrow \cdot \mathbf{Id} * t$ $t \rightarrow \cdot \mathbf{Id}$

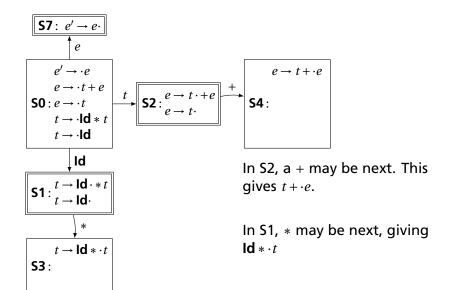
The first state suggests a viable prefix can start as any string derived from e, any string derived from t, or t.

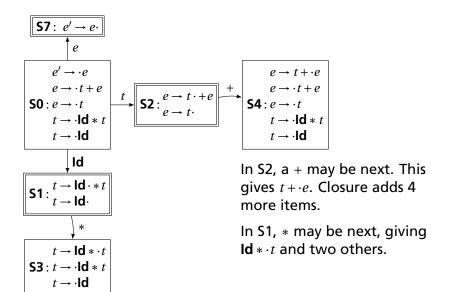
a string derived from e" **S7**: $e' \rightarrow e$ "Just passed a prefix ending in a string derived from t" $S0: e \rightarrow \cdot t$ **S2**: $t \rightarrow \cdot \mathbf{Id} * t$ $t \rightarrow \cdot ld$ ld $t \rightarrow \mathsf{Id} \cdot * t$

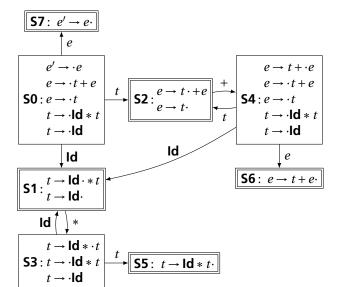
The first state suggests a viable prefix can start as any string derived from e, any string derived from t, or **Id**.

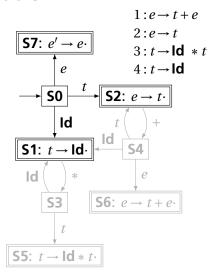
The items for these three states come from advancing the · across each thing, then performing the closure operation (vacuous here).

"Just passed a prefix that ended in an **Id**"



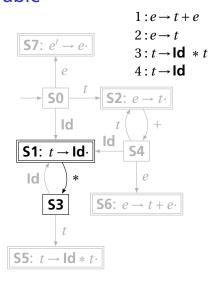






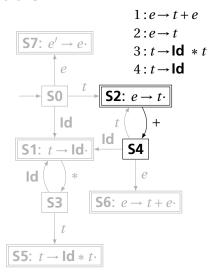
State		Act	ion	Go	to
	Id	+	*	\$ \overline{e}	t
0	s1			7	2

From S0, shift an Id and go to S1; or cross a t and go to S2; or cross an e and go to S7.



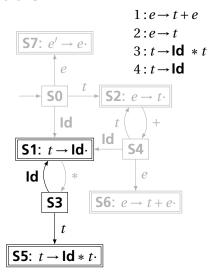
State		Act	ion		Go	oto
	Id	+	*	\$	\overline{e}	t
0	s1				7	2
1		r4	s3	r4		

From S1, shift a * and go to S3; or, if the next input could follow a t, reduce by rule 4. According to rule 1, + could follow t; from rule 2, \$ could.



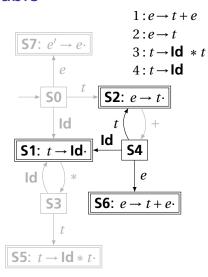
State	Go	oto				
	Id	+	*	\$	\overline{e}	t
0	s1				7	2
1		r4	s3	r4		
2		s4		r2		

From S2, shift a + and go to S4; or, if the next input could follow an e (only the end-of-input \$), reduce by rule 2.



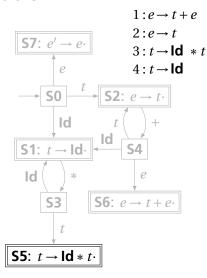
State		Act	ion		Go	Goto	
	Id	+	*	\$	\overline{e}	t	
0	s1				7	2	
1		r4	s3	r4			
2		s4		r2			
3	s1					5	

From S3, shift an **Id** and go to S1; or cross a t and go to S5.



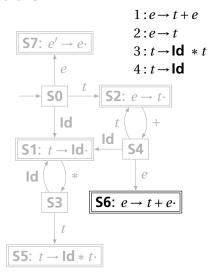
State		Action				oto
	Id	+	*	\$	\overline{e}	t
0	s1				7	2
1		r4	s3	r4		
2		s4		r2		
3	s1					5
4	s1				6	2

From S4, shift an **Id** and go to S1; or cross an *e* or a *t*.



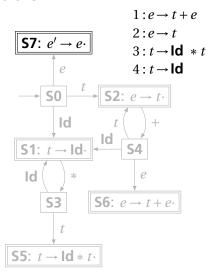
State		Act	tion		Goto	
	Id	+	*	\$	\overline{e}	t
0	s1				7	2
1		r4	s3	r4		
2		s4		r2		
3	s1					5
4	s1				6	2
5		r3		r3		

From S5, reduce using rule 3 if the next symbol could follow a t (again, + and \$).



State		Act	ion		Goto	
	Id	+	*	\$	\overline{e}	t
0	s1				7	2
1		r4 s4	s3	r4		
2		s4		r2		
3	s1					5
4	s1				6	2
5		r3		r3		
6				r1		

From S6, reduce using rule 1 if the next symbol could follow an e (\$ only).



State		Action				
	Id	+	*	\$	\overline{e}	t
0	s1				7	2
1		r4 s4	s3	r4		
2		s4		r2		
3	s1					5 2
4	s1				6	2
5		r3		r3		
6				r1		
7		_		✓		

If, in S7, we just crossed an *e*, accept if we are at the end of the input.

_						
- 1	•	n	\rightarrow	+	_	n

 $2:e \rightarrow t$

 $3: t \rightarrow \text{Id} * t$

 $4:t\rightarrow \mathsf{Id}$

State		Act	ion		Goto	
	Id	+	*	\$	\overline{e}	t
0	s1				7	2
1		r4	s3	r4		
2		r4 s4		r2		
3	s1					5
4	s1				6	5 2
5		r3		r3		
6				r1		
7				\checkmark		

0	Id * Id + Id \$	Shift, goto 1
0	 Id * Id + Id\$	Shift, goto 1

Action

Input

Stack

Look at the state on top of the stack and the next input token.

Find the action (shift, reduce, or error) in the table.

In this case, shift the token onto the stack and mark it with state 1.

 $1: e \rightarrow t + e$

 $2:e \rightarrow t$

 $3: t \rightarrow \text{Id} * t$

 $4:t \rightarrow \mathsf{Id}$

State		Go	oto			
	Id	+	*	\$	\overline{e}	t
0	s1				7	2
1		r4	s3	r4		
2		r4 s4		r2		
3	s1					5 2
4	s1				6	2
5		r3		r3		
6				r1		
7				\checkmark		

Stack	Input	Action
0	Id * Id + Id \$	Shift, goto 1
0 1d	* Id + Id\$	Shift, goto 3

Here, the state is 1, the next symbol is *, so shift and mark it with state 3.

1	:	$e \rightarrow$	t	+	ŧ
2		<i>o</i> —	+		

 $3: t \rightarrow \text{Id} * t$

 $4: t \rightarrow \text{Id}$

State		Action			Go	oto
	Id	+	*	\$	\overline{e}	t
0	s1				7	2
1		r4	s3	r4		
2		s4		r2		
3	s1					5
4	s1				6	2
5		r3		r3		
6				r1		
7				\checkmark		

Stack	Input	Action
0	Id * Id + Id \$	Shift, goto 1
0 Id	* Id + Id\$	Shift, goto 3
0 ld * 3	Id + Id\$	Shift, goto 1
0 Id * Id 1 1 1 1 1 1 1 1 1	+ Id \$	Reduce 4

Here, the state is 1, the next symbol is +. The table says reduce using rule 4.

$1: e \rightarrow t + e$	
$2:e \rightarrow t$	
$3: t \rightarrow \text{Id} * t$	

 $4:t\rightarrow \mathbf{Id}$

State		Act	tion		Go	oto
	Id	+	*	\$	\overline{e}	t
0	s1				7	2
1		r4 s4	s3	r4		
2		s4		r2		
3	s1					5 2
4	s1				6	2
5		r3		r3		
6				r1		
7				\checkmark		

Stack	Input	Action
0	Id * Id + Id \$	Shift, goto 1
0 ld	* Id + Id\$	Shift, goto 3
0 ld * 1 3	Id + Id \$	Shift, goto 1
0 Id * Id 1 1 1 1 1 1 1 1 1	+ Id \$	Reduce 4
0 ld * 3	+ Id \$	

Remove the RHS of the rule (here, just **Id**), observe the state on the top of the stack, and consult the "goto" portion of the table.

1	: e	\rightarrow	t	+	ϵ

 $2:e \rightarrow t$

 $3: t \rightarrow \text{Id} * t$

 $4:t\rightarrow \mathsf{Id}$

State		Action				oto
	Id	+	*	\$	\overline{e}	t
0	s1				7	2
1		r4	s3	r4		
2		r4 s4		r2		
3	s1					5
4	s1				6	2
5		r3		r3		
6				r1		
7				\checkmark		

Stack	Input	Action
0	ld * ld + ld \$	Shift, goto 1
0 ld	* Id + Id\$	Shift, goto 3
0 ld * 1 3	Id + Id \$	Shift, goto 1
0 ld * ld	+ Id \$	Reduce 4
0 ld * <i>t</i> 5	+ Id \$	Reduce 3

Here, we push a t with state 5.
This effectively "backs up" the
LR(0) automaton and runs it over
the newly added nonterminal.
In state 5 with an upcoming +,
the action is "reduce 3."

Stack

$1: e \rightarrow t + e$	
$2:e \rightarrow t$	
$3: t \rightarrow \text{Id} * t$	
$4:t \rightarrow Id$	

State		Act		Go	to	
	ld	+	*	\$	e	t
0	s1				7	2
1		r4 s4	s3	r4		
2		s4		r2		
3	s1					5 2
4	s1				6	2
5		r3		r3		
6				r1		
7				\checkmark		

0	Id * Id + Id \$	Shift, goto 1						
0 ld	* Id + Id\$	Shift, goto 3						
0 Id * 3	Id + Id \$	Shift, goto 1						
0 Id * Id 1 1 1 1 1 1 1 1 1	+ Id \$	Reduce 4						
0 ld * t 5	+ Id \$	Reduce 3						
0 2	+ Id \$	Shift, goto 4						
This time, we strip off the RHS for rule 3, $\mathbf{Id} * t$, exposing state 0, so we push a t with state 2.								

Input

Action

Shift/Reduce Parsing with an SLR Table
Stack Input

								шрас	
t + e							0	Id * Id + Id\$	Shift, goto 1
	t						1	* Id + Id \$	Shift, goto 3
d						^o 1	3	Id + Id \$	Shift, goto 1
	Act	tion		Go	oto	1 3	1	+ Id\$	Reduce 4
ld	+	*	\$	\overline{e}	t	0 1d *		+ Id \$	Reduce 3
s1				7	2	0	2	+ Id\$	Shift, goto 4
	r4 s4	s3	r4 r2			$0 \overset{t}{2}$	4	ld\$	Shift, goto 1
s1 s1				6	5 2	$0 \begin{array}{ccc} t & + \\ 2 & 4 \end{array}$	Id 1	\$	Reduce 4
	r3		r3 r1					\$	Reduce 2
			✓			0 2 4	<i>e</i> 6	\$	Reduce 1
						0	<i>e</i> 7	\$	Accept
	d * d	Act Act Id +	Action Id + * s1 r4 s3 s4 s1 s1	Action d * t d	Action Go Action Go Id + * \$ e	Action Goto Action Goto Id + *	$\begin{array}{c ccccccccccccccccccccccccccccccccccc$	$\begin{array}{c ccccccccccccccccccccccccccccccccccc$	$\begin{array}{c ccccccccccccccccccccccccccccccccccc$

Action

Types

A restriction on the possible interpretations of a segment of memory or other program construct.

Two uses:



Safety: avoids data being treated as something it isn't



Optimization: eliminates certain runtime decisions

Types of Types

Туре	Examples
Basic	Machine words, floating-point numbers, addresses/pointers
Aggregate	Arrays, structs, classes
Function	Function pointers, lambdas

Basic Types

Groups of data the processor is designed to operate on. On an ARM processor,

Туре	Width (bits)		
Unsigned/two's-complement binary			
Byte	8		
Halfword	16		
Word	32		
IEEE 754 Floating Point			
Single-Precision scalars & vectors Double-Precision scalars & vectors	32, 64,, 256 64, 128, 192, 256		

Derived types

Array: a list of objects of the same type, often fixed-length

Record: a collection of named fields, often of different types

Pointer/References: a reference to another object

Function: a reference to a block of code

C's Declarations and Declarators

Declaration: list of specifiers followed by a comma-separated list of declarators.

Declarator's notation matches that of an expression: use it to return the basic type.

Largely regarded as the worst syntactic aspect of C: both pre- (pointers) and post-fix operators (arrays, functions).

Structs

Structs are the precursors of objects:

Group and restrict what can be stored in an object, but not what operations they permit.

Can fake object-oriented programming:

Unions: Variant Records

A struct holds all of its fields at once. A union holds only one of its fields at any time (the last written).

Applications of Variant Records

A primitive form of polymorphism:

```
struct poly {
  int x, y;
  int type;
  union { int radius;
        int size;
        float angle; } d;
};
```

```
If poly.type == CIRCLE, use poly.d.radius.
If poly.type == SQUARE, use poly.d.size.
If poly.type == LINE, use poly.d.angle.
```

Name vs. Structural Equivalence

```
struct f {
   int x, y;
} foo = { 0, 1 };

struct b {
   int x, y;
} bar;

bar = foo;
```

Is this legal in C? Should it be?

Type Expressions

C's declarators are unusual: they always specify a name along with its type.

Languages more often have *type expressions*: a grammar for expressing a type.

Type expressions appear in three places in C:

Static Semantic Analysis

Lexical analysis: Make sure tokens are valid

Syntactic analysis: Makes sure tokens appear in correct order

```
for ( i = 1 ; i < 5 ; i++ ) 3 + "foo"; /* valid Java syntax */
for break /* invalid syntax */
```

Semantic analysis: Makes sure program is consistent

```
int v = 42 + 13; /* valid in Java (if v is new) */
return f + f(3); /* invalid */
```

What To Check

Examples from Java:

Verify names are defined and are of the right type.

```
int i = 5;
int a = z;  /* Error: cannot find symbol */
int b = i[3]; /* Error: array required, but int found */
```

Verify the type of each expression is consistent.

```
int j = i + 53;
int k = 3 + "hello";  /* Error: incompatible types */
int l = k(42);  /* Error: k is not a method */
if ("Hello") return 5; /* Error: incompatible types */
String s = "Hello";
int m = s;  /* Error: incompatible types */
```

How To Check: Depth-first AST Walk

Checking function: environment → node → type



```
check(-) check(+)
check(1) = int check(1) = int
check(5) = int check("Hello") = string
Success: int – int = int FAIL: Can't add int and string
```

Ask yourself: at each kind of node, what must be true about the nodes below it? What is the type of the node?

How To Check: Symbols

Checking function: environment → node → type



```
check(+)
  check(1) = int
  check(a) = int
  Success: int + int = int
```

The key operation: determining the type of a symbol when it is encountered.

The environment provides a "symbol table" that holds information about each in-scope symbol.

Basic Static Scope in C, C++, Java, etc.

A name begins life where it is declared and ends at the end of its block.

From the CLRM, "The scope of an identifier declared at the head of a block begins at the end of its declarator, and persists to the end of the block."

```
void foo()
{
   int x;
}
```

Hiding a Definition

Nested scopes can hide earlier definitions, giving a hole.

From the CLRM, "If an identifier is explicitly declared at the head of a block, including the block constituting a function, any declaration of the identifier outside the block is suspended until the end of the block."

```
void foo()
  int x;
  while ( a < 10 ) {
    int x:
```

Static Scoping in Java

```
public void example() {
  // x, y, z not visible
  int x;
  // x visible
  for ( int y = 1 ; y < 10 ; y++ ) {
    // x, y visible
    int z;
    // x, y, z visible
// x visible
```

Basic Static Scope in O'Caml

A name is bound after the "in" clause of a "let." If the name is re-bound, the binding takes effect after the "in."

```
let x = 8 in
let x = x + 1 in
```

Returns the pair (12, 8):

```
let x = 8 in

(let x = x + 2 in

x + 2),
```

Let Rec in O'Caml

The "rec" keyword makes a name visible to its definition. This only makes sense for functions.

```
let rec fib i =
  if i < 1 then 1 else
    fib (i-1) + fib (i-2)
in
  fib 5</pre>
```

```
(* Nonsensical *)
let rec x = x + 3 in
```

Let...and in O'Caml

Let...and lets you bind multiple names at once. Definitions are not mutually visible unless marked "rec."

```
let x = 8
and y = 9 in
let rec fac n =
     if n < 2 then
     else
       n * fac1 n
and fac1 n = fac (n - 1)
in
fac 5
```

Nesting Function Definitions

```
let articles words =
                                     let count words w = List.length
                                       (List.filter ((=) w) words) in
 let report w =
                                     let report words w = w ^ ": " ^
   let count = List.length
                                       string_of_int (count words w) in
      (List.filter ((=) w) words)
    in w ^ ": " ^
                                     let articles words =
       string_of_int count
                                       String.concat ", "
                                         (List.map (report words)
 in String.concat ", "
                                          ["a"; "the"]) in
    (List.map report ["a"; "the"])
                                     articles
in articles
                                         ["the": "plt": "class": "is":
    ["the"; "plt"; "class"; "is";
                                          "a"; "pain"; "in";
     "a": "pain": "in":
                                          "the": "butt"]
     "the"; "butt"]
```

Produces "a: 1, the: 2"

Applicative- and Normal-Order Evaluation

```
int p(int i) {
    printf("%d ", i);
    return i;
}

void q(int a, int b, int c) {
    int total = a;
    printf("%d ", b);
    total += c;
}

q( p(1), 2, p(3) );
```

What does this print?

Applicative- vs. and Normal-Order

Most languages use applicative order.

Macro-like languages often use normal order.

```
#define p(x) (printf("%d ",x), x)
#define q(a,b,c) total = (a), \
    printf("%d ", (b)), \
    total += (c)

q( p(1), 2, p(3) );
```

Prints 1 2 3.

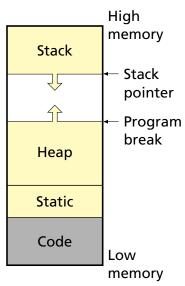
Some functional languages also use normal order evaluation to avoid doing work. "Lazy Evaluation"

Storage Classes and Memory Layout

Stack: objects created/destroyed in last-in, first-out order

Heap: objects created/destroyed in any order; automatic garbage collection optional

Static: objects allocated at compile time; persist throughout run



Static Objects

```
class Example {
   public static final int a = 3;

public void hello() {
    System.out.println("Hello");
   }
}
```

Advantages

Zero-cost memory management

Often faster access (address a constant)

No out-of-memory danger

Examples

Static class variable
Code for hello method
String constant "Hello"
Information about the
Example class

Disadvantages

Size and number must be known beforehand

Wasteful if sharing is possible

Stack-Allocated Objects



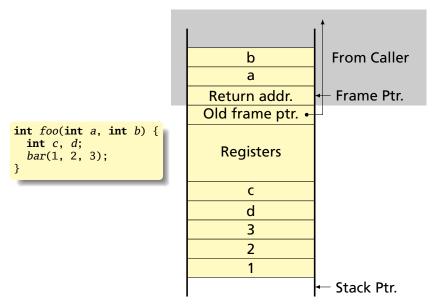
Natural for supporting recursion.

Idea: some objects persist from when a procedure is called to when it returns.

Naturally implemented with a stack: linear array of memory that grows and shrinks at only one boundary.

Each invocation of a procedure gets its own *frame* (*activation record*) where it stores its own local variables and bookkeeping information.

An Activation Record: The State Before Calling bar



Recursive Fibonacci

(Real C)

```
int fib(int n) {
   if (n<2)
     return 1;
   else
     return
        fib(n-1)
        +
      fib(n-2);
}</pre>
```

(Assembly-like C)

```
int fib(int n) {
    int tmp1, tmp2, tmp3;
    tmp1 = n < 2;
    if (!tmp1) goto L1;
    return 1;
L1: tmp1 = n - 1;
    tmp2 = fib(tmp1);
L2: tmp1 = n - 2;
    tmp3 = fib(tmp1);
L3: tmp1 = tmp2 + tmp3;
    return tmp1;
}</pre>
```

```
fib(3)
fib(2) fib(1)
fib(1) fib(0)
```



n = 3

```
int fib(int n) {
    int tmp1, tmp2, tmp3;
    tmp1 = n < 2;
    if (!tmp1) goto L1;
    return 1:
L1: tmp1 = n - 1;
    tmp2 = fib(tmp1);
L2: tmp1 = n - 2;
    tmp3 = fib(tmp1);
L3: tmp1 = tmp2 + tmp3;
    return tmp1;
}
```

```
int fib(int n) {
    int tmp1, tmp2, tmp3;
    tmp1 = n < 2;
    if (!tmp1) goto L1;
    return 1:
L1: tmp1 = n - 1;
    tmp2 = fib(tmp1);
L2: tmp1 = n - 2;
    tmp3 = fib(tmp1);
L3: tmp1 = tmp2 + tmp3;
    return tmp1;
}
```

return address
last frame pointer
tmp1 = 2
tmp2 =
tmp3 =
n = 2

```
int fib(int n) {
    int tmp1, tmp2, tmp3;
    tmp1 = n < 2;
    if (!tmp1) goto L1;
    return 1:
L1: tmp1 = n - 1;
    tmp2 = fib(tmp1);
L2: tmp1 = n - 2;
    tmp3 = fib(tmp1);
                                SP
L3: tmp1 = tmp2 + tmp3;
    return tmp1;
```

```
n = 3
return address
last frame pointer.
tmp1 = 2
tmp2 =
tmp3 =
n = 2
return address
last frame pointer.
tmp1=1
tmp2 =
tmp3 =
n = 1
```

```
Executing fib(3)
                                         n = 3
                                         return address
                                         last frame pointer.
                                         tmp1 = 2
                                         tmp2 =
  int fib(int n) {
                                         tmp3 =
      int tmp1, tmp2, tmp3;
                                         n = 2
      tmp1 = n < 2;
                                         return address
      if (!tmp1) goto L1;
                                         last frame pointer.
      return 1:
                                         tmp1=1
 L1: tmp1 = n - 1;
                                         tmp2 =
      tmp2 = fib(tmp1); \Leftarrow
                                         tmp3 =
 L2: tmp1 = n - 2;
                                         n = 1
      tmp3 = fib(tmp1);
                                         return address
 L3: tmp1 = tmp2 + tmp3;
                                         last frame pointer.
      return tmp1;
                                         tmp1 = 1
                                         tmp2 =
                                         tmp3 =
```

```
int fib(int n) {
    int tmp1, tmp2, tmp3;
    tmp1 = n < 2;
    if (!tmp1) goto L1;
    return 1:
L1: tmp1 = n - 1;
    tmp2 = fib(tmp1);
L2: tmp1 = n - 2;
    tmp3 = fib(tmp1);
L3: tmp1 = tmp2 + tmp3;
    return tmp1;
```

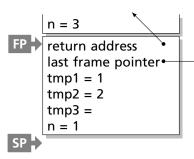
```
n = 3
return address
last frame pointer.
tmp1 = 2
tmp2 =
tmp3 =
n = 2
return address
last frame pointer.
tmp1 = 0
tmp2 = 1
tmp3 =
n = 0
```

```
Executing fib(3)
                                        n = 3
                                        return address
                                        last frame pointer.
                                        tmp1 = 2
                                        tmp2 =
  int fib(int n) {
                                        tmp3 =
      int tmp1, tmp2, tmp3;
                                        n = 2
      tmp1 = n < 2;
                                        return address
      if (!tmp1) goto L1;
                                        last frame pointer.
      return 1:
                                        tmp1 = 0
 L1: tmp1 = n - 1;
                                        tmp2 = 1
      tmp2 = fib(tmp1);
                                        tmp3 =
 L2: tmp1 = n - 2;
                                        n = 0
      tmp3 = fib(tmp1);
                                        return address
 L3: tmp1 = tmp2 + tmp3;
                                        last frame pointer.
      return tmp1;
                                        tmp1 = 1
                                        tmp2 =
                                        tmp3 =
```

```
int fib(int n) {
    int tmp1, tmp2, tmp3;
    tmp1 = n < 2;
    if (!tmp1) goto L1;
    return 1:
L1: tmp1 = n - 1;
    tmp2 = fib(tmp1);
L2: tmp1 = n - 2;
    tmp3 = fib(tmp1);
L3: tmp1 = tmp2 + tmp3;
    return tmp1;
}
```

```
n = 3
return address
last frame pointer.
tmp1 = 2
tmp2 =
tmp3 =
n = 2
return address
last frame pointer.
tmp1 = 2
tmp2 = 1
tmp3 = 1
```

```
int fib(int n) {
    int tmp1, tmp2, tmp3;
    tmp1 = n < 2;
    if (!tmp1) goto L1;
    return 1:
L1: tmp1 = n - 1;
    tmp2 = fib(tmp1);
L2: tmp1 = n - 2;
    tmp3 = fib(tmp1);
L3: tmp1 = tmp2 + tmp3;
    return tmp1;
}
```

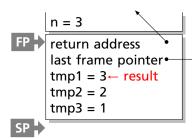


```
int fib(int n) {
    int tmp1, tmp2, tmp3;
    tmp1 = n < 2;
    if (!tmp1) goto L1;
    return 1:
L1: tmp1 = n - 1;
    tmp2 = fib(tmp1);
L2: tmp1 = n - 2;
    tmp3 = fib(tmp1);
L3: tmp1 = tmp2 + tmp3;
    return tmp1;
```

```
n = 3
return address
last frame pointer.
tmp1 = 1
tmp2 = 2
tmp3 =
n = 1
return address
last frame pointer.
tmp1 =
tmp2/=
tmp3 =
```

Executing fib(3)

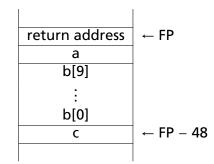
```
int fib(int n) {
    int tmp1, tmp2, tmp3;
    tmp1 = n < 2;
    if (!tmp1) goto L1;
    return 1:
L1: tmp1 = n - 1;
    tmp2 = fib(tmp1);
L2: tmp1 = n - 2;
    tmp3 = fib(tmp1);
L3: tmp1 = tmp2 + tmp3;
    return tmp1;
}
```



Allocating Fixed-Size Arrays

Local arrays with fixed size are easy to stack.

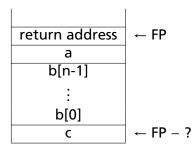
```
void foo()
{
   int a;
   int b[10];
   int c;
}
```



Allocating Variable-Sized Arrays

Variable-sized local arrays aren't as easy.

```
void foo(int n)
{
   int a;
   int b[n];
   int c;
}
```

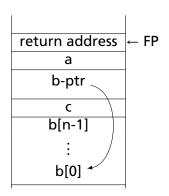


Doesn't work: generated code expects a fixed offset for c. Even worse for multi-dimensional arrays.

Allocating Variable-Sized Arrays

As always: add a level of indirection

```
void foo(int n)
{
   int a;
   int b[n];
   int c;
}
```



Variables remain constant offset from frame pointer.

Nesting Function Definitions

```
let articles words =
                                     let count words w = List.length
                                       (List.filter ((=) w) words) in
 let report w =
                                     let report words w = w ^ ": " ^
   let count = List.length
                                       string_of_int (count words w) in
      (List.filter ((=) w) words)
    in w ^ ": " ^
                                     let articles words =
       string_of_int count
                                       String.concat ", "
                                         (List.map (report words)
 in String.concat ", "
                                          ["a"; "the"]) in
    (List.map report ["a"; "the"])
                                     articles
in articles
                                         ["the": "plt": "class": "is":
    ["the"; "plt"; "class"; "is";
                                          "a"; "pain"; "in";
     "a": "pain": "in":
                                          "the": "butt"]
     "the"; "butt"]
```

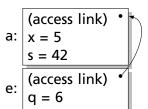
Produces "a: 1, the: 2"

```
let a \times s =
 let b y =
    let c z = z + s in
    let d w = c (w+1) in
    d(y+1) in (* b *)
 let e q = b (q+1) in
e(x+1)(*a*)
```

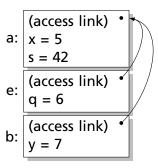
What does "a 5 42" give?

a: $\begin{cases} (access link) & \bullet \\ x = 5 \\ s = 42 \end{cases}$

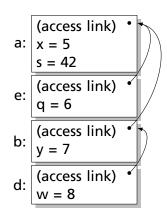
```
let a \times s =
 let b y =
    let c z = z + s in
    let d w = c (w+1) in
    d(y+1) in (* b *)
 let e q = b (q+1) in
e(x+1)(*a*)
```



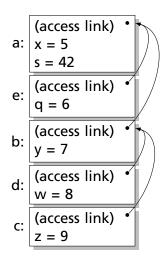
```
let a \times s =
  let b y =
    let c z = z + s in
    let d w = c (w+1) in
    d(y+1) in (* b *)
  let e \ q = b \ (q+1) in
e(x+1)(*a*)
```



```
let a \times s =
  let b y =
    let c z = z + s in
    let d w = c (w+1) in
    d(y+1) in (* b *)
  let e \ q = b \ (q+1) in
e (x+1) (* a *)
```



```
let a \times s =
  let b y =
    let c z = z + s in
    let d w = c (w+1) in
    d(y+1) in (* b *)
  let e \ q = b \ (q+1) in
e (x+1) (* a *)
```



Layout of Records and Unions

Modern processors have byte-addressable memory.

0

1

2



The IBM 360 (c. 1964) helped to popularize byte-addressable memory.

Many data types (integers, addresses, floating-point numbers) are wider than a byte.

16-bit integer:

1 0

32-bit integer:

3

2



Layout of Records and Unions

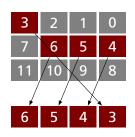
Modern memory systems read data in 32-, 64-, or 128-bit chunks:



Reading an aligned 32-bit value is fast: a single operation.

3	2	1	0
7	6	5	4
11	10	9	8

It is harder to read an unaligned value: two reads plus shifting



SPARC and ARM prohibit unaligned accesses

MIPS has special unaligned load/store instructions

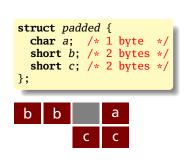
x86, 68k run more slowly with unaligned accesses

Padding

To avoid unaligned accesses, the C compiler pads the layout of unions and records.

Rules:

- ► Each *n*-byte object must start on a multiple of *n* bytes (no unaligned accesses).
- Any object containing an n-byte object must be of size mn for some integer m (aligned even when arrayed).

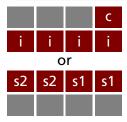


Unions

A C struct has a separate space for each field; a C union shares one space among all fields

```
union intchar {
  int i;    /* 4 bytes */
  char c;  /* 1 byte */
};

i    i    i    i/c
```



Arrays

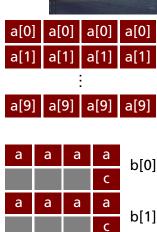


Basic policy in C: an array is just one object after another in memory.

```
int a[10];
```

This is why you need padding at the end of *structs*.

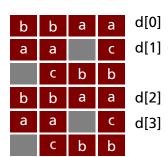
```
struct {
   int a;
   char c;
} b[2];
```



Arrays and Aggregate types

The largest primitive type dictates the alignment

```
struct {
    short a;
    short b;
    char c;
} d[4];
```



Arrays of Arrays

char a[4]; a[3] a[2] a[1] a[0]

a[0][3] a[0][2] a[0][1] a[0][0] a[0]

char a[3][4]; a[1][3] a[1][2] a[1][1] a[1][0] a[1]

a[2][3] a[2][2] a[2][1] a[2][0] a[2]

Heap-Allocated Storage

Static works when you know everything beforehand and always need it.

Stack enables, but also requires, recursive behavior.

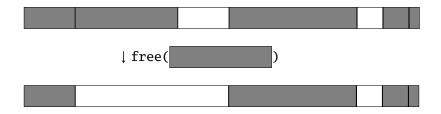
A *heap* is a region of memory where blocks can be allocated and deallocated in any order.

(These heaps are different than those in, e.g., heapsort)

```
struct point {
   int x, y;
}:
int play_with_points(int n)
  int i;
  struct point *points;
 points = malloc(n * sizeof(struct point));
  for (i = 0; i < n; i++) {
    points[i].x = random();
    points[i].y = random();
  /* do something with the array */
  free(points);
```











Rules:

Each allocated block contiguous (no holes)

Blocks stay fixed once allocated

malloc()

Find an area large enough for requested block

Mark memory as allocated

free()

Mark the block as unallocated

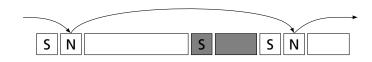


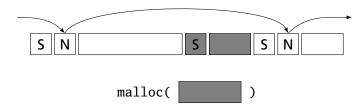
Maintaining information about free memory Simplest: Linked list

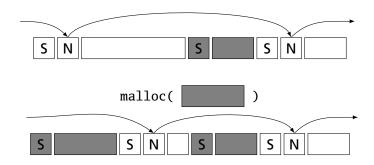
The algorithm for locating a suitable block Simplest: First-fit

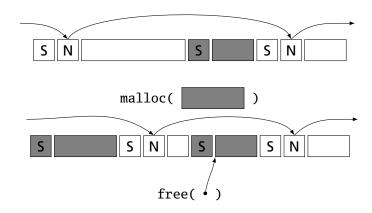
The algorithm for freeing an allocated block

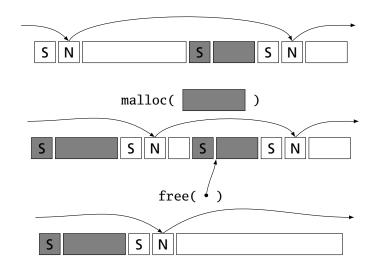
Simplest: Coalesce adjacent free blocks



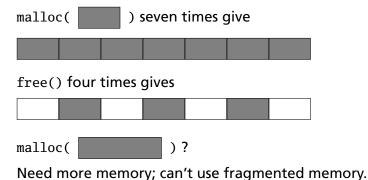








Fragmentation



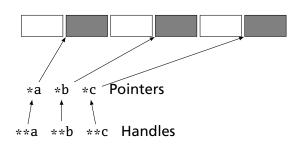
Hockey smile



Fragmentation and Handles

Standard CS solution: Add another layer of indirection.

Always reference memory through "handles."



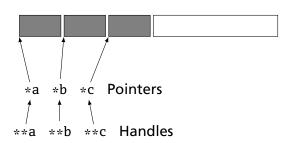


The original Macintosh did this to save memory.

Fragmentation and Handles

Standard CS solution: Add another layer of indirection.

Always reference memory through "handles."





The original Macintosh did this to save memory.

Automatic Garbage Collection

Entrust the runtime system with freeing heap objects

Now common: Java, C#, Javascript, Python, Ruby, OCaml and most functional languages

Advantages

Much easier for the programmer

Greatly improves reliability: no memory leaks, double-freeing, or other memory management errors

Disadvantages

Slower, sometimes unpredictably so

May consume more memory



Reference Counting

What and when to free?

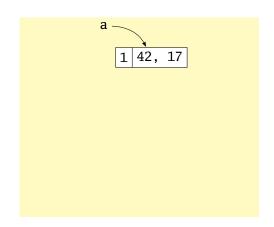
- Maintain count of references to each object
- Free when count reaches zero

```
let a = (42, 17) in
let b = [a;a] in
let c = (1,2)::b in
b
```



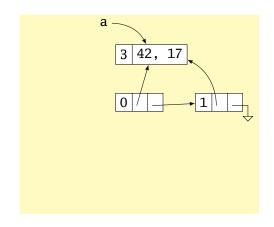
- Maintain count of references to each object
- ▶ Free when count reaches zero

```
let a = (42, 17) in
let b = [a;a] in
let c = (1,2)::b in
b
```



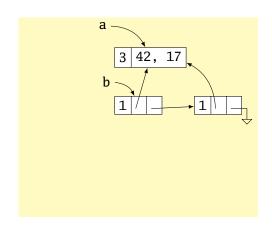
- Maintain count of references to each object
- Free when count reaches zero

```
let a = (42, 17) in
let b = [a;a] in
let c = (1,2)::b in
b
```



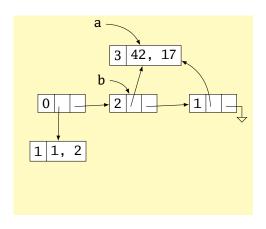
- Maintain count of references to each object
- Free when count reaches zero

```
let a = (42, 17) in
let b = [a;a] in
let c = (1,2)::b in
b
```



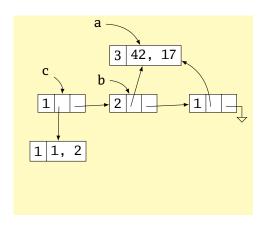
- Maintain count of references to each object
- Free when count reaches zero

```
let a = (42, 17) in
let b = [a;a] in
let c = (1,2)::b in
b
```



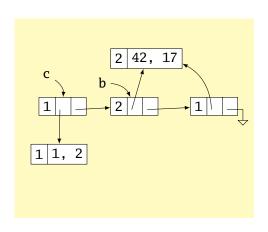
- Maintain count of references to each object
- Free when count reaches zero

```
let a = (42, 17) in
let b = [a;a] in
let c = (1,2)::b in
b
```



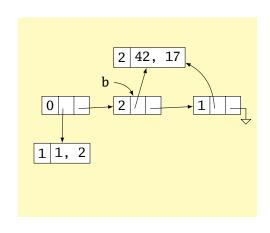
- Maintain count of references to each object
- Free when count reaches zero

```
let a = (42, 17) in
let b = [a;a] in
let c = (1,2)::b in
b
```



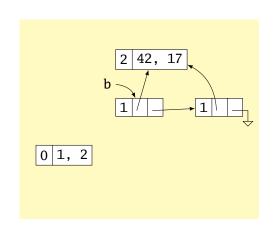
- Maintain count of references to each object
- Free when count reaches zero

```
let a = (42, 17) in
let b = [a;a] in
let c = (1,2)::b in
b
```



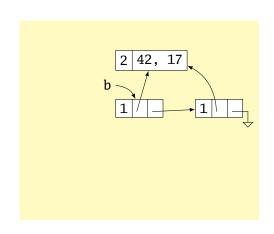
- Maintain count of references to each object
- Free when count reaches zero

```
let a = (42, 17) in
let b = [a;a] in
let c = (1,2)::b in
b
```



- Maintain count of references to each object
- Free when count reaches zero

```
let a = (42, 17) in
let b = [a;a] in
let c = (1,2)::b in
b
```



Issues with Reference Counting

Circular structures defy reference counting:

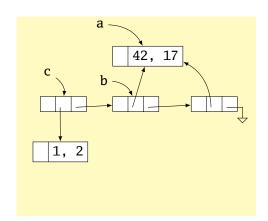


Neither is reachable, yet both have non-zero reference counts.

High overhead (must update counts constantly), although incremental

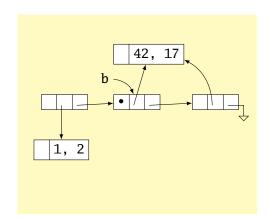
- Stop-the-world algorithm invoked when memory full
- Breadth-first-search marks all reachable memory
- All unmarked items freed

```
let a = (42, 17) in
let b = [a;a] in
let c = (1,2)::b in
b
```



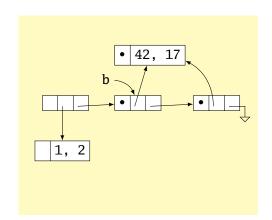
- Stop-the-world algorithm invoked when memory full
- Breadth-first-search marks all reachable memory
- All unmarked items freed

```
let a = (42, 17) in
let b = [a;a] in
let c = (1,2)::b in
b
```



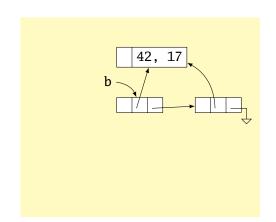
- Stop-the-world algorithm invoked when memory full
- Breadth-first-search marks all reachable memory
- All unmarked items freed

```
let a = (42, 17) in
let b = [a;a] in
let c = (1,2)::b in
b
```



- Stop-the-world algorithm invoked when memory full
- Breadth-first-search marks all reachable memory
- All unmarked items freed

```
let a = (42, 17) in
let b = [a;a] in
let c = (1,2)::b in
b
```



Mark-and-sweep is faster overall; may induce big pauses

Mark-and-compact variant also moves or copies reachable objects to eliminate fragmentation

Incremental garbage collectors try to avoid doing everything at once

Most objects die young; generational garbage collectors segregate heap objects by age

Parallel garbage collection tricky

Real-time garbage collection tricky

Single Inheritance

Simple: Add new fields to end of the object

Fields in base class always at same offset in derived class (compiler never reorders)

Consequence: Derived classes can never remove fields

```
C++
class Shape {
  double x, y;
};
class Box : Shape {
  double h, w;
};
class Circle : Shape {
  double r;
};
```

Equivalent C

```
struct Shape {
  double x, y;
};

struct Box {
  double x, y;
  double h, w;
};

struct Circle {
  double x, y;
  double r;
};
```

Virtual Functions

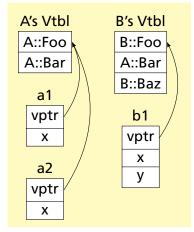
```
class Shape {
  virtual void draw(); // Invoked by object's run-time class
};
                        // not its compile-time type.
class Line : public Shape {
  void draw();
class Arc : public Shape {
  void draw();
};
Shape *s[10];
s[0] = \mathbf{new} \ Line;
s[1] = \text{new } Arc;
s[0]->draw(); // Invoke Line::draw()
s[1]->draw(); // Invoke Arc::draw()
```

Virtual Functions

Trick: add to each object a pointer to the virtual table for its type, filled with pointers to the virtual functions.

Like the objects themselves, the virtual table for each derived type begins identically.

```
struct A {
  int x;
  virtual void Foo();
  virtual void Bar();
};
struct B : A 
  int v;
  virtual void Foo();
  virtual void Baz();
};
A a1;
A a2;
B b1;
```



C++'s Exceptions

```
struct Except {} ex; // This struct functions as an exception
void top(void) {
  try {
    child();
  } catch (Except e) { // throw sends control here
   printf("oops\n");
void child() {
  child2();
void child2(/
  throw ex; // Pass control up to the catch block
```

C's setjmp/longjmp: Idiosyncratic Exceptions

```
#include <setjmp.h>
jmp_buf closure; /* return address, stack & frame ptrs. */
void top(void) {
  switch ( setjmp(closure) ) { /* normal: store closure, return 0 *,
                               /* longjmp jumps here, returns 1 */
  case 0: child();
                               /* unexceptional case */
         break;
  case 1: break;
                               /* longjmp( ,1) called */
void child() {
  child2();
void child2() {
  longjmp(closure, 1);
```

Implementing Exceptions

One way: maintain a stack of exception handlers

```
try {
                     push(Ex, Handler); // Push handler on stack
  child();
                      child();
                     pop();
                                      // Normal termination
                     goto Exit;
                                    // Jump over "catch"
\} catch (Ex e) {
                    Handler:
  foo();
                     foo();
                                       // Body of "catch"
                    Exit:
void child() {
                   void child() {
  child2();
                      child2();
void child2() {
                    void child2() {
  throw ex;
                     throw(ex); // Unroll stack; find handler
```

Incurs overhead, even when no exceptions thrown

Implementing Exceptions with Tables

Q: When an exception is thrown, where was the last try?

A: Consult a table: relevant handler or "pop" for every PC

```
void foo() {
23456789
                                       Lines
                                               Action
      try {
                         5: query
        bar();
                                         1–2
                                               Pop stack
      } catch (Ex1 e)
                                               Handler @ 5 for Ex1
                                         3-5
                          6: handle
        a();
    }
                           4: pop stack
10
    void bar() {
11
      baz():
                       3: query
                                       6–15
                                               Pop stack
12
13
14
    void baz() {
                      2: pop stack
15
16
     try {
17
        throw ex1:
                         1: query
                                      16–18
                                              Handler @ 14 for Ex2
18
      } catch (Ex2 e) {
19
        b();
20
                                      19-21
                                               Pop stack
21
```

Stack-Based IR: Java Bytecode

```
int gcd(int a, int b) {
  while (a != b) {
    if (a > b)
        a -= b;
    else
        b -= a;
    }
  return a;
}
```



```
# iavap -c Gcd
Method int gcd(int, int)
  0 goto 19
  3 iload 1 // Push a
  4 iload 2 // Push b
  5 if_icmple 15 // if a <= b goto 15
  8 iload_1 // Push a
  9 iload_2 // Push b
 10 isub
          // a - b
 11 istore_1
                // Store new a
 12 goto 19
 15 iload 2 // Push b
 16 iload 1 // Push a
 17 isub
           // b - a
 18 istore_2 // Store new h
 19 iload 1 // Push a
 20 iload 2 // Push b
 21 if_icmpne 3
                // if a != b goto 3
 24 iload 1 // Push a
 25 ireturn
                // Return a
```

Stack-Based IRs

Advantages:

- Trivial translation of expressions
- Trivial interpreters
- No problems with exhausting registers
- Often compact

Disadvantages:

- Semantic gap between stack operations and modern register machines
- Hard to see what communicates with what
- Difficult representation for optimization



Register-Based IR: Mach SUIF

```
int gcd(int a, int b) {
  while (a!= b) {
    if (a > b)
      a -= b;
    else
      b -= a;
  }
  return a;
}
```



```
gcd:
gcd._gcdTmp0:
       $vr1.s32 <- gcd.a,gcd.b
  sne
  sea $vr0.s32 <- $vr1.s32.0
  btrue $vr0.s32,gcd._gcdTmp1 //if!(a!=b) goto Tmp1
  sl
       $vr3.s32 <- gcd.b,gcd.a
  seq $vr2.s32 <- $vr3.s32.0
  btrue $vr2.s32.gcd. gcdTmp4 //if!(a < b) goto Tmp4
  mrk
       2, 4 // Line number 4
  sub $vr4.s32 <- gcd.a.gcd.b
  mov gcd._gcdTmp2 <- $vr4.s32
  mov gcd.a \leftarrow gcd.\_gcdTmp2 // a = a - b
  jmp
        gcd._gcdTmp5
gcd._gcdTmp4:
 mrk
      2.6
  sub $vr5.s32 <- gcd.b,gcd.a
  mov gcd._gcdTmp3 <- $vr5.s32
        gcd.b \leftarrow gcd. gcdTmp3 //b = b - a
 mov
gcd._gcdTmp5:
      gcd._gcdTmp0
  jmp
gcd._gcdTmp1:
  mrk
       2, 8
        gcd.a // Return a
  ret
```

Register-Based IRs

Most common type of IR

Advantages:

- Better representation for register machines
- Dataflow is usually clear

Disadvantages:

- Slightly harder to synthesize from code
- Less compact
- More complicated to interpret



Optimization In Action

```
int gcd(int a, int b) {
  while (a != b) {
    if (a < b) b -= a;
    else a -= b;
  }
  return a;
}</pre>
```



GCC on SPARC

gcd:	save	%sp,	-112	, %sp	
_	st	%i0,	[%fp-	F68]	
	st	%i1,	[%fp-	⊦72]	
.LL2:		[%fp+			
		[%fp+		%iO	
		%i1,	%iO		
	bne	.LL4			
	nop				
	b	.LL3			
	nop				
.LL4:		[%fp+			
	ld	[%fp+		%i0	
		%i1,	%i0		
	bge	.LL5			
	nop				
	1d	[%fp+			
	ld,	[%fp+			
		%i0,			
		%i0,	[%fp-	⊦72]	
	b	.LL2			
***	nop	F0/ C	007	0/10	
.LL5:		[%fp+	68],	%10	
	ld,	[%fp+			
	sub				
	st h	%i0,	L%IP-	[80+	
	-	. LLZ			
.LL3:	nop 1d	[%fp+	601	0/÷0	
. г.г.э:	ret	Γ⁄0TD+	00],	/0±U	
		200			
restore					

GCC -O7 on SPARC

nop

gcd:	cmp	%o0,	%o1	
_	be	.LL8		
	nop			
.LL9:	bge, a	.LL2		
	sub		%o1,	
	sub	%o1,	‰00,	%o1
.LL2:	cmp	%o0,	%o1	
	bne	.LL9		
	nop			
.LL8:	retl			

Typical Optimizations

- Folding constant expressions 1+3 → 4
- Removing dead code if (0) { . . . } → nothing
- Moving variables from memory to registers

```
ld [%fp+68], %i1
sub %i0, %i1, %i0 \rightarrow sub %o1, %o0, %o1
st %i0, [%fp+72]
```

- Removing unnecessary data movement
- Filling branch delay slots (Pipelined RISC processors)
- Common subexpression elimination

Machine-Dependent vs. -Independent Optimization

No matter what the machine is, folding constants and eliminating dead code is always a good idea.

```
a = c + 5 + 3;

if (0 + 3) \{

b = c + 8;

} \rightarrow b = a = c + 8;
```

However, many optimizations are processor-specific:

- Register allocation depends on how many registers the machine has
- Not all processors have branch delay slots to fill
- Each processor's pipeline is a little different

Basic Blocks

```
int gcd(int a, int b) {
  while (a!= b) {
    if (a < b) b -= a;
    else a -= b;
  }
  return a;
}</pre>
```

```
A: sne t, a, b
bz E, t
slt t, a, b
bnz B, t
sub b, b, a
jmp C
B: sub a, a, b
C: jmp A
E: ret a
```

```
A: sne t, a, b
bz E, t

slt t, a, b
bnz B, t

split
sub b, b, a
jmp C

B: sub a, a, b
C: jmp A
```

E: ret a

The statements in a basic block all run if the first one does.

Starts with a statement following a conditional branch or is a branch target.

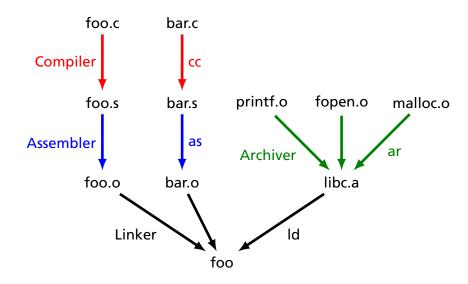
Usually ends with a control-transfer statement.

Control-Flow Graphs

A CFG illustrates the flow of control among basic blocks.

```
Α:
sne t, a, b
bz E, t
                     Α:
                                               slt t, a,
slt t, a, b
                     snet, a,
bnz B, t
                     b
                                               bnz B, t
                     bz E, t
sub b, b, a
jmp C
                                  sub b, b,
                                                            B:
B:
                                                            sub a, a,
                                  a
sub a, a, b
                                  jmp C
                                                            b
C:
                                               C:
                     E:
jmp A
                                               jmp A
                     ret a
Ε:
ret a
```

Separate Compilation and Linking



Goal of the linker is to combine the disparate pieces of the program into a coherent whole.

```
file1.c:
#include <stdio.h>
char a[] = "Hello";
extern void bar();
int main() {
  bar();
}
void baz(char *s) {
  printf("%s", s);
```

file2.c:

```
#include <stdio.h>
extern char a[];
static char b[6];
void bar() {
  strcpy(b, a);
  baz(b);
}
```

libc.a:

```
int
printf(char *s, ...)
 /* ... */
char *
strcpy(char *d,
       char *s)
 /* ... */
```

Goal of the linker is to combine the disparate pieces of the program into a coherent whole.

```
file1.c:
                          file2.c:
                                                    libc.a:
#include <stdio.h>
                          #include <stdio.h>
                                                    int
char a = "Hello";
                          extern char a[]:
                                                    printf(char *s, ...)
extern void bar();
                                                     /* ... */
                          static char b[6]:
int main() {
  bar();
                          void bar() {
                            strcpy(b, a);
                                                    char *
                            baz(b);
                                                    strcpy(char *d,
void baz(char *s) {
                                                           char *s)
  printf("%s", s);
                                                     /* ... */
```

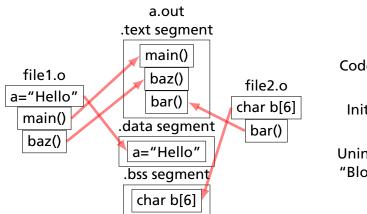
```
file1.o

a="Hello"

main()

baz()
```





.text
Code of program
.data
Initialized data
.bss
Uninitialized data
"Block Started by

Symbol"

Relocatable: Many need to be pasted together. Final in-memory address of code not known when program is compiled

Object files contain

- imported symbols (unresolved "external" symbols)
- relocation information (what needs to change)
- exported symbols (what other files may refer to)

file1.c:

```
#include <stdio.h>
char a[] = "Hello";
extern void bar();

int main() {
  bar();
}

void baz(char *s) {
  printf("%s", s);
}
```

```
file1.c:
    #include <stdio.h>
    char a[] = "Hello";
    extern void bar();

int main() {
    bar();
}

void baz(char *s) {
    printf("%s", s);
}
```

```
# objdump -x file1.o
Sections:
           Size VMA LMA Offset Algn
Idx Name
           038
                       034
                              2**2
 0 .text
                   0
 1 .data 008 0
                       070
                              2**3
           000 0
 2 .bss
                       078
                              2**0
 3 .rodata 008
                       078
                              2**3
                   0
SYMBOL TABLE:
0000 g 0 .data
               006 a
0000 g F .text
               014 main
0000
        *UND*
               000 bar
0014 g F .text 024 baz
               000 printf
0000
        *UND*
RELOCATION RECORDS FOR [.text]:
OFFSET
        TYPE
                     VALUE
0004 R_SPARC_WDISP30
                     har
001c R SPARC HI22
                     .rodata
0020 R SPARC L010
                     .rodata
0028 R_SPARC_WDISP30
                     printf
```

```
file1.c:
    #include <stdio.h>
    char a[] = "Hello";
    extern void bar();

int main() {
    bar();
}

void baz(char *s) {
    printf("%s", s);
}
```

```
# objdump -d file1.o
0000 < main > :
 0: 9d e3 bf 90 save %sp, -112, %sp
 4: 40 00 00 00 call 4 <main+0x4>
    4: R SPARC WDISP30 bar
 8: 01 00 00 00 nop
 c: 81 c7 e0 08 ret
10: 81 e8 00 00 restore
0014 <haz>:
14: 9d e3 bf 90 save %sp, -112, %sp
18: f0 27 a0 44 st %i0, [ %fp + 0x44 ]
1c: 11 00 00 00 sethi %hi(0), %o0
   1c: R SPARC HI22 .rodata
20: 90 12 20 00 mov %00, %00
    20: R SPARC LO10 .rodata
24: d2 07 a0 44 ld [ %fp + 0x44 ], %o1
28: 40 00 00 00 call 28 <baz+0x14>
    28: R_SPARC_WDISP30 printf
2c: 01 00 00 00 nop
30: 81 c7 e0 08 ret
34: 81 e8 00 00 restore
```

Before and After Linking

```
int main() {
   bar();
}

void baz(char *s) {
   printf("%s", s);
}
```

- Combine object files
- Relocate each function's code
- Resolve previously unresolved symbols

Code starting address changed

```
105f8 <main>:
00000 <main>:
                                               105f8: 9d e3 bf 90 save %sp, -112, %sp
 0: 9d e3 bf 90 save %sp, -112, %sp
 4: 40 00 00 00 call 4 <main+0x4>
                                               105fc: 40 00 00 0d call 10630 <bar>
    4: R SPARC WDISP30 bar
 8: 01 00 00 00 nop
                                               10600: 01 00 00 00 nop
 c: 81 c7 e0 08 ret
                                               10604: 81 c7 e0 08 ret
10: 81 e8 00 00 restore
                                               10608: 81 e8 00 00 restore
0014 <baz>:
                                               1060c <baz>:
14: 9d e3 bf 90 save %sp, -112, %sp
                                               1060c: 9d e3 bf 90 save %sp, -112, %sp
18: f0 27 a0 44 st %i0, [ %fp + 0x44 ]
                                               10610: f0 27 a0 44 st
                                                                        \%i0, [ \%fp + 0x44 ]
1c: 11 00 00 00 sethi %hi(0), %o0
                                               10614: 11 00 00 41 sethi %hi(0x10400), %o0
    1c: R_SPARC_HI22 .rodata Unresolved symbol
20: 90 12 20 00 mov %00, %00
                                               10618: 90 12 23 00 or
                                                                        %00. 0x300. %00
    20: R SPARC_LO10 .rodata
24: d2 07 a0 44 ld [ %fp + 0x44 ], %o1
                                               1061c: d2 07 a0 44 ld
                                                                        [\% fp + 0x44], \% o1
28: 40 00 00 00 call 28 <bax+0x14>
                                               10620: 40 00 40 62 call
                                                                        207a8
    28: R_SPARC_WDISP30 printf
2c: 01 00 00 00 nop
                                               10624: 01 00 00 00 nop
30: 81 c7 e0 08 ret
                                               10628: 81 c7 e0 08 ret
34: 81 e8 00 00 restore
                                               1062c: 81 e8 00 00 restore
```

Linking Resolves Symbols

```
file1.c:
#include <stdio.h>
char a[] = "Hello";
extern void bar();
int main() {
   bar();
}
void baz(char *s) {
   printf("%s", s);
}
```

```
file2.c:
#include <stdio.h>
extern char a[];
static char b[6];
void bar() {
   strcpy(b, a);
   baz(b);
}
```

```
105f8 <main>:
105f8: 9d e3 bf 90 save %sp, -112, %sp
105fc: 40 00 00 0d call 10630 <bar>
10600: 01 00 00 00 nop
10604: 81 c7 e0 08 ret
10608: 81 e8 00 00 restore
1060c <baz>:
1060c: 9d e3 bf 90 save %sp, -112, %sp
10610: f0 27 a0 44 st
                         \%i0. \ \lceil \%fp + 0x44 \ \rceil
10614: 11 00 00 41 sethi %hi(0x10400), %o0
10618: 90 12 23 00 or
                         %00, 0x300, %00
1061c: d2 07 a0 44 ld
                         [\%fp + 0x44].\%o1
10620: 40 00 40 62 call
                         207a8
                                            ! printf
10624: 01 00 00 00 nop
10628: 81 c7 e0 08 ret
1062c: 81 e8 00 00 restore
10630 <bar>:
10630: 9d e3 bf 90 save %sp. -112, %sp
10634: 11 00 00 82 sethi %hi(0x20800), %o0
10638: 90 12 20 a8 or
                         %00, 0xa8, %00
                                            ! 208a8 <b>
1063c: 13 00 00 81 sethi %hi(0x20400), %o1
10640: 92 12 63 18 or
                         %o1. 0x318. %o1
                                            1 20718 <a>
10644: 40 00 40 4d call
                         20778
                                            ! strcpv
10648: 01 00 00 00 nop
1064c: 11 00 00 82 sethi %hi(0x20800), %o0
10650: 90 12 20 a8 or
                         %00, 0xa8, %00
                                            ! 208a8 <b>
10654: 7f ff ff ee call 1060c <baz>
10658: 01 00 00 00 nop
1065c: 81 c7 e0 08 ret
10660: 81 e8 00 00 restore
10664: 81 c3 e0 08 retl
10668: ae 03 c0 17 add %o7, %17, %17
```

Lambda Expressions

Function application written in prefix form. "Add four and five" is

$$(+45)$$

Evaluation: select a redex and evaluate it:

$$(+ (* 5 6) (* 8 3)) \rightarrow (+ 30 (* 8 3))$$

 $\rightarrow (+ 30 24)$
 $\rightarrow 54$

Often more than one way to proceed:

Simon Peyton Jones, *The Implementation of Functional Programming Languages*, Prentice-Hall, 1987.

Function Application and Currying

Function application is written as juxtaposition:



Every function has exactly one argument. Multiple-argument functions, e.g., +, are represented by *currying*, named after Haskell Brooks Curry (1900–1982). So,

is the function that adds x to its argument.

Function application associates left-to-right:

$$(+\ 3\ 4) = ((+\ 3)\ 4)$$

 $\rightarrow \ 7$

Lambda Abstraction

The only other thing in the lambda calculus is *lambda* abstraction: a notation for defining unnamed functions.

$$(\lambda x . + x 1)$$

$$(\lambda x . + x 1)$$

$$\uparrow \uparrow \uparrow \uparrow \uparrow \uparrow$$
That function of x that adds x to 1

The Syntax of the Lambda Calculus

```
expr ::= expr expr
| λ variable . expr
| constant
| variable
| (expr)
```

Constants are numbers and built-in functions; variables are identifiers.

Beta-Reduction

Evaluation of a lambda abstraction—beta-reduction—is just substitution:

$$(\lambda x . + x 1) 4 \rightarrow (+ 4 1)$$

$$\rightarrow 5$$

The argument may appear more than once

$$(\lambda x . + x x) 4 \rightarrow (+ 4 4)$$
$$\rightarrow 8$$

or not at all

$$(\lambda x \cdot 3) 5 \rightarrow 3$$

Free and Bound Variables

$$(\lambda x . + x y) 4$$

Here, x is like a function argument but y is like a global variable.

Technically, x occurs bound and y occurs free in

$$(\lambda x . + x y)$$

However, both x and y occur free in

$$(+ x y)$$

Beta-Reduction More Formally

$$(\lambda x \cdot E) F \rightarrow_{\beta} E'$$

where E' is obtained from E by replacing every instance of x that appears free in E with F.

The definition of free and bound mean variables have scopes. Only the rightmost x appears free in

$$(\lambda x . + (-x 1)) x 3$$

SO

$$(\lambda x . (\lambda x . + (-x 1)) x 3) 9 \rightarrow (\lambda x . + (-x 1)) 9 3$$

$$\rightarrow + (-9 1) 3$$

$$\rightarrow + 8 3$$

$$\rightarrow 11$$

Alpha-Conversion

One way to confuse yourself less is to do α -conversion: renaming a λ argument and its bound variables.

Formal parameters are only names: they are correct if they are consistent.

```
(\lambda x . (\lambda x . + (-x 1)) x 3) 9 \leftrightarrow (\lambda x . (\lambda y . + (-y 1)) x 3) 9
\rightarrow ((\lambda y . + (-y 1)) 9 3)
\rightarrow (+ (-9 1) 3)
\rightarrow (+8 3)
\rightarrow 11
```

Beta-Abstraction and Eta-Conversion

Running β -reduction in reverse, leaving the "meaning" of a lambda expression unchanged, is called *beta abstraction*:

$$+ 4 1 \leftarrow (\lambda x . + x 1) 4$$

Eta-conversion is another type of conversion that leaves "meaning" unchanged:

$$(\lambda x . + 1 x) \leftrightarrow_{\eta} (+ 1)$$

Formally, if F is a function in which x does not occur free,

$$(\lambda x \cdot F x) \leftrightarrow_{\eta} F$$

Reduction Order

The order in which you reduce things can matter.

$$(\lambda x \cdot \lambda y \cdot y) ((\lambda z \cdot z z) (\lambda z \cdot z z))$$

Two things can be reduced:

$$(\lambda z \cdot z z) (\lambda z \cdot z z)$$
$$(\lambda x \cdot \lambda y \cdot y) (\cdots)$$

However,

$$(\lambda z \cdot z z) (\lambda z \cdot z z) \rightarrow (\lambda z \cdot z z) (\lambda z \cdot z z)$$
$$(\lambda x \cdot \lambda y \cdot y) (\cdots) \rightarrow (\lambda y \cdot y)$$

Normal Form

A lambda expression that cannot be β -reduced is in *normal* form. Thus,

$$\lambda y \cdot y$$

is the normal form of

$$(\lambda x \cdot \lambda y \cdot y) ((\lambda z \cdot z z) (\lambda z \cdot z z))$$

Not everything has a normal form. E.g.,

$$(\lambda z \cdot z z) (\lambda z \cdot z z)$$

can only be reduced to itself, so it never produces an non-reducible expression.

Normal Form

Can a lambda expression have more than one normal form?

Church-Rosser Theorem I: If $E_1 \leftrightarrow E_2$, then there exists an expression E such that $E_1 \to E$ and $E_2 \to E$.

Corollary. No expression may have two distinct normal forms.

Proof. Assume E_1 and E_2 are distinct normal forms for E: $E \leftrightarrow E_1$ and $E \leftrightarrow E_2$. So $E_1 \leftrightarrow E_2$ and by the Church-Rosser Theorem I, there must exist an F such that $E_1 \to F$ and $E_2 \to F$. However, since E_1 and E_2 are in normal form, $E_1 = F = E_2$, a contradiction.

Normal-Order Reduction

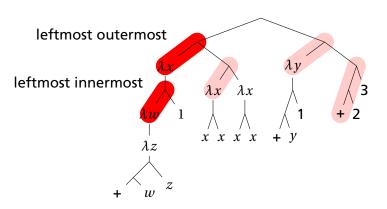
Not all expressions have normal forms, but is there a reliable way to find the normal form if it exists?

Church-Rosser Theorem II: If $E_1 \rightarrow E_2$ and E_2 is in normal form, then there exists a *normal order* reduction sequence from E_1 to E_2 .

Normal order reduction: reduce the leftmost outermost redex.

Normal-Order Reduction

$$\left(\left(\lambda x \cdot \left((\lambda w \cdot \lambda z \cdot + w z) 1\right)\right) \left((\lambda x \cdot x x) (\lambda x \cdot x x)\right)\right) \left((\lambda y \cdot + y 1) (+ 2 x)\right)$$



Recursion

Where is recursion in the lambda calculus?

$$FAC = \left(\lambda n \cdot IF \ (= n \ 0) \ 1 \ \left(* n \ (FAC \ (-n \ 1))\right)\right)$$

This does not work: functions are unnamed in the lambda calculus. But it is possible to express recursion as a function.

$$FAC = (\lambda n FAC ...)$$

$$\leftarrow_{\beta} (\lambda f . (\lambda n f ...)) FAC$$

$$= H FAC$$

That is, the factorial function, FAC, is a *fixed point* of the (non-recursive) function H:

$$H \,=\, \lambda f \, . \, \lambda n \, . \, IF \, (=\, n \; 0) \; 1 \; (*\, n \; (f \; (-\, n \; 1)))$$

Recursion

Let's invent a function Y that computes FAC from H, i.e., FAC = Y H:

$$FAC = H FAC$$

 $Y H = H (Y H)$

$$FAC \ 1 = Y H \ 1$$

$$= (\lambda f \cdot \lambda n \cdot IF (= n \ 0) \ 1 \ (* n \ (f \ (- n \ 1)))) \ (Y \ H) \ 1$$

$$\rightarrow (\lambda n \cdot IF (= n \ 0) \ 1 \ (* n \ ((Y \ H) \ (- n \ 1)))) \ 1$$

$$\rightarrow IF \ (= 1 \ 0) \ 1 \ (* 1 \ ((Y \ H) \ (- 1 \ 1)))$$

$$\rightarrow * 1 \ (Y \ H \ 0)$$

$$= * 1 \ ((\lambda f \cdot \lambda n \cdot IF \ (= n \ 0) \ 1 \ (* n \ (f \ (- n \ 1)))) \ (Y \ H) \ 0)$$

$$\rightarrow * 1 \ ((\lambda n \cdot IF \ (= n \ 0) \ 1 \ (* n \ (Y \ H \ (- n \ 1)))) \ 0)$$

$$\rightarrow * 1 \ (IF \ (= 0 \ 0) \ 1 \ (* 0 \ (Y \ H \ (- 0 \ 1))))$$

$$\rightarrow * 1 \ 1$$

The Y Combinator

Here's the eye-popping part: Y can be a simple lambda expression.

$$Y = \lambda f.(\lambda x.(f(x x))\lambda x.(f(x x)))$$

$$= \lambda f.(\lambda x. f(x x))(\lambda x. f(x x))$$

$$Y H = (\lambda f \cdot (\lambda x \cdot f (x x)) (\lambda x \cdot f (x x))) H$$

$$\rightarrow (\lambda x \cdot H (x x)) (\lambda x \cdot H (x x))$$

$$\rightarrow H ((\lambda x \cdot H (x x)) (\lambda x \cdot H (x x)))$$

$$\leftrightarrow H ((\lambda f \cdot (\lambda x \cdot f (x x)) (\lambda x \cdot f (x x))) H)$$

$$= H (Y H)$$

"Y: The function that takes a function f and returns $f(f(f(f(\cdots))))$ "

Prolog Execution

Query

?- nerd(stephen).

Facts nerd(X) :- techer(X). techer(stephen). → Search (Execution) Result yes

Simple Searching

Starts with the query:

```
?- nerd(stephen).
```

Can we convince ourselves that nerd(stephen) is true given the facts we have?

```
techer(stephen).
nerd(X) :- techer(X).
```

First says techer(stephen) is true. Not helpful.

Second says that we can conclude nerd(X) is true if we can conclude techer(X) is true. More promising.

Simple Searching

```
techer(stephen).
nerd(X) :- techer(X).
?- nerd(stephen).
```

Unifying nerd(stephen) with the head of the second rule, nerd(X), we conclude that X = stephen.

We're not done: for the rule to be true, we must find that all its conditions are true. X = stephen, so we want techer(stephen) to hold.

This is exactly the first clause in the database; we're satisfied. The query is simply true.

More Clever Searching

```
techer(stephen).
techer(todd).
nerd(X) :- techer(X).
?- nerd(X).
```

"Tell me about everybody who's provably a nerd."

As before, start with query. Rule only interesting thing.

Unifying nerd(X) with nerd(X) is vacuously true, so we need to establish techer(X).

Unifying techer(X) with techer(stephen) succeeds, setting X = stephen, but we're not done yet.

Unifying techer(X) with techer(todd) also succeeds, setting X = todd, but we're still not done.

Unifying techer(X) with nerd(X) fails, returning no.

The Prolog Environment

Database consists of Horn clauses. ("If a is true and b is true and ... and y is true then z is true".)

Each clause consists of terms, which may be constants, variables, or structures.

Constants: foo my_Const + 1.43

Variables: X Y Everybody My_var

Structures: rainy(rochester)

teaches(edwards, cs4115)

Structures and Functors

A structure consists of a functor followed by an open parenthesis, a list of comma-separated terms, and a close parenthesis:

```
"Functor"

paren must follow immediately

bin_tree(foo, bin_tree(bar, glarch))
```

What's a structure? Whatever you like.

A predicate nerd(stephen)
A relationship teaches(edwards, cs4115)
A data structure bin(+, bin(-, 1, 3), 4)

Unification

Part of the search procedure that matches patterns.

The search attempts to match a goal with a rule in the database by unifying them.

Recursive rules:

- A constant only unifies with itself
- Two structures unify if they have the same functor, the same number of arguments, and the corresponding arguments unify
- A variable unifies with anything but forces an equivalence

Unification Examples

The = operator checks whether two structures unify:

```
| ?- a = a.
                              % Constant unifies with itself
ves
| ?- a = b.
                              % Mismatched constants
no
| ?- 5.3 = a.
                              % Mismatched constants
no
| ?- 5.3 = X.
X = 5.3 ?;
                              % Variables unify
yes
\mid ?- foo(a,X) = foo(X,b).
                              % X=a required, but inconsistent
no
?- foo(a,X) = foo(X,a).
X = a
                              % X=a is consistent
ves
?- foo(X,b) = foo(a,Y).
X = a
Y = b
                              % X=a, then b=Y
ves
\mid ?- foo(X,a,X) = foo(b,a,c).
                              % X=b required, but inconsistent
no
```

The Searching Algorithm

```
search(goal g, variables e)

for each clause \mathcal{H}:=t_1,\ldots,t_n in the database

e=\text{unify}(g,\ h,\ e) in the order they appear if successful,

for each term t_1,\ldots,t_n,

e=\text{search}(t_k,\ e) if all successful, return e return no
```

Note: This pseudo-code ignores one very important part of the searching process!

Order Affects Efficiency

```
edge(a, b). edge(b, c).
edge(c, d). edge(d, e).
edge(b, e). edge(d, f).

path(X, X).

path(X, Y):-
    edge(X, Z), path(Z, Y).
```

```
path(a,a)

path(a,a)=path(X,X)

|

X=a

|

yes
```

Consider the query

```
?- path(a, a).
```

Good programming practice: Put the easily-satisfied clauses first.

Order Affects Efficiency

```
edge(a, b). edge(b, c).
edge(c, d). edge(d, e).
edge(b, e). edge(d, f).

path(X, Y) :-
    edge(X, Z), path(Z, Y).

path(X, X).
```

Consider the query

```
| ?- path(a, a).
```

Will eventually produce the right answer, but will spend much more time doing so.

```
path(a,a)
path(a,a)=path(X,Y)
      X=a Y=a
      edge(a,Z)
edge(a,Z) = edge(a,b)
        Z=b
      path(b,a)
```

Order Can Cause Infinite Recursion

```
edge(a, b). edge(b, c).
edge(c, d). edge(d, e).
edge(b, e). edge(d, f).

path(X, Y) :-
    path(X, Z), edge(Z, Y).

path(X, X).
```

Consider the query

```
| ?- path(a, a).
```



```
Goal
                 path(a,a)
                                   Unify
           path(a,a)=path(X,Y
                            Implies
                 X=a Y=a^{-1}
Subgoal
           path(a,Z) edge(Z,a)
     path(a,Z) = path(X,Y)
           X=a Y=Z
     path(a,Z) edge(Z,Z)
path(a,Z) = path(X,Y)
      X=a Y=Z
```

Prolog as an Imperative Language

A declarative statement such as

P if Q and R and S

can also be interpreted procedurally as

To solve P, solve Q, then R, then S.

This is the problem with the last path example.

```
path(X, Y) :-
path(X, Z), edge(Z, Y).
```

"To solve P, solve P..."

Cuts

Ways to shape the behavior of the search:

- Modify clause and term order.
 Can affect efficiency, termination.
- "Cuts" Explicitly forbidding further backtracking.



When the search reaches a cut (!), it does no more backtracking.

```
techer(stephen) :- !.
techer(todd).
nerd(X) :- techer(X).

| ?- nerd(X).

X = stephen
ves
```

