Scanning and Parsing

Stephen A. Edwards

Columbia University

Spring 2017



The First Question

How do you represent one of many things?

Compilers should accept many programs; how do we describe which one we want?


Use continuously varying values?



Very efficient, but has serious noise issues

Edison Model B Home Cylinder phonograph, 1906

The ENIAC: Programming with Spaghetti



Have one symbol per thing?



Works nicely when there are only a few things

Sholes and Glidden Typewriter, E. Remington and Sons, 1874

Have one symbol per thing?






Not so good when there are many, many things

Nippon Typewriter SH-280, 2268 keys

Solution: Use a Discrete Combinatorial System

Use combinations of a small number of things to represent (exponentially) many different things.



Every Human Writing System Does This



Hieroglyphics (24+)



Cuneiform (1000 - 300)



Sanskrit (36)



Chinese (214 - 4000)



IBM Selectric (88-96)



Mayan (100)




Roman (21-26)

The Second Question

How do you describe only certain combinations?

Compilers should only accept correct programs; how should a compiler check that its input is correct?

Just List Them?



Gets annoying for large numbers of combinations

Just List Them?

A A A A A Budget Moving		A A A A A A A A A A A A Class Above	AAAAAAAAAAAAAA
16 WilbyCr _ 241-5468	A A A A A A A CBS Moving	Limousine 173 DanforthAv . 465-5643	Towing 18 Canso 245-7676
A A A A Canadian Mini-Warehouse Properties 5399 EqlintonW 620-1577	130 Lansdowne . 533-7139 A A A A A A A A Dream Girls	AAAAAAAAAAA Cross Movers 1232-B Woodbine , 423-0239	AAAAAAAAAAAA
1001 ArrowRd	A A A A A A A A A Big Apple Escort	AAAAAAAAAAAMiss	Robertson Moving&Storage 236 NorthQueen , 620-1212
24 JeffersonAv	Service . 465-2767	Victoria 967-7176	AAAAAAAAAAAAAAAAAAAAA
4120 FinchE 298-3126 A A A A A Critter Control 201-4711	AAAAAAAA Accident And	A A A A A A A A A A A A A Payless	Rezz. 652-5252
A A A A A Critter Control	Accompanying Injuries&Criminal	Escorts 485-5333	A A A A A A A A A A A A A A A A A Access
A A A A Critter Control	Practice 1018 FinchW _ 663-2211	AAAAAAAAAAAA	Law , 784-2020
100 Burncrest Unionville . 410-8727	A A A A A A A A A Accident	A A A A A A A 700 LawrenceAvW _ 256-1600	A A A A A A A A A A A A A A A A Accident
A A A A A Devco Glass	Accompanying Injuries&Criminal Practice 1018 FinchW 663-2211	AAAAAAAAAAAAAAAAAAAAAAAAAAAAAAAAAAAAAA	Accompanying Injuries&Criminal
Toronto East	AAAAAAAA China Blue Escort	AAAAAAAAAAAAA	Practice 1000 FinchW , 663-2211
A A A A A Eevening Rendezvous 929-6848	Service 323-9522	AAAAAAAAAAAA	A A A A A A A A A A A A A A A A A A A
AAAAA Elf Mini Storage	A A A A A A A A A A AAABCO Door Co	Mannie Zeller 255 DuncanMilRd . 441-9500	Claims 2 StClairW, 944-2313 A A A A A A A A A A A A A A A A Account
555 TretheweyDr ; 247-6294	1860 BonhillRd Mississauga , 748-3667	AAAAAAAAAAAA	Ability 2 SheppardAvE 224-0750
A A A A A European	A A A A A A A A A A Action Law	A A A A A A A A A A A A A A Cohen&	A A A A A A A A A A A A A A A Advant-
AAAAA Expert Movers 16 WilbyCr 242-7478	5233 DundasStW 253-0888	Associates 1 StClairE _ 323-0907	Edge Door Systems . 222-8322
A A A A A Jewel Of The Orient 929-9975	A A A A A A A A A A A Alert Auto	AAAAAAAAAAA	AAAAAAAAAAAAA
A A A A A Limousine Connection	Glass . 398-4585 Or 599-3410	A A A A A A A A A A A A A A A Aabaco Transmissions 285 OldKingston, 287-0000	Executive's Choice 929-9390
The 967-5466 A A A A Mature Escorts	Or	A A A A A A A A A A A A A A	AAAAAAAAAAA
A A A A A Mature Escorts	Inc 1190 MeyersideDr 213-5660	A A A A A A A A A A A A A A A	Automatic Garage Doors
A A A A A Neal Professional Moving	A A A A A A A A A A Auto Glass	Movers&Storage 17 Canso . 242-6662	64 Clarkson _ 785-7820
Systems 2480 LawrenceAvE . 285-6325	Hotline _ 283-0042	AAAAAAAAAAAAAAAAA	Etobicoke 252-5686 A A A A A A A A A A A A A A A Cross
A A A A A Prince Claude Moving 287-6701	A A A A A A A A A A Collins&Greig	A A A A A A A A Abba Movers&	Alarms 280 Consumers 494-9777
AAAAA Silk Stockings	Cartage Ltd 33 Coronet , 239-2991	Storage _ 366-0237	A A A A A A A A A A A A A A A Blegant
A A A A A Woodbine Moving&Storage Ltd	A A A A A A A A A Competition Auto	AAAAAAAAAAAA	Mature Escorts 923-3333
65 Crockford 751-4900 A A A A A A Alert Glass&Mirror 638-1989	Glass 223-1292	A A A A A A A A A A A A A Access 14-A Hazelton . 964-0138	AAAAAAAAAAAA
A A A A A A A All Star Movers	A A A A A A A A A Competition Auto	A A A A A A A A A A A A A A A A	Professional Express System
603 Evans . 259-1578		A A A A A A A A A A A A A Adrian The	425 AdelaideW . 504-9111
A A A A A A Armstrong Moving&	A A A A A A A A A Competition Auto Glass 410-7693	Mover 64 StClairW . 944-2018	A A A A A A A A A A A A A A Sweet
Storage 233-2477	A A A A A A A A A A A International	AAAAAAAAAAAAAAAAA	Escorts&You_ 259-3940 A AAAA AAAA AAAA AAAA AAAA Anthony De
A A A A A A HSL Moving&Storage	Escorts 929-6848	A A A A A Abba Auto Collision&	Marco 1205 StClairW . 651-2299
603 Evans . 253-7290	A A A A A A A A A A A Jewel Dating&Escort	Glass . 777-9595	A AAAA AAAA AAAA AAAA Domenic
A A A A A Middup Moving&Storage	Service . 461-0629	AAAAAAAAAAAA	Tagliola 1205 StClairW , 651-2299
60 EsnaParkDr , 494-9451	A A A A A A A A A A Marketing	A A A A A A A A A A Armor Lock And	AAAAAAAAAAAAAAAAAAAAAAAAAAAAAAAAAAAAAA
A A A A A 1 Moving&Storage	Services . 413-0444	Safe 6083 Yonge 225-5589	Available 465-9191
637 Lansdowne _ 516-3536 A A A A A A Prestige Movers	A A A A A A A A A A Nothing But Class 595-1884	A A A A A A A A A A A A A A A A A A A	AAAAAAAAAAAAAAAA A Touch Of
	A A A A A A A A A A On The Wild Side	Canada 38 Garnforth , 285-6002	Class Escort Service 461-8110
AAAAAA South Western Ontario Wildlife	Sensational Female Escort Service 255-1320	AAAAAAAAAAAAA	Apple Auto Glass
Removal . 690-4066	A A A A A A A A A A The Good Life Clubs	AAAAAAAAAA	No Charge-Dial
AAAAAA Speedy Moving	21 McCaul_ 979-1422	250 SheppardAvE	AAAAAAAAAAAAAAAAAA
124 Crockford _ 285-6084	1126 FinchW	If Busy Call	Cardinal Custom Building 2 BloorW _ 966-4728
A-A-A-A-A Speedy Moving	1191 Kennedy	33 Isabella	A A A A A A A L U Student Movers 693-2403
1540 VictoriaPark . 751-9532	302 TheEastMail	55 TownCentre Court	A A A AAABCO Door Co
A A A A A A A Across The World Courier	A A A A A A A A A A A A A A A A A A A	AAAAAAAAAAA	1860 BonhillRd Mississauga
425 AdelaideW . 504-0008 A A A A A A A Auto Glass	Aggressive Defence 4950 YongeSt 221-7108	A A A A A A A A A A A A A A A A A A A	Toronto 748-3667
855 Alness , 663-8676	A A A A A A A A A A A Campbell Moving	A A A A A A Law 305 Milner . 299-6688	A A A A A A B S Movers
AAAAAA California Dreams Escort	Systems . 265-4433	*****************	643 LansdowneAv . 588-1499
	A A A A A A A A A A A A -1 Windshields To	Action Law 5233 DundasStW _ 253-0888	A AA AABBCCDEF Locksmith 80 StClairE 922-2255
AAAAAA California Dreams Massage	Go 159 Dyneyor 787-8039	AAAAAAAAAAAAAAAAA	A A A A A B C Movers Inc
Service 323-3899	A A A A A A A A A A A Sunset	Allan&Associates 401 Bay, 363-5431	6 Columbus ; 535-3413
AAAAAA National Auto Glass	Escorts , 622-1177	***************************************	A A A A A G B Best Movers 503-9321
562 Kipling . 503-3833	A A A A A A A A A A A Best Of The	W Auto Glass 821 Kipling 233-4773	AAAAA M O I Moving Systems
A A A A A A A Night&Day 929-9975	Best. 929-3039	AAAAAAAAAAAAAAAA	955 Middlefield , 299-4239
AAAAAA Strip 'N Tell 964-7877	A A A A A A A A A A A A Bill&Son Towing	Alarms 557 DixonRd . 247-0000	A A A A&B Moving 900 CaledoniaRd 787-4964
A A A A A A A Unforgettable Escorts _ 398-5337 A A A A A A A A A Automated Door	286 RoyalYork , 255-8518	A A A A A A A A A A A A A A B Towing 18 Canso 245-7676	A A AABBBEE Locksmiths
Systems 22 Jutland . 255-7127		10Wing 18 Canso , 245-7676	A A A ABC Glass Supply 11 Concord 531-1548 AAAABCO Door&Window Co
AAAAAAA California Beach Club Escort			1860 BonhillRd Mississauga

Choices: CS Research Jargon Generator

Pick one from each column

an integrated a parallel a virtual an interactive a responsive a synchronized a balanced a virtual a meta-level

mobile
functional
programmable
distributed
logical
digital
concurrent
knowledge-based
multimedia

network preprocessor compiler system interface protocol architecture database algorithm

E.g., "a responsive knowledge-based preprocessor."

http://www.cs.purdue.edu/homes/dec/essay.topic.generator.html

SCIgen: An Automatic CS Paper Generator

Rooter: A Methodology for the Typical Unif of Access Points and Redundancy

Jeremy Stribling, Daniel Aguayo and Maxwell Krohn

ABSTRACT

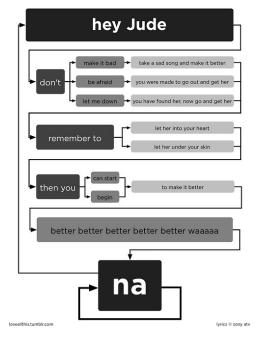
Many physicists would agree that, had it not been for congestion control, the evaluation of web browsers might never have occurred. In fact, few hackers worldwide would disagree with the essential unification of voice-over-IP and public-private key pair. In order to solve this riddle, we confirm that SMPs can be made stochastic, cacheable, and interposable.

I. Introduction

Many scholars would agree that, had it not been for active networks, the simulation of Lamport clocks might never have occurred. The notion that end-users synchronize with the investigation of Markov models is rarely outdated. A theoretical grand challenge in theory is the important unification

II. ARCHITECTURE

Our research is principled. Consider the early Martin and Smith; our model is similar,



http://loveallthis.tumblr.com/post/506873221

How about more structured collections of things?

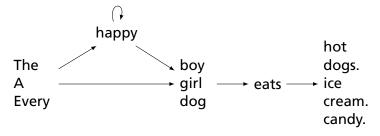
The boy eats hot dogs.

The dog eats ice cream.

Every happy girl eats candy.

A dog eats candy.

The happy happy dog eats hot dogs.



Pinker, The Language Instinct

Lexical Analysis

Lexical Analysis (Scanning)

Translate a stream of characters to a stream of tokens











f o o
$$_{-}$$
 = $_{-}$ a + $_{-}$ bar (0 , $_{-}$ 42 , $_{-}$ q) ;

EQUALS | ID | PLUS | ID | LPAREN | NUM | COMMA

LPAREN SEMI

Token	Lexemes	Pattern
EQUALS	=	an equals sign
PLUS	+	a plus sign
ID	a foo bar	letter followed by letters or digits
NUM	0 42	one or more digits

Lexical Analysis

Goal: simplify the job of the parser and reject some wrong programs, e.g.,

```
%#@$^#!@#%#$
```

is not a C program[†]

Scanners are usually much faster than parsers.

Discard as many irrelevant details as possible (e.g., whitespace, comments).

Parser does not care that the the identifer is "supercalifragilistic expialidocious."

Parser rules are only concerned with tokens.

† It is what you type when your head hits the keyboard

Describing Tokens

Alphabet: A finite set of symbols

Examples: { 0, 1 }, { A, B, C, ..., Z }, ASCII, Unicode

String: A finite sequence of symbols from an alphabet

Examples: ϵ (the empty string), Stephen, $\alpha\beta\gamma$

Language: A set of strings over an alphabet

Examples: \emptyset (the empty language), { 1, 11, 111, 1111 }, all English words, strings that start with a letter followed by any sequence of letters and digits

Operations on Languages

Let $L = \{ \epsilon, wo \}, M = \{ man, men \}$

Concatenation: Strings from one followed by the other

 $LM = \{ \text{ man, men, woman, women } \}$

Union: All strings from each language

 $L \cup M = \{\epsilon, wo, man, men \}$


Kleene Closure: Zero or more concatenations

 $M^* = \{\epsilon\} \cup M \cup MM \cup MMM \cdots = \{\epsilon, \text{ man, men, manman, manmen, menman, menman, manmanman, manmanman, manmenman, } \ldots \}$

Kleene Closure

"*" is named after Stephen Cole Kleene, the inventor of regular expressions, who pronounced his last name "CLAY-nee."

His son Ken writes "As far as I am aware this pronunciation is incorrect in all known languages. I believe that this novel pronunciation was invented by my father."



Regular Expressions over an Alphabet Σ

A standard way to express languages for tokens.

- 1. ϵ is a regular expression that denotes $\{\epsilon\}$
- 2. If $a \in \Sigma$, a is an RE that denotes $\{a\}$
- 3. If r and s denote languages L(r) and L(s),

$$(r) \mid (s)$$
 denotes $L(r) \cup L(s)$
 $(r)(s)$ $\{tu: t \in L(r), u \in L(s)\}$
 $(r)^*$ $\bigcup_{i=0}^{\infty} L(r)^i$
where $L(r)^0 = \{\epsilon\}$
and $L(r)^i = L(r)L(r)^{i-1}$

Regular Expression Examples

$$\Sigma = \{a, b\}$$

Regexp.	Language
$a \mid b$	$\{a,b\}$
$(a \mid b)(a \mid b)$	$\{aa, ab, ba, bb\}$
a^*	$\{\epsilon, a, aa, aaa, aaaa, \ldots\}$
$(a \mid b)^*$	$\{\epsilon, a, b, aa, ab, ba, bb, aaa, aab, aba, abb, \ldots\}$
$a \mid a^*b$	$\{a,b,ab,aab,aaab,aaaab,\ldots\}$

Specifying Tokens with REs

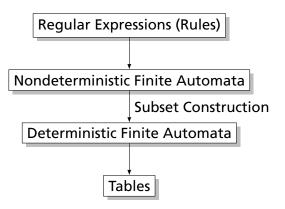
```
Typical choice: \Sigma = \mathsf{ASCII} characters, i.e., \{\_,!,",\#,\$,\ldots,0,1,\ldots,9,\ldots,A,\ldots,Z,\ldots,\sim\}
```

letters: $A \mid B \mid \cdots \mid Z \mid a \mid \cdots \mid z$

digits: $0 | 1 | \cdots | 9$

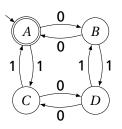
identifier: letter(letter | digit)*

Implementing Scanners Automatically



Nondeterministic Finite Automata

"All strings containing an even number of 0's and 1's"



1. Set of states

$$S: \left\{ \begin{array}{c|c} A & B & C & D \end{array} \right\}$$

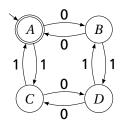
- 2. Set of input symbols Σ : {0,1}
- 3. Transition function $\sigma: S \times \Sigma_{\epsilon} \to 2^S$

state	ϵ	0	1
\overline{A}	Ø	$\{B\}$	{ <i>C</i> }
B	Ø	$\{A\}$	$\{D\}$
C	Ø	$\{D\}$	$\{A\}$
D	Ø	{ <i>C</i> }	$\{B\}$

- **4.** Start state $s_0: (A)$
- 5. Set of accepting states $F: \{ (A) \}$

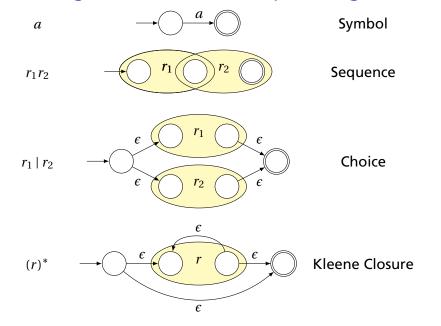
The Language induced by an NFA

An NFA accepts an input string x iff there is a path from the start state to an accepting state that "spells out" x.



Show that the string "010010" is accepted.

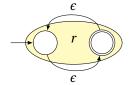
Translating REs into NFAs (Thompson's algorithm)



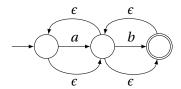
Why So Many Extra States and Transitions?

Invariant: Single start state; single end state; at most two outgoing arcs from any state: helpful for simulation.

What if we used this simpler rule for Kleene Closure?



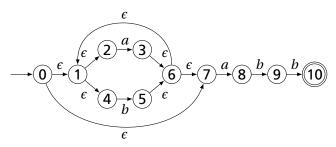
Now consider a^*b^* with this rule:



Is this right?

Translating REs into NFAs

Example: Translate $(a \mid b)^*abb$ into an NFA. Answer:



Show that the string "aabb" is accepted. Answer:

$$\longrightarrow 0 \xrightarrow{\epsilon} 1 \xrightarrow{\epsilon} 2 \xrightarrow{a} 3 \xrightarrow{\epsilon} 6 \xrightarrow{\epsilon} 7 \xrightarrow{a} 8 \xrightarrow{b} 9 \xrightarrow{b} 10$$

Simulating NFAs

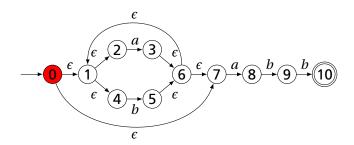
Problem: you must follow the "right" arcs to show that a string is accepted. How do you know which arc is right?

Solution: follow them all and sort it out later.

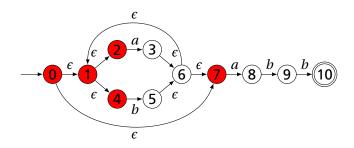
"Two-stack" NFA simulation algorithm:

- 1. Initial states: the ϵ -closure of the start state
- 2. For each character c,
 - New states: follow all transitions labeled c
 - Form the ϵ -closure of the current states
- Accept if any final state is accepting

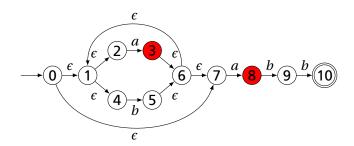
Simulating an NFA: ·aabb, Start



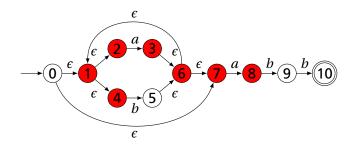
Simulating an NFA: $\cdot aabb$, ϵ -closure



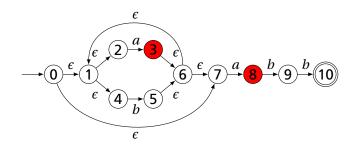
Simulating an NFA: a·abb



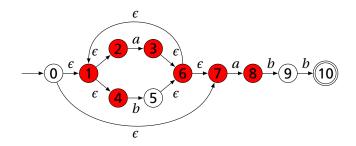
Simulating an NFA: $a \cdot abb$, ϵ -closure



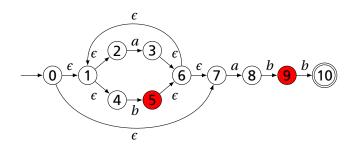
Simulating an NFA: $aa \cdot bb$



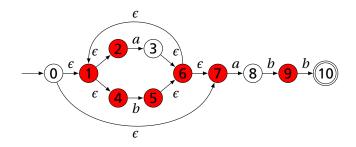
Simulating an NFA: $aa \cdot bb$, ϵ -closure



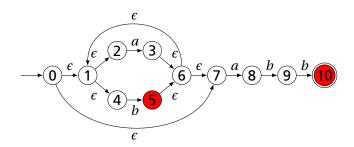
Simulating an NFA: $aab \cdot b$



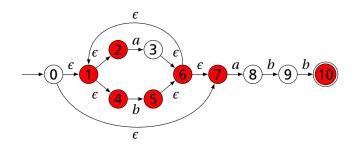
Simulating an NFA: $aab \cdot b$, ϵ -closure



Simulating an NFA: aabb.



Simulating an NFA: aabb., Done



Deterministic Finite Automata

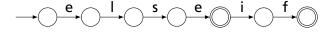
Restricted form of NFAs:

- No state has a transition on ϵ
- ► For each state *s* and symbol *a*, there is at most one edge labeled *a* leaving *s*.

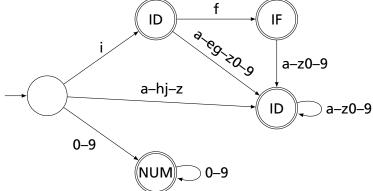
Differs subtly from the definition used in COMS W3261 (Sipser, *Introduction to the Theory of Computation*)

Very easy to check acceptance: simulate by maintaining current state. Accept if you end up on an accepting state. Reject if you end on a non-accepting state or if there is no transition from the current state for the next symbol.

Deterministic Finite Automata



Deterministic Finite Automata

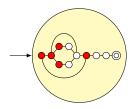


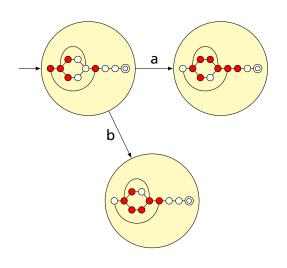
Building a DFA from an NFA

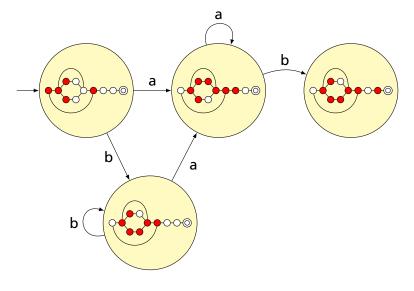
Subset construction algorithm

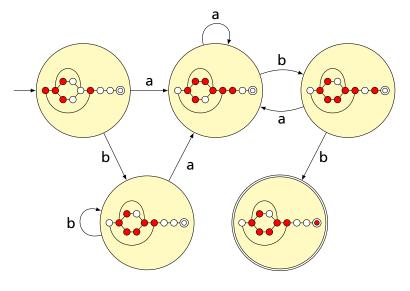
Simulate the NFA for all possible inputs and track the states that appear.

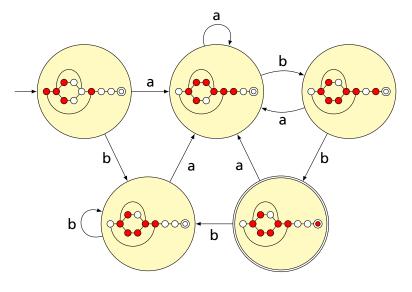
Each unique state during simulation becomes a state in the DFA.



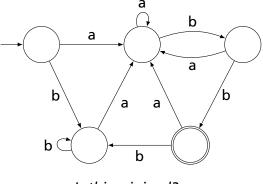






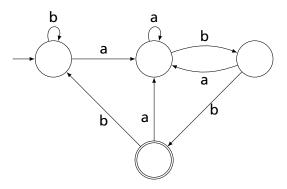


Result of subset construction for $(a \mid b)^*abb$



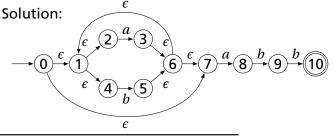
Is this minimal?

Minimized result for $(a \mid b)^*abb$

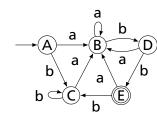


Transition Table Used In the Dragon Book

Problem: Translate $(a \mid b)^*abb$ into an NFA and perform subset construction to produce a DFA.



NFA State	DFA State	а	b
{0,1,2,4,7}	А	В	C
{1,2,3,4,6,7,8}	В	В	D
{1,2,4,5,6,7}	C	В	C
{1,2,4,5,6,7,9}	D	В	Ε
{1,2,4,5,6,7,10}	E	В	С



Subset Construction

An DFA can be exponentially larger than the corresponding NFA.

n states versus 2^n

Tools often try to strike a balance between the two representations.

Ocamllex

Lexical Analysis with

Constructing Scanners with Ocamllex

```
scanner.mll ocamllex scanner.ml
```

An example:

scanner.mll

Ocamllex Specifications

```
(* Header: verbatim OCaml code; mandatory *)
(* Definitions: optional *)
let ident = regexp
let ...
(* Rules: mandatory *)
rule entrypoint1 [arg1 ... argn] =
 parse pattern1 { action (* OCaml code *) }
       patternn { action }
and entrypoint2 [arg1 ... argn]} =
  . . .
and ...
  (* Trailer: verbatim OCaml code; optional *)
```

Patterns (In Order of Decreasing Precedence) Pattern Meaning

'c'	A single character	
_	Any character (underline)	
eof	The end-of-file	
"foo"	A literal string	
['1' '5' 'a'-'z']	"1," "5," or any lowercase letter	
[^ '0'-'9']	Any character except a digit	
(pattern)	Grouping	
identifier	A pattern defined in the let section	
pattern *	Zero or more <i>pattern</i> s	
pattern +	One or more <i>patterns</i>	
pattern ?	Zero or one <i>pattern</i> s	
pattern ₁ pattern ₂	$pattern_1$ followed by $pattern_2$	
pattern ₁ pattern ₂	Either $pattern_1$ or $pattern_2$	
pattern as id	Bind the matched pattern to variable io	

An Example

```
{ type token = PLUS | IF | ID of string | NUM of int }
let letter = ['a'-'z' 'A'-'Z']
let \ digit = ['0'-'9']
rule token =
parse [' ' '\n' '\t'] { token lexbuf } (* Ignore whitespace *)
    | '+' { PLUS }
                                     (* A symbol *)
    | "if" { IF }
                                     (* A keyword *)
                                     (* Identifiers *)
    | letter (letter | digit | '_')* as id { ID(id) }
                                     (* Numeric literals *)
    | digit+ as lit { NUM(int_of_string lit) }
    and comment =
 parse "*/" { token lexbuf } (* Return to normal scanning *)
     | _ { comment lexbuf } (* Ignore other characters *)
```

Free-Format Languages

Typical style arising from scanner/parser division

Program text is a series of tokens possibly separated by whitespace and comments, which are both ignored.

- keywords (if while)
- punctuation (, (+)
- identifiers (foo bar)
- ▶ numbers (10 -3.14159e+32)
- strings ("A String")

Free-Format Languages

Java C C++ C# Algol Pascal Some deviate a little (e.g., C and C++ have a separate preprocessor)

But not all languages are free-format.

FORTRAN 77

FORTRAN 77 is not free-format. 72-character lines:



When column 6 is not a space, line is considered part of the previous.

Fixed-length line works well with a one-line buffer.

EDECOM MACROS ADMINISTRAÇÃO DE CAMPA DE

Makes sense on punch cards.

Python

The Python scripting language groups with indentation

```
i = 0
while i < 10:
    i = i + 1
    print i  # Prints 1, 2, ..., 10

i = 0
while i < 10:
    i = i + 1
print i  # Just prints 10</pre>
```

This is succinct, but can be error-prone.

How do you wrap a conditional around instructions?

Syntax and Language Design

Does syntax matter? Yes and no

More important is a language's semantics—its meaning.

The syntax is aesthetic, but can be a religious issue.

But aesthetics matter to people, and can be critical.

Verbosity does matter: smaller is usually better.

Too small can be problematic: APL is a succinct language with its own character set.

There are no APL programs, only puzzles.

Syntax and Language Design

Some syntax is error-prone. Classic fortran example:

```
DO 5 I = 1,25 ! Loop header (for i = 1 to 25) DO 5 I = 1.25 ! Assignment to variable DO5I
```

Trying too hard to reuse existing syntax in C++:

```
vector< vector<int> > foo;
vector<vector<int>> foo; // Syntax error
```

C distinguishes > and >> as different operators.

Bjarne Stroustrup tells me they have finally fixed this.

Modeling Sentences

Simple Sentences Are Easy to Model

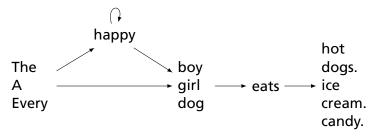
The boy eats hot dogs.

The dog eats ice cream.

Every happy girl eats candy.

A dog eats candy.

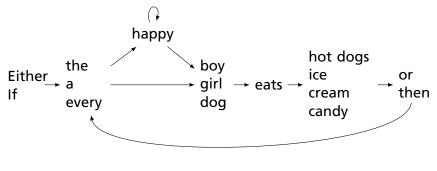
The happy happy dog eats hot dogs.



Richer Sentences Are Harder

If the boy eats hot dogs, then the girl eats ice cream.

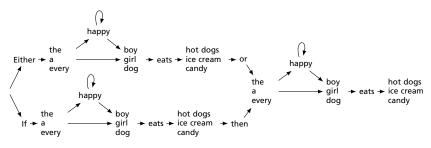
Either the boy eats candy, or every dog eats candy.



Does this work?

Automata Have Poor Memories

Want to "remember" whether it is an "either-or" or "if-then" sentence. Only solution: duplicate states.



Automata in the form of Production Rules

Problem: automata do not remember where they've been

```
S \rightarrow \text{Either } A
S \rightarrow \mathsf{Tf} A
A \rightarrow the B
A \rightarrow the C
A \rightarrow a B
                                                                    B: happy
A \rightarrow a C
                                                         A:
                                                                                                                      E:
                                            S:
                                                                                                                                       F:
                                                       the
                                                                                      bov
                                                                                                                 hot dogs
A \rightarrow \text{every } B
                                         Either
                                                                                              ➤ D: eats
                                                                                      girl
                                                                                                                 ice cream
                                                                                                                                    then
A \rightarrow \text{everv } C
                                                       every
                                                                                      dog
                                                                                                                 candy
B \rightarrow \text{happy } B
B \rightarrow \text{happy } C
C \rightarrow \text{bov } D
C \rightarrow \text{girl } D
C \rightarrow \text{dog } D
D \rightarrow \text{eats } E
E \rightarrow \text{hot dogs } F
E \rightarrow \text{ice cream } F
E \rightarrow \text{candy } F
F \rightarrow \text{ or } A
F \rightarrow then A
F \rightarrow \epsilon
```

Solution: Context-Free Grammars

Context-Free Grammars have the ability to "call subroutines:"

```
S \rightarrow \text{ Either } P, \text{ or } P. \text{ Exactly two } Ps
```

 $S \rightarrow \text{ If } P$, then P.

 $P \rightarrow A H N$ eats O One each of A, H, N, and O

 $A \rightarrow \text{the}$

 $A \rightarrow a$

 $A \rightarrow \text{every}$

 $H \rightarrow \text{happy } H$

 $H \rightarrow \epsilon$

 $N \rightarrow \text{boy}$

 $N \rightarrow \text{girl}$

 $N \rightarrow \log$

 $O \rightarrow \text{hot dogs}$

 $O \rightarrow \text{ice cream}$

 $O \rightarrow \text{candy}$

One such of A. H. M. and C

H is "happy" zero or more times

A Context-Free Grammar for a Simplified C

```
program \rightarrow \epsilon \mid program \ vdecl \mid program \ fdecl
     fdecl \rightarrow id ( formals ) { vdecls stmts }
 formals \rightarrow id \mid formals, id
   vdecls → vdecl | vdecls vdecl
    vdecl \rightarrow int id :
    stmts \rightarrow \epsilon \mid stmts \ stmt
     stmt \rightarrow expr; | return expr; | { stmts } | if ( expr ) stmt |
                if ( expr ) stmt else stmt |
                for ( expr ; expr ; expr ) stmt|while ( expr ) stmt
```

 $expr \rightarrow lit \mid id \mid id (actuals) \mid (expr) \mid$

```
expr + expr|expr - expr|expr * expr|expr / expr|
expr == expr|expr != expr|expr < expr|expr <= expr|
expr > expr|expr >= expr|expr = expr
actuals → expr|actuals, expr
```

Constructing Grammars

and Ocamlyacc

Parsing

Objective: build an abstract syntax tree (AST) for the token sequence from the scanner.

$$2 * 3 + 4 \Rightarrow \begin{pmatrix} & & & \\ & & &$$

Goal: verify the syntax of the program, discard irrelevant information, and "understand" the structure of the program.

Parentheses and most other forms of punctuation removed.

Ambiguity

One morning I shot an elephant in my pajamas.

Ambiguity

One morning I shot an elephant in my pajamas. How he got in my pajamas I don't know. —Groucho Marx

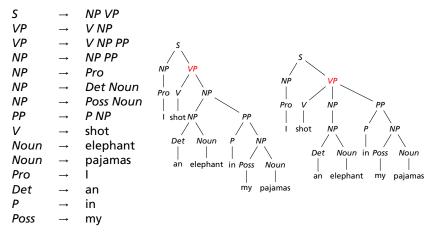






Ambiguity in English

I shot an elephant in my pajamas



Jurafsky and Martin, Speech and Language Processing

The Dangling Else Problem

Who owns the else?

Grammars are usually ambiguous; manuals give disambiguating rules such as C's:

As usual the "else" is resolved by connecting an else with the last encountered elseless if.

The Dangling Else Problem

```
stmt : IF expr THEN stmt | IF expr THEN stmt ELSE stmt
```

Problem comes after matching the first statement. Question is whether an "else" should be part of the current statement or a surrounding one since the second line tells us "stmt ELSE" is possible.

The Dangling Else Problem

Some languages resolve this problem by insisting on nesting everything.

E.g., Algol 68:

"fi" is "if" spelled backwards. The language also uses do-od and case-esac.

Another Solution to the Dangling Else Problem

Idea: break into two types of statements: those that have a dangling "then" ("dstmt") and those that do not ("cstmt"). A statement may be either, but the statement just before an "else" must not have a dangling clause because if it did, the "else" would belong to it.

We are effectively carrying an extra bit of information during parsing: whether there is an open "then" clause. Unfortunately, duplicating rules is the only way to do this in a context-free grammar.

Ambiguous Arithmetic

Ambiguity can be a problem in expressions. Consider parsing

$$3 - 4 * 2 + 5$$

with the grammar

 $e \rightarrow e + e \mid e - e \mid e * e \mid e \mid e \mid N$

Operator Precedence and Associativity

Usually resolve ambiguity in arithmetic expressions

Like you were taught in elementary school:

"My Dear Aunt Sally"

Mnemonic for multiplication and division before addition and subtraction.

Operator Precedence

Defines how "sticky" an operator is.

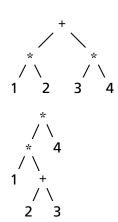
$$1 * 2 + 3 * 4$$

* at higher precedence than +:

$$(1 * 2) + (3 * 4)$$

+ at higher precedence than *:

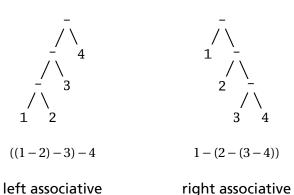
$$1 * (2 + 3) * 4$$



Associativity

Whether to evaluate left-to-right or right-to-left Most operators are left-associative

$$1 - 2 - 3 - 4$$



Fixing Ambiguous Grammars

A grammar specification:

```
expr :
    expr PLUS expr
| expr MINUS expr
| expr TIMES expr
| expr DIVIDE expr
| NUMBER
```

Ambiguous: no precedence or associativity.

Ocamlyacc's complaint: "16 shift/reduce conflicts."

Assigning Precedence Levels

Split into multiple rules, one per level

```
expr : expr PLUS expr
| expr MINUS expr
| term

term : term TIMES term
| term DIVIDE term
| atom

atom : NUMBER
```

Still ambiguous: associativity not defined

Ocamlyacc's complaint: "8 shift/reduce conflicts."

Assigning Associativity

Make one side the next level of precedence

```
expr : expr PLUS term
| expr MINUS term
| term

term : term TIMES atom
| term DIVIDE atom
| atom

atom : NUMBER
```

This is left-associative.

No shift/reduce conflicts.

Statement separators/terminators

C uses; as a statement terminator.

```
if (a<b)
  printf("a less");
else {
  printf("b"); printf(" less");
}</pre>
```

Pascal uses; as a statement separator.

```
if a < b then
  writeln('a less')
else begin
  write('a'); writeln(' less')
end</pre>
```

Pascal later made a final; optional.

Ocamlyacc Specifications

```
%{
    (* Header: verbatim OCaml; optional *)
%}

/* Declarations: tokens, precedence, etc. */
%%

/* Rules: context-free rules */
%%

(* Trailer: verbatim OCaml; optional *)
```

Declarations

- %token symbol . . .Define symbol names (exported to .mli file)
- %token < type > symbol . . .Define symbols with attached attribute (also exported)
- %start symbol ...Define start symbols (entry points)
- %type < type > symbol ...
 Define the type for a symbol (mandatory for start)
- ▶ %left symbol ...
- %right symbol ...
- %nonassoc symbol ...
 Define predecence and associtivity for the given symbols, listed in order from lowest to highest precedence

Rules

```
nonterminal :
    symbol ... symbol { semantic-action }
    | ...
| symbol ... symbol { semantic-action }
```

- nonterminal is the name of a rule, e.g., "program," "expr"
- symbol is either a terminal (token) or another rule
- semantic-action is OCaml code evaluated when the rule is matched
- ▶ In a semantic-action, \$1, \$2, ... returns the value of the first, second, ... symbol matched
- A rule may include "%prec symbol" to override its default precedence

An Example .mly File

```
%token <int> TNT
%token PLUS MINUS TIMES DIV LPAREN RPAREN EOL
%left PLUS MINUS /* lowest precedence */
%left TIMES DIV
%nonassoc UMINUS /* highest precedence */
%start main /* the entry point */
%type <int> main
%%
main:
                         { $1 }
   expr EOL
expr:
   TNT
                         { $1 }
   LPAREN expr RPAREN { $2 }
  expr PLUS expr { $1 + $3 }
  expr MINUS expr { $1 - $3 }
  expr TIMES expr { $1 * $3 }
  expr DIV expr { $1 / $3 }
  MINUS expr %prec UMINUS { - $2 }
```

Parsing Algorithms

Parsing Context-Free Grammars

There are $O(n^3)$ algorithms for parsing arbitrary CFGs, but most compilers demand O(n) algorithms.

Fortunately, the LL and LR subclasses of CFGs have O(n) parsing algorithms. People use these in practice.

e

- $1: e \rightarrow t + e$
- $2:e \rightarrow t$
- $3: t \rightarrow \text{Id} * t$
- $4:t \to \mathsf{Id}$

At each step, expand the rightmost nonterminal.

nonterminal

"handle": The right side of a production

 $1: e \rightarrow t + e$

 $2:e \rightarrow t$

 $3: t \rightarrow \text{Id} * t$

 $4:t \rightarrow \mathsf{Id}$

t + e

At each step, expand the rightmost nonterminal.

nonterminal

"handle": The right side of a production

 $1: e \rightarrow t + e$

 $2:e \rightarrow t$

 $3: t \rightarrow \text{Id} * t$

 $4:t \rightarrow \mathsf{Id}$

$$t + e$$
 $t + t$

At each step, expand the rightmost nonterminal.

nonterminal

"handle": The right side of a production

```
1: e \rightarrow t + e
2: e \rightarrow t
3: t \rightarrow \mathbf{Id} * t
4: t \rightarrow \mathbf{Id}
```

At each step, expand the rightmost nonterminal.

"handle": The right side of a production

```
1: e \rightarrow t + e
2: e \rightarrow t
3: t \rightarrow \text{Id} * t
4: t \rightarrow \text{Id}
t + e
t + t
t + t
```

At each step, expand the rightmost nonterminal.

"handle": The right side of a production

```
1: e \rightarrow t + e
2: e \rightarrow t
3: t \rightarrow \text{Id} * t
4: t \rightarrow \text{Id}
\text{Id} * t + \text{Id}
\text{Id} * \text{Id} + \text{Id}
```

At each step, expand the rightmost nonterminal.

"handle": The right side of a production

```
1: e \rightarrow t + e
2: e \rightarrow t
3: t \rightarrow \text{Id} * t
4: t \rightarrow \text{Id}
\text{Id} * t + \text{Id}
\text{Id} * \text{Id} + \text{Id}
```

At each step, expand the *rightmost* nonterminal.

nonterminal


"handle": The right side of a production

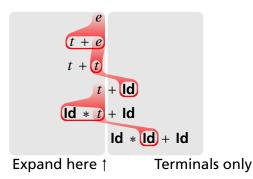
Dragon-book style: underline handles

$$e \rightarrow \underline{t + e} \rightarrow t + \underline{t} \rightarrow t + \underline{\mathsf{Id}} \rightarrow \underline{\mathsf{Id}} * \underline{t} + \mathsf{Id} \rightarrow \mathsf{Id} * \underline{\mathsf{Id}} + \mathsf{Id}$$


Rightmost Derivation: What to Expand


```
1:e \rightarrow t + e
2:e \rightarrow t
3:t \rightarrow \mathbf{ld} * t
4:t \rightarrow \mathbf{ld}
```





```
1: e \rightarrow t + e
2: e \rightarrow t
3: t \rightarrow \mathbf{ld} * t
4: t \rightarrow \mathbf{ld}
```

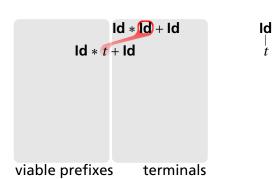




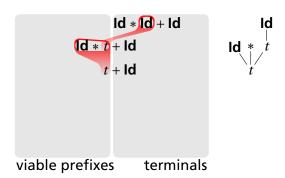
```
1: e \rightarrow t + e
2: e \rightarrow t
3: t \rightarrow \mathbf{ld} * t
4: t \rightarrow \mathbf{ld}
```

$$\begin{array}{c}
e \\
t + e \\
t + t
\end{array}$$

$$\begin{array}{c}
t + \text{Id} \\
\text{Id} * t + \text{Id} \\
\text{Id} * \text{Id} + \text{Id}
\end{array}$$



```
1: e \rightarrow t + e
2: e \rightarrow t
3: t \rightarrow \mathbf{ld} * t
4: t \rightarrow \mathbf{ld}
```

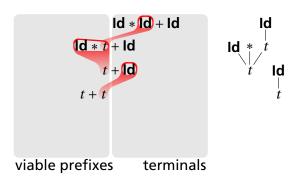


```
1: e \rightarrow t + e
2: e \rightarrow t
3: t \rightarrow \mathbf{ld} * t
4: t \rightarrow \mathbf{ld}
```

$$\begin{array}{c}
e \\
t + e \\
t + t
\end{array}$$

$$t + \text{Id}$$

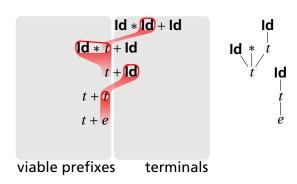
$$\begin{array}{c}
\text{Id} * t + \text{Id} \\
\text{Id} * \text{Id} + \text{Id}
\end{array}$$



```
1: e \rightarrow t + e
2: e \rightarrow t
3: t \rightarrow \mathbf{ld} * t
4: t \rightarrow \mathbf{ld}
```

$$\begin{array}{c}
e \\
t + e \\
t + t
\end{array}$$

$$\begin{array}{c}
t + \text{Id} \\
\text{Id} * t + \text{Id} \\
\text{Id} * \text{Id} + \text{Id}
\end{array}$$



Reverse Rightmost Derivation

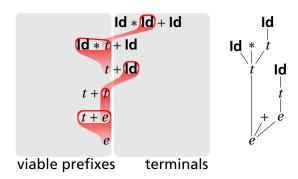
```
1: e \rightarrow t + e
2: e \rightarrow t
3: t \rightarrow \mathbf{ld} * t
4: t \rightarrow \mathbf{ld}
```

$$\begin{array}{c}
e \\
t + e \\
t + t
\end{array}$$


$$t + ld$$

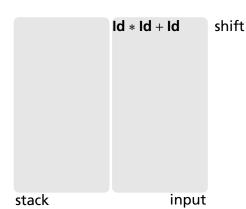
$$ld * t + ld$$

$$ld * ld + ld$$

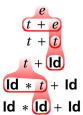


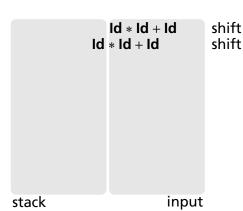
```
1: e \rightarrow t + e
2: e \rightarrow t
3: t \rightarrow \mathbf{ld} * t
4: t \rightarrow \mathbf{ld}
```






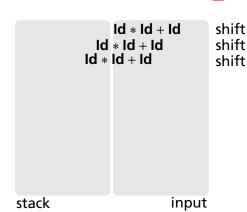
```
1: e \rightarrow t + e
2: e \rightarrow t
3: t \rightarrow \mathbf{ld} * t
4: t \rightarrow \mathbf{ld}
```



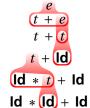


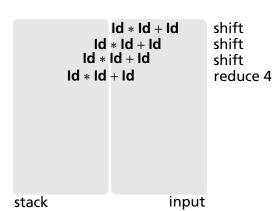
```
1: e \rightarrow t + e
2: e \rightarrow t
3: t \rightarrow \mathbf{ld} * t
4: t \rightarrow \mathbf{ld}
```






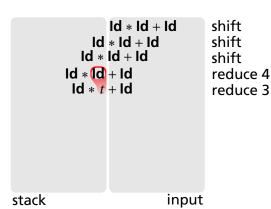
```
1: e \rightarrow t + e
2: e \rightarrow t
3: t \rightarrow \mathbf{ld} * t
4: t \rightarrow \mathbf{ld}
```






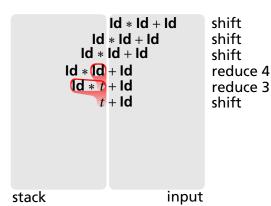
```
1:e \rightarrow t + e
2:e \rightarrow t
3:t \rightarrow \mathbf{ld} * t
4:t \rightarrow \mathbf{ld}
```






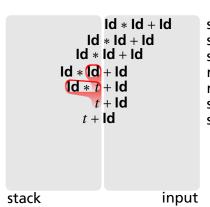
```
1:e \rightarrow t + e
2:e \rightarrow t
3:t \rightarrow \mathbf{ld} * t
4:t \rightarrow \mathbf{ld}
```





```
1: e \rightarrow t + e
2: e \rightarrow t
3: t \rightarrow \mathbf{ld} * t
4: t \rightarrow \mathbf{ld}
```





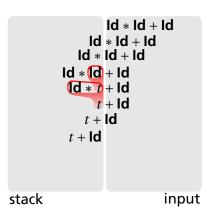
shift shift shift reduce 4 reduce 3 shift shift

```
1: e \rightarrow t + e
2: e \rightarrow t
3: t \rightarrow \mathbf{ld} * t
4: t \rightarrow \mathbf{ld}
```

$$t + e$$

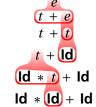
$$t + t$$

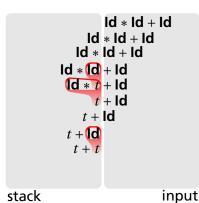
$$t + td$$



shift shift reduce 4 reduce 3 shift shift reduce 4

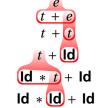
```
1:e \rightarrow t + e
2:e \rightarrow t
3:t \rightarrow \mathbf{ld} * t
4:t \rightarrow \mathbf{ld}
```

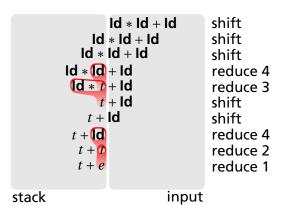




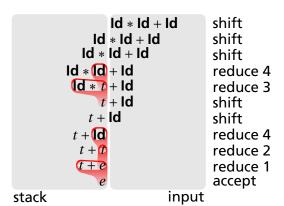
shift shift reduce 4 reduce 3 shift shift reduce 4 reduce 2

```
1: e \rightarrow t + e
2: e \rightarrow t
3: t \rightarrow \mathbf{ld} * t
4: t \rightarrow \mathbf{ld}
```





```
1: e \rightarrow t + e
2: e \rightarrow t
3: t \rightarrow \text{Id} * t
4: t \rightarrow \text{Id}
\text{Id} * t + \text{Id}
\text{Id} * (\text{Id}) + \text{Id}
```



Handle Hunting

Right Sentential Form: any step in a rightmost derivation

Handle: in a sentential form, a RHS of a rule that, when rewritten, yields the previous step in a rightmost derivation.

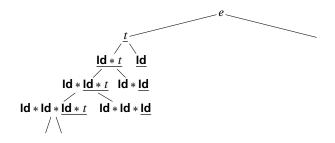
The big question in shift/reduce parsing:

When is there a handle on the top of the stack?

Enumerate all the right-sentential forms and pattern-match against them? *Usually infinitely many; let's try anyway.*

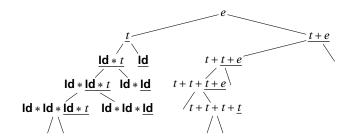
Some Right-Sentential Forms and Their Handles

```
1: e \rightarrow t + e
2: e \rightarrow t
3: t \rightarrow \mathbf{Id} * t
4: t \rightarrow \mathbf{Id}
```



Some Right-Sentential Forms and Their Handles

```
1: e \rightarrow t + e
2: e \rightarrow t
3: t \rightarrow \mathbf{Id} * t
4: t \rightarrow \mathbf{Id}
```



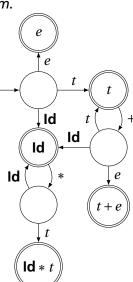
Some Right-Sentential Forms and Their Handles

```
Patterns:
 1: e \rightarrow t + e
                                                                          Id * Id * \cdots * Id * t \cdots
                                                                          Id * Id * \cdots * Id \cdots
2:e \rightarrow t
                                                                          t+t+\cdots+t+e
3: t \rightarrow \text{Id} * t
                                                                          t+t+\cdots+t+\mathbf{Id}
4: t \rightarrow \text{Id}
                                                                          t + t + \cdots + t + \operatorname{Id} * \operatorname{Id} * \cdots * \operatorname{Id} * t
                                                                          t+t+\cdots+t
                                   ld
                                                        t + t + \epsilon
             Id * Id * t Id * Id
                                              t+t+t+e^{t}
                                                                           t + Id * t
                                                                                                    t + Id
Id * Id * Id * t  Id * Id * Id
                                                                           Id * Id * t + Id \quad Id * Id + Id
                                                         Id * Id * Id * t + Id
                                                                                        Id * Id * Id + Id
```

The Handle-Identifying Automaton


Magical result, due to Knuth: An automaton suffices to locate a handle in a right-sentential form.

```
\begin{array}{l} \mathbf{Id} * \mathbf{Id} * \cdots * \underline{\mathbf{Id}} * \underline{t} \cdots \\ \mathbf{Id} * \mathbf{Id} * \cdots * \underline{\mathbf{Id}} \cdots \\ t + t + \cdots + \underline{t + e} \\ t + t + \cdots + t + \underline{\mathbf{Id}} \\ t + t + \cdots + \underline{t} + \underline{\mathbf{Id}} * \mathbf{Id} * \cdots * \underline{\mathbf{Id}} * \underline{t} \\ e \end{array}
```



Building the Initial State of the LR(0) Automaton

- $1: e \to t + e$ $2: e \to t$
- $3: t \rightarrow \text{Id} * t$
- $4: t \rightarrow \mathsf{Id}$




Key idea: automata identify viable prefixes of right sentential forms. Each state is an equivalence class of possible places in productions.

At the beginning, any viable prefix must be at the beginning of a string expanded from e. We write this condition " $e' \rightarrow \&e''$ "

Building the Initial State of the LR(0) Automaton

```
1: e \rightarrow t + e
2: e \rightarrow t
3: t \rightarrow \mathbf{ld} * t
4: t \rightarrow \mathbf{ld}
```



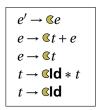
Key idea: automata identify viable prefixes of right sentential forms. Each state is an equivalence class of possible places in productions.

At the beginning, any viable prefix must be at the beginning of a string expanded from e. We write this condition " $e' \rightarrow \&e$ "

There are two choices for what an e may expand to: t + e and t. So when $e' \rightarrow \&e$, $e \rightarrow \&t + e$ and $e \rightarrow \&t$ are also true, i.e., it must start with a string expanded from t.

Building the Initial State of the LR(0) Automaton

```
1: e \rightarrow t + e
2: e \rightarrow t
3: t \rightarrow \mathbf{ld} * t
4: t \rightarrow \mathbf{ld}
```



Key idea: automata identify viable prefixes of right sentential forms. Each state is an equivalence class of possible places in productions.

At the beginning, any viable prefix must be at the beginning of a string expanded from e. We write this condition " $e' \rightarrow e'$ "

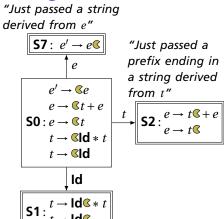
There are two choices for what an e may expand to: t+e and t. So when $e' \rightarrow \&e$, $e \rightarrow \&t + e$ and $e \rightarrow \&t$ are also true, i.e., it must start with a string expanded from t.

Also, t must be $\mathbf{Id} * t$ or \mathbf{Id} , so $t \to \mathbf{CId} * t$ and $t \to \mathbf{CId}$.

This is a *closure*, like ϵ -closure in subset construction.



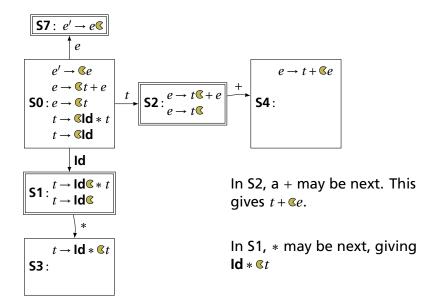
The first state suggests a viable prefix can start as any string derived from e, any string derived from t, or **Id**.

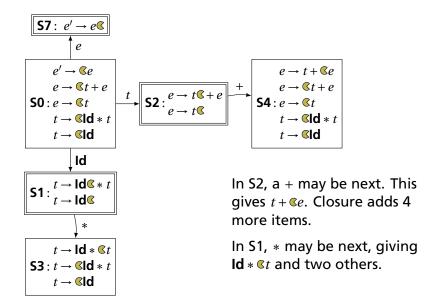


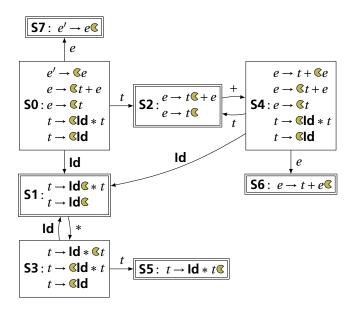
The first state suggests a viable prefix can start as any string derived from e, any string derived from t, or ld.

The items for these three states come from advancing the sacross each thing, then performing the closure operation (vacuous here).

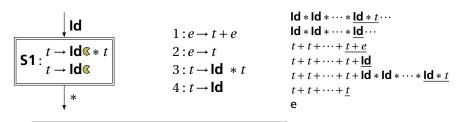
"Just passed a prefix that ended in an Id"







What to do in each state?



Stack	Input	Action
$Id * Id * \cdots * Id$	* • • •	Shift
$Id * Id * \cdots * Id$	$+\cdots$	Reduce 4
$Id * Id * \cdots * Id$		Reduce 4
$Id * Id * \cdots * Id$	ld···	Syntax Error
		-

The first function

 $4:t\rightarrow \mathsf{Id}$

If you can derive a string that starts with terminal t from some sequence of terminals and nonterminals α , then $t \in \text{first}(\alpha)$.

- 1. Trivially, first(X) = {X} if X is a terminal.
- 2. If $X \to \epsilon$, then add ϵ to first(X).
- 3. For each prod. $X \rightarrow Y \cdots$, add first $(Y) \{\epsilon\}$ to first(X).

 If X can produce something, X can start with whatever that starts with
- 4. For each prod. $X \rightarrow Y_1 \cdots Y_k Z \cdots$ where $\epsilon \in \text{first}(Y_i)$ for i = 1, ..., k, add $\text{first}(Z) \{\epsilon\}$ to first(X).

 Skip all potential ϵ 's at the beginning of whatever X produces

$1: e \rightarrow t + e$	$\Pi SL(\mathbf{IQ}) = \{\mathbf{IQ}\}$
$2:e \rightarrow t$	$first(t) = \{ \mathbf{Id} \} $ because $t \to \mathbf{Id} * t $ and $t \to \mathbf{Id}$
$3: t \rightarrow \text{Id} * t$	first(e) = {Id} because $e \rightarrow t + e$, $e \rightarrow t$, and

 $first(t) = \{ Id \}.$

Characteris

- Add \$ ("end-of-input") to follow(S) (start symbol).
 End-of-input comes after the start symbol
- 2. For each prod. $\rightarrow \cdots A\alpha$, add first(α) { ϵ } to follow(A). A is followed by the first thing after it
- 3. For each prod. $A \rightarrow \cdots B$ or $A \rightarrow \cdots B\alpha$ where $\epsilon \in \text{first}(\alpha)$, then add everything in follow(A) to follow(B).

 If B appears at the end of a production, it can be followed by whatever follows that production

```
1: e \rightarrow t + e follow(e) = {$}

2: e \rightarrow t follow(t) = { }

3: t \rightarrow \mathbf{ld} * t

4: t \rightarrow \mathbf{ld} first(t) = {\mathbf{ld}}

first(e) = {\mathbf{ld}}
```

- Add \$ ("end-of-input") to follow(S) (start symbol).
 End-of-input comes after the start symbol
- 2. For each prod. $\rightarrow \cdots A\alpha$, add first(α) { ϵ } to follow(A). A is followed by the first thing after it
- 3. For each prod. $A \rightarrow \cdots B$ or $A \rightarrow \cdots B\alpha$ where $\epsilon \in \text{first}(\alpha)$, then add everything in follow(A) to follow(B).

 If B appears at the end of a production, it can be followed by whatever follows that production

```
1: e \rightarrow t + e
2: e \rightarrow t
3: t \rightarrow \text{Id} * t
4: t \rightarrow \text{Id}
first(t) = \{ \text{Id} \}
first(e) = \{ \text{Id} \}
```

- Add \$ ("end-of-input") to follow(S) (start symbol).
 End-of-input comes after the start symbol
- 2. For each prod. $\rightarrow \cdots A\alpha$, add first(α) { ϵ } to follow(A). A is followed by the first thing after it
- 3. For each prod. $A \rightarrow \cdots B$ or $A \rightarrow \cdots B\alpha$ where $\epsilon \in \text{first}(\alpha)$, then add everything in follow(A) to follow(B).

 If B appears at the end of a production, it can be followed by whatever follows that production

$$1: e \rightarrow t + e$$
 follow(e) = {\$}

$$2: e \rightarrow t$$
 follow(t) = {+,\$}

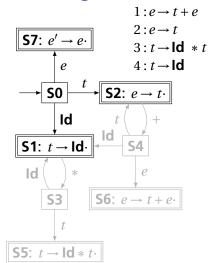
$$3: t \rightarrow \mathbf{Id} * t$$

$$4: t \rightarrow \mathbf{Id}$$
 3. Because $e \rightarrow \underline{t}$ and \$ \in \text{follow}(e)
first(t) = {\mathbf{Id}}
first(e) = {\mathbf{Id}}

- Add \$ ("end-of-input") to follow(S) (start symbol).
 End-of-input comes after the start symbol
- 2. For each prod. $\rightarrow \cdots A\alpha$, add first(α) { ϵ } to follow(A). A is followed by the first thing after it
- 3. For each prod. $A \rightarrow \cdots B$ or $A \rightarrow \cdots B\alpha$ where $\epsilon \in \text{first}(\alpha)$, then add everything in follow(A) to follow(B).

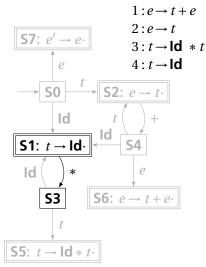
 If B appears at the end of a production, it can be followed by whatever follows that production

$1: e \to t + e$ $2: e \to t$	follow(e) = {\$} follow(t) = { + ,\$}
$3: t \rightarrow \mathbf{Id} * t$ $4: t \rightarrow \mathbf{Id}$ $first(t) = \{\mathbf{Id}\}$ $first(e) = \{\mathbf{Id}\}$	Fixed-point reached: applying any rule does not change any set



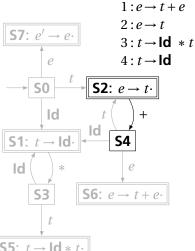
State		Act	ion	Go	oto
	ld	+	*	\$ \overline{e}	t
0	s1			7	2

follow(e) = {\$} follow(t) = {+,\$} From S0, shift an **Id** and go to S1; or cross a *t* and go to S2; or cross an *e* and go to S7.



State		Act	Go	oto		
	ld	+	*	\$	\overline{e}	t
0	s1				7	2
1		r4	s3	r4		
	!					

follow(e) = {\$} follow(t) = {+,\$} From S1, shift a * and go to S3; or, if the next input \in follow(t), reduce by rule 4.

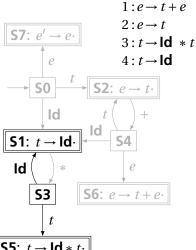


 $follow(t) = \{+, \$\}$

L L	
S5: $t \rightarrow \text{Id} * t$	From S2, shift $a + and g$
	or, if the next input ∈ fo
$follow(e) = \{\$\}$	reduce by rule 2.

State		Act		Go	oto	
	Id	+	*	\$	\overline{e}	t
0	s1				7	2
1		r4	s3	r4		
2		s4		r2		

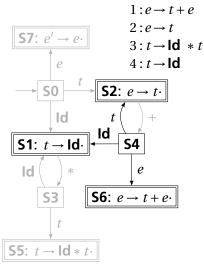
go to S4; ollow(e),



 $follow(t) = \{+, \$\}$

$\downarrow t$	
$\boxed{\textbf{S5}:\ t \to \textbf{Id} * t}$	From S3, shift an Id and go to S1, or cross a t and go to S5.
follow(<i>e</i>) = {\$}	2. 1. 222 1. 7 dila go to 351

State		Action			Go	oto
	Id	+	*	\$	\overline{e}	t
0	s1				7	2
1		r4	s3	r4		
2		s4		r2		
3	s1					5

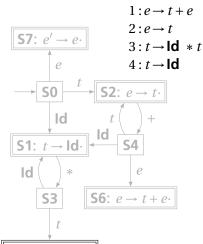


$follow(e) = \{\$\}$	
$follow(t) = \{+, \$\}$	5}

State	Action				Goto	
	Id	+	*	\$	\overline{e}	t
0	s1				7	2
1		r4	s3	r4		
2		s4		r2		
3	s1					5
4	s1				6	2

From S4, shift an **Id** and go to S1; or cross an *e* or a *t*.

Converting the LR(0) Automaton to an SLR Table

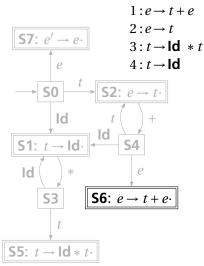


State		Act	tion		Go	oto
	ld	+	*	\$	\overline{e}	t
0	s1				7	2
1		r4 s4	s3	r4		
2		s4		r2		
3	s1					5
4	s1				6	2
5		r3		r3		

S5: $t \rightarrow \text{Id} * t$ ·

follow(e) = {\$} follow(t) = {+,\$} From S5, reduce using rule 3 if the next symbol \in follow(t).

Converting the LR(0) Automaton to an SLR Table

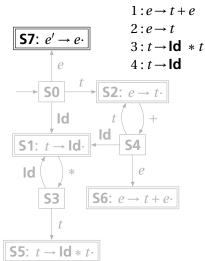


$follow(e) = \{\$\}$	
$follow(t) = \{+, \$$,

State		Act	ion		Go	oto
	ld	+	*	\$	\overline{e}	t
0	s1				7	2
1		r4	s3	r4		
2		s4		r2		
3	s1					5
4	s1				6	2
5		r3		r3		
6				r1		

From S6, reduce using rule 1 if the next symbol \in follow(e).

Converting the LR(0) Automaton to an SLR Table



$follow(e) = \{\$\}$
$follow(t) = \{+, \$$

State		Act	ion		Go	oto
	ld	+	*	\$	\overline{e}	t
0	s1				7	2
1		r4	s3	r4		
2		s4		r2		
3	s1					5
4	s1				6	2
5		r3		r3		
6				r1		
7				\checkmark		

If, in S7, we just crossed an e, accept if we are at the end of the input.

_			
- 1	$\rho \rightarrow$	+ ı	0
	$\nu \rightarrow$	<i>1.</i> —	•

 $2:e \rightarrow t$

 $3: t \rightarrow \text{Id} * t$

 $4:t\rightarrow \mathsf{Id}$

State		Action			Go	oto
	Id	+	*	\$	\overline{e}	t
0	s1				7	2
1		r4	s3	r4		
2		r4 s4		r2		
3	s1					5
4	s1				6	2
5		r3		r3		
6				r1		
7				\checkmark		

0	ld * ld + ld \$	Shift, goto 1
	iu ∗iu ⊤iu φ	Jillit, goto i

Action

Input

Stack

Look at the state on top of the stack and the next input token.

Find the action (shift, reduce, or error) in the table.

In this case, shift the token onto the stack and mark it with state 1.

 $1: e \rightarrow t + e$

 $2:e \rightarrow t$

 $3: t \rightarrow \text{Id} * t$

 $4:t\rightarrow \mathsf{Id}$

State		Action			Go	oto
	Id	+	*	\$	\overline{e}	t
0	s1				7	2
1		r4 s4	s3	r4		
2		s4		r2		
3	s1					5
4	s1				6	2
5		r3		r3		
6				r1		
7				\checkmark		

Stack	Input	Action
0	 Id * Id + Id \$	Shift, goto 1
0 ld	* Id + Id \$	Shift, goto 1 Shift, goto 3

Here, the state is 1, the next symbol is *, so shift and mark it with state 3.

 $1: e \to t + e$ $2: e \to t$

 $3: t \rightarrow \text{Id} * t$

 $4: t \rightarrow \mathsf{Id}$

State		Action			Go	oto
	Id	+	*	\$	\overline{e}	t
0	s1				7	2
1		r4 s4	s3	r4		
2		s4		r2		
3	s1					5
4	s1				6	2
5		r3		r3		
6				r1		
7				\checkmark		

Stack	Input	Action
0	 Id * Id + Id \$	Shift, goto 1
0 ld 1	* Id + Id\$	Shift, goto 3
0 ld * 1 3	Id + Id\$	Shift, goto 1
0 ld * ld 1 3 1	+ Id \$	Reduce 4
	· · • · ·	

Here, the state is 1, the next symbol is +. The table says reduce using rule 4.

1: <i>e</i> →	$t + \epsilon$
2: <i>e</i> →	t

 $3: t \rightarrow \text{Id} * t$

 $4: t \rightarrow \mathsf{Id}$

State		Act	ion		Go	oto
	Id	+	*	\$	\overline{e}	t
0	s1				7	2
1		r4 s4	s3	r4		
2		s4		r2		
3	s1					5 2
4	s1				6	2
5		r3		r3		
6				r1		
7				\checkmark		

Stack	Input	Action	
0	 Id * Id + Id\$	Shift, goto 1	
0 ld	* Id + Id\$	Shift, goto 3	
0 ld * 1 3	ld + ld \$	Shift, goto 1	
0 Id * Id 1 1 1 1	+ Id \$	Reduce 4	
0 Id * 3	+ Id \$		
	'		

Remove the RHS of the rule (here, just **Id**), observe the state on the top of the stack, and consult the "goto" portion of the table.

1	: e	\rightarrow	t	+	ϵ

 $2:e \rightarrow t$

 $3: t \rightarrow \text{Id} * t$

 $4:t\rightarrow \mathsf{Id}$

State		Act	ion		Go	oto
	ld	+	*	\$	e	t
0	s1				7	2
1		r4	s3	r4		
2 3		r4 s4		r2		
	s1					5
4	s1				6	2
5		r3		r3		
6				r1		
7				\checkmark		

Stack	Input	Action
0	ld * ld + ld \$	Shift, goto 1
0 ld	* Id + Id\$	Shift, goto 3
0 ld *	Id + Id \$	Shift, goto 1
0 ld * ld	+ Id \$	Reduce 4
0 1d * t 5	+ Id \$	Reduce 3

Here, we push a t with state 5.
This effectively "backs up" the LR(0) automaton and runs it over the newly added nonterminal.

In state 5 with an upcoming +, the action is "reduce 3."

Stack

$1: e \rightarrow t + e$	
$2:e \rightarrow t$	
. اما د	4

 $4:t\rightarrow \mathsf{Id}$

State		Act	ion		Go	oto
	ld	+	*	\$	e	t
0	s1				7	2
1		r4 s4	s3	r4		
2		s4		r2		
2 3	s1					5 2
4	s1				6	2
5		r3		r3		
6				r1		
7				\checkmark		

Stack		input	Action			
	0	ld * ld + ld \$	Shift, goto 1			
	•	* Id + Id \$	Shift, goto 3			
0 Id	_	ld + ld\$	Shift, goto 1			
0 ld * 3		+ Id \$	Reduce 4			
0 ld * 3	<i>t</i> 5	+ Id \$	Reduce 3			
0	<i>t</i> 2	+ Id \$	Shift, goto 4			
This time, we strip off the RHS for rule 3, $\mathbf{Id} * t$, exposing state 0, so we push a t with state 2.						

Action

Shift/Reduce Parsing with an SLR Table Stack Input

$1: e \rightarrow t + e$ $2: e \rightarrow t$ $3: t \rightarrow \mathbf{ld} * t$ $4: t \rightarrow \mathbf{ld}$						
State		Act	ion		Go	oto
	ld	+	*	\$	\overline{e}	t
0	s1				7	2
1		r4	s3	r4		
2		s4		r2		
3	s1					5
4	s1				6	2
5		r3		r3		
6				r1		
7				✓		

			0	Id * Id + Id \$
		0	Id 1	* Id + Id \$
	0	Id 1	*3	Id + Id\$
0	Id 1	*3	Id 1	+ Id \$
0	Id 1	*	<i>t</i> 5	+ Id \$
		0	<i>t</i> 2	+ Id \$
	0	<i>t</i> 2	4	ld\$
0	<i>t</i> 2	4	Id 1	\$
0	<i>t</i> 2	4	<i>t</i> 2	\$
0	<i>t</i> 2	+ 4	e 6	\$
		^	e	

Action

Shift, goto 1

Shift, goto 3

Shift, goto 1

Reduce 4

Reduce 3

Reduce 4 Reduce 2 Reduce 1

Accept

Shift, goto 4 Shift, goto 1

L, R, and all that

LR parser: "Bottom-up parser":

L = Left-to-right scan, R = (reverse) Rightmost derivation

RR parser: R = Right-to-left scan (from end)

I called them "Australian style"; nobody uses these

LL parser: "Top-down parser":

L = Left-to-right scan: L = (reverse) Leftmost derivation

LR(1): LR parser that considers next token (lookahead of 1)

LR(0): Only considers stack to decide shift/reduce

SLR(1): Simple LR: lookahead from first/follow rules Derived from LR(0) automaton

LALR(1): Lookahead LR(1): fancier lookahead analysis Uses same LR(0) automaton as SLR(1)

Ocamlyacc builds LALR(1) tables.

The Punchline

This is a tricky, but mechanical procedure. The Ocamlyacc parser generator uses a modified version of this technique to generate fast bottom-up parsers.

You need to understand it to comprehend error messages:

Shift/reduce conflicts are caused by a state like

$$t \rightarrow \cdot$$
Else s

If the next token is **Else**, do you reduce it since **Else** may follow a t, or shift it?

Reduce/reduce conflicts are caused by a state like

$$t \rightarrow \mathsf{Id} * t \cdot$$

$$e \rightarrow \mathsf{Id} * t \cdot$$

Do you reduce by " $t \rightarrow \mathbf{Id} * t$ " or by " $e \rightarrow \mathbf{Id} * t$ "?

A Reduce/Reduce Conflict

 $1: a \rightarrow Id Id$

 $2: a \rightarrow b$ $3: b \rightarrow \text{Id Id}$

