Scanning and Parsing

Stephen A. Edwards

Columbia University

Summer 2014



The First Question

How do you represent one of many things?

Compilers should accept many programs; how do we describe which one we want?


Use continuously varying values?



Very efficient, but has serious noise issues

Edison Model B Home Cylinder phonograph, 1906

The ENIAC: Programming with Spaghetti



Have one symbol per thing?



Works nicely when there are only a few things

Sholes and Glidden Typewriter, E. Remington and Sons, 1874

Have one symbol per thing?






Not so good when there are many, many things

Nippon Typewriter SH-280, 2268 keys

Solution: Use a Discrete Combinatorial System

Use *combinations* of a *small number of things* to represent (exponentially) many different things.



Every Human Writing System is Discrete Combinatorial



Hieroglyphics



Cuneiform



Sanskrit



Chinese



IBM Selectric



Mayan




Roman

The Second Question

How do you describe only certain combinations?

Compilers should only accept correct programs; how should a compiler check that its input is correct?

Just List Them?



Gets annoying for large numbers of combinations

Just List Them?

3 AA—AAAAAAAAA		AAAAAAAAA 4	
A A A A Budget Moving 16 WilbyCr. 241-5468	A A A A A A A A CBS Moving	A A A A A A A A A A A A Class Above Limousine 173 DanforthAv : 465-5643	A A A A A A A A A A A A A A B Towing 18 Canso 245-7676
A A A A Canadian Mini-Warehouse	130 Lansdowne , 533-7139	AAAAAAAAAAA Cross Movers	AAAAAAAAAAAAAA
Properties 5399 EdintonW., 620-1577	A A A A A A A A Dream Girls 255-5032	1232-B Woodbine _ 423-0239	Robertson Moving&Storage
1001 ArrowRd	A A A A A A A A A Big Apple Escort	AAAAAAAAAAMiss	236 NorthOuten , 620-1212
24 JeffersonAv	Service . 465-2767	Victoria 967-7176	AAAAAAAAAAAAAA AAAAAA
4120 FinchE 298-3126	AAAAAAAA Accident And	A A A A A A A A A A A A Payless	Rezz_652-5252
A A A A Critter Control	Accompanying Injuries&Criminal	Escorts, 485-5333	A A A A A A A A A A A A A A A A Access
100 Burncrest Unionville , 410-8727	Practice 1018 FinchW 663-2211	A A A A A A A A 700 LawrenceAvW . 256-1600	Law . 784-2020
A A A A Devco Glass	Accompanying Injuries&Criminal	AAAAAAAAAAAAAAAAA	A A A A A A A A A A A A A A A A A A A
A A A A Drainworks Ltd	Practice 1018 FinchW. 663-2211	A A A A A A A . 699-6700	Accompanying Injuries&Criminal Practice 1000 FinchW 663-2211
Toronto East	AAAAAAAA China Blue Escort	AAAAAAAAAAAAA	A A A A A A A A A A A A A A A A A A A
A A A A Eevening Rendezvous 929-6848	Service . 323-9522	AAAAAAAAAAAAA	Claims 2 StClairW 944-2313
AAAA Elf Mini Storage	A A A A A A A A A A A AAABCO Door Co	Mannie Zeller 255 DuncanMilRd . 441-9500	A A A A A A A A A A A A A A A A Count
555 TretheweyDr , 247-6294	1860 BonhillRd Mississauga . 748-3667	AAAAAAAAAAAA	Ability 2 SheppardAvE 224-0750
A A A A European	A A A A A A A A A A Action Law	AAAAAAAAAAAAAACohen&	AAAAAAAAAAAAAAAAA
AAAA Expert Movers 16 WilbyCr 242-7478	5233 DundasStW., 253-0888	Associates 1 StClairE 323-0907	Edge Door Systems . 222-8322
A A A A Jewel Of The Orient 929-9975	A A A A A A A A A A A Alert Auto	AAAAAAAAAAAA	AAAAAAAAAAAAAAA
A A A A Limousine Connection	Glass 308.4585	A A A A A A A A A A A A A Aabaco	Executive's Choice 929-9390
The 967-5466	Or 599-3410 AAAAAAAAA AMJ Campbell Van Lines	Transmissions 285 OldKingston, 287-0000	AAAAAAAAAAAAA
A A A A Mature Escorts 925-5433	AAAAAAAAA AMJ Campbell Van Lines	AAAAAAAAAAAA	Automatic Garage Doors
A A A A Move Master 588-4656		A A A A A A A A A A A A A Abba	64 Clarkson _ 785-7820
A A A A Neal Professional Moving	A A A A A A A A A A A Auto Glass	Movers&Storage 17 Canso 242-6662	Etobicoke
Systems 2480 LawrenceAvE . 285-6325	Hotline . 283-0042		A A A A A A A A A A A A A A A Cross
A A A A Prince Claude Moving 287-6701	A A A A A A A A A Collins&Greig	A A A A A A A Abba Movers&	Alarms 280 Consumers : 494-9777
AAAA Silk Stockings534-3509	Cartage Ltd 33 Coronet 239-2991	Storage _ 366-0237	A A A A A A A A A A A A A A A Blegant
A A A A Woodbine Moving&Storage Ltd	A A A A A A A A A Competition Auto	AAAAAAAAAAAA	Mature Escorts 923-3333
65 Crockford . 751-4900	Glass 223-1292	A A A A A A A A A A A A Access	AAAAAAAAAAAA
A A A A A A Alert Glass&Mirror 638-1989 A A A A A A All Star Movers	A A A A A A A A A Competition Auto	14 A Hazelton , 964-0138	Professional Express System
A A A A A All Star Movers	Glass . 283-0042	AAAAAAAAAAAA	425 AdelaideW . 504-9111
603 Evans 259-1578	A A A A A A A A A Competition Auto	A A A A A A A A A A A A Adrian The Mover 64 StClairW 944-2018	A A A A A A A A A A A A A A A Sweet
A A A A A Armstrong Moving&	Glass 410-7693	AAAAAAAAAAAAAAAAA	Escorts&You_ 259-3940
A A A A A HSL Moving&Storage	A A A A A A A A A A International Escorts 929-6848	A A A A A A Abba Auto Collision&	A AAAA AAAA AAAA AAAA Anthony De
602 Gree 252 7200	A A A A A A A A A A A Jewel Dating&Escort	Glass . 777-9595	Marco 1205 StClairW . 651-2299
A A A A A Middup Moving&Storage	Service 461-0629	AAAAAAAAAAAAA	A AAAA AAAA AAAA AAAA Domenic
60 ErnaDarkOr AQA-QAS1	A A A A A A A A A A A Marketing	A A A A A A A A A A A Armor Lock And	Tagliola 1205 StClairW_651-2299
A A A A A-1 Moving&Storage	Services 413-0444	Safe 6083 Yonge , 225-5589	AAAAAAAAAAAAAAAA A Always
637 Lansdowne . 516-3536	A A A A A A A A A A A Nothing But	AAAAAAAAAAAAA	Available 465-9191
A A A A A Prestige Movers	Class . 595-1884	A A A A A A A A A Basement Systems	Class Escort Service 461-8110
703 GladstoneAv., 533-2633	A A A A A A A A A A A On The Wild Side	Canada 38 Garnforth 285-6002	AAAAAAAAAAAAAAAAAAAAA
AAAAA South Western Ontario Wildlife	Sensational Female Escort Service 255-1320	AAAAAAAAAAAA	Apple Auto Glass
Removal . 690-4066	A A A A A A A A A A The Good Life Clubs	AAAAAAAALaw	No Charge-Dial
AAAAA Speedy Moving	21 McCaul_ 979-1422	250 SheppardAvE 222-6789	AAAAAAAAAAAAAAAAAAA
124 Crockford . 285-6084	1126 FinchW	If Busy Call	Cardinal Custom Building 2 BloorW 966-4728
-A-A-A-A Speedy Moving	1191 Kennedy	33 Isabella	A A A A A A A L U Student Movers 693-2403
1540 VictoriaPark , 751-9532	302 TheEastMail	55 TownCentre Court	A A A AAABCO Door Co
A A A A A A Across The World Courier	If Busy Call	AAAAAAAAAAAA	1860 BonhilRd Mississauga
425 AdelaideW . 504-0008	A A A A A A A A A A A Affordable And	A A A A A A A A Ad 3420 FinchE 499-2144	Toronto 748-3667
A A A A A A Auto Glass	Aggressive Defence 4950 YongeSt 221-7108	AAAAAAAAAAA	A A A A A A B S Movers
855 Alness . 663-8676	A A A A A A A A A A Campbell Moving	A A A A A A Law 305 Milner, 299-6688	643 LansdowneAv . 588-1499
AAAAAA California Dreams Escort	Systems . 265-4433	AAAAAAAAAAAAAAAA	A AA AABBCCDEF Locksmith
Service . 323-3899	A A A A A A A A A A A A -1 Windshields To	Action Law 5233 DundasStW _ 253-0888	80 StClairE , 922-2255
AAAAAA California Dreams Massage	Go 159 Dynevor , 787-8039	AAAAAAAAAAAAAAAA	A A A A A B C Movers Inc
Service_323-3899	A A A A A A A A A A A Sunset	Allan&Associates 401 Bay , 363-5431	6 Columbus , 535-3413
AAAAAA National Auto Glass	Escorts . 622-1177	AAAAAAAAAAAAAAAA	A A A A A G B Best Movers 503-9321
562 Kipling . 503-3833	A A A A A A A A A A A Best Of The	W Auto Glass 821 Kipling 233-4773	AAAAA M O I Moving Systems
A A A A A A Night&Day	Best, 929-3039 A A A A A A A A A A A A Bill&Son Towing	A A A A A A A A A A A A A A A Eagle Alarms 557 DixonRd 247-0000	955 Middlefield , 299-4239
AAAAAA Strip 'N Tell	A A A A A A A A A A A A BIRSON Towing	A A A A A A A A A A A A A A A B	A A A A&B Moving 900 CaledoniaRd 787-4964
A A A A A A A A Automated Door	286 RoyalYork , 255-8518	Towing 18 Canso . 245-7676	A A AABBBEE Locksmiths
Systems 22 Jutland 255-7127		10Wing 18 Canso , 245-7676	A A A ABC Glass Supply 11 Concord 531-1548
AAAAAAA California Beach Club Escort			AAAABCO Door&Window Co
Service . 323-9822			1860 BonhillRd Mississauga Toronto 748-3667

Choices: CS Research Jargon Generator

Pick one from each column

an integrated	mobile	network
a parallel	functional	preprocessor
a virtual	programmable	compiler
an interactive	distributed	system
a responsive	logical	interface
a synchronized	digital	protocol
a balanced	concurrent	architecture
a virtual	knowledge-based	database
a meta-level	multimedia	algorithm

E.g., "a responsive knowledge-based preprocessor."

http://www.cs.purdue.edu/homes/dec/essay.topic.generator.html

SCIgen: An Automatic CS Paper Generator

Rooter: A Methodology for the Typical Unif of Access Points and Redundancy

Jeremy Stribling, Daniel Aguayo and Maxwell Krohn

ABSTRACT

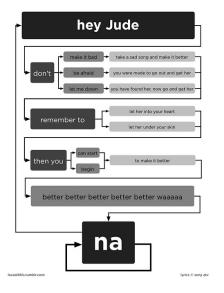
Many physicists would agree that, had it not been for congestion control, the evaluation of web browsers might never have occurred. In fact, few hackers worldwide would disagree with the essential unification of voice-over-IP and public-private key pair. In order to solve this riddle, we confirm that SMPs can be made stochastic, cacheable, and interposable.

I. Introduction

Many scholars would agree that, had it not been for active networks, the simulation of Lamport clocks might never have occurred. The notion that end-users synchronize with the investigation of Markov models is rarely outdated. A theoretical grand challenge in theory is the important unification The rest of this paper is organized as followe motivate the need for fiber-optic cables work in context with the prior work in the dress this obstacle, we disprove that even the tauted autonomous algorithm for the constructionalog converters by Jones [10] is NP-coriented languages can be made signed, designed. Along these same lines, to accomplish concentrate our efforts on showing that the falgorithm for the exploration of robots by $\Omega((n+\log n))$ time [22]. In the end, we contain the motivation of the end of th

II. ARCHITECTURE

Our research is principled. Consider the early Martin and Smith; our model is similar,



http://loveallthis.tumblr.com/post/506873221

How about more structured collections of things?

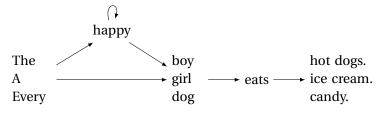
The boy eats hot dogs.

The dog eats ice cream.

Every happy girl eats candy.

A dog eats candy.

The happy happy dog eats hot dogs.



Pinker, The Language Instinct

Part II

Lexical Analysis

Lexical Analysis (Scanning)

Translate a stream of characters to a stream of tokens











f o o
$$_{-}$$
 = $_{-}$ a + $_{-}$ bar (0 , $_{-}$ 42 , $_{-}$ q) ;

Token	Lexemes	Pattern
EQUALS	=	an equals sign
PLUS	+	a plus sign
ID	a foo bar	letter followed by letters or digits
NUM	0 42	one or more digits

Lexical Analysis

Goal: simplify the job of the parser and reject some wrong programs, e.g.,

```
%#@$^#!@#%#$
```

is not a C program[†]

Scanners are usually much faster than parsers.

Discard as many irrelevant details as possible (e.g., whitespace, comments).

Parser does not care that the the identifer is "supercalifragilistic expialidocious."

Parser rules are only concerned with tokens.

[†] It is what you type when your head hits the keyboard

Describing Tokens

Alphabet: A finite set of symbols

Examples: $\{0, 1\}, \{A, B, C, ..., Z\}, ASCII, Unicode$

String: A finite sequence of symbols from an alphabet

Examples: ϵ (the empty string), Stephen, $\alpha\beta\gamma$

Language: A set of strings over an alphabet

Examples: \emptyset (the empty language), {1, 11, 111, 1111}, all English words, strings that start with a letter followed by any sequence of letters and digits

Operations on Languages

```
Let L = \{ \epsilon, \text{ wo } \}, M = \{ \text{ man, men } \}
```

Concatenation: Strings from one followed by the other

 $LM = \{ \text{ man, men, woman, women } \}$

Union: All strings from each language

 $L \cup M = \{\epsilon, \text{ wo, man, men }\}$


Kleene Closure: Zero or more concatenations

 $M^* = \{\epsilon\} \cup M \cup MM \cup MMM \cdots = \{\epsilon, \text{ man, men, manman, manmen, menman, menman, manmanman, manmanman, } \dots\}$

Kleene Closure

The asterisk operator (*) is called the Kleene Closure operator after the inventor of regular expressions, Stephen Cole Kleene, who pronounced his last name "CLAY-nee."

His son Ken writes "As far as I am aware this pronunciation is incorrect in all known languages. I believe that this novel pronunciation was invented by my father."



Regular Expressions over an Alphabet Σ

A standard way to express languages for tokens.

- 1. ϵ is a regular expression that denotes $\{\epsilon\}$
- 2. If $a \in \Sigma$, a is an RE that denotes $\{a\}$
- 3. If r and s denote languages L(r) and L(s),
 - $(r) \mid (s) \text{ denotes } L(r) \cup L(s)$
 - ► (r)(s) denotes $\{tu: t \in L(r), u \in L(s)\}$
 - $(r)^*$ denotes $\bigcup_{i=0}^{\infty} L^i$ $(L^0 = \{\epsilon\})$ and $L^i = LL^{i-1}$

Regular Expression Examples

$$\Sigma = \{a, b\}$$

RE	Language
$a \mid b$	$\{a,b\}$
$(a \mid b)(a \mid b)$	$\{aa, ab, ba, bb\}$
a^*	$\{\epsilon, a, aa, aaa, aaaa, \ldots\}$
$(a b)^*$	$\{\epsilon, a, b, aa, ab, ba, bb, aaa, aab, aba, abb, \ldots\}$
$a \mid a^*b$	$\{a,b,ab,aab,aaab,aaaab,\ldots\}$

Specifying Tokens with REs

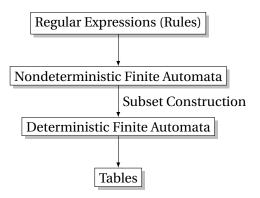
```
Typical choice: \Sigma = ASCII characters, i.e., {_,!, '', #,$,...,0,1,...,9,...,A,...,Z,...,~}
```

letters: $A \mid B \mid \cdots \mid Z \mid a \mid \cdots \mid z$

digits: 0 | 1 | · · · | 9

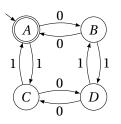
identifier: letter (letter | digit)*

Implementing Scanners Automatically



Nondeterministic Finite Automata

"All strings containing an even number of 0's and 1's"



1. Set of states $S: \left\{ (A) (B) (C) (D) \right\}$

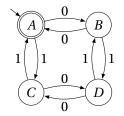
- 2. Set of input symbols Σ : {0, 1}
- 3. Transition function $\sigma: S \times \Sigma_{\epsilon} \to 2^S$

state	ϵ	0	1
A	Ø	$\{B\}$	{ <i>C</i> }
B	Ø	$\{A\}$	$\{D\}$
C	Ø	$\{D\}$	$\{A\}$
D	Ø	{ <i>C</i> }	$\{B\}$

- 4. Start state s_0 : A
- 5. Set of accepting states $F: \{A\}$

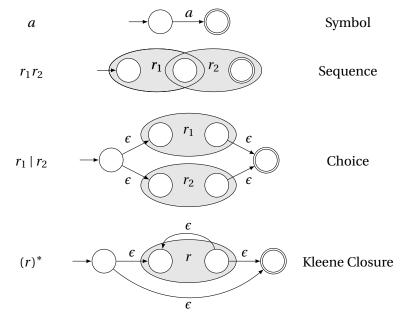
The Language induced by an NFA

An NFA accepts an input string x iff there is a path from the start state to an accepting state that "spells out" x.



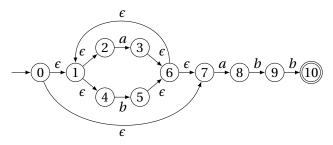
Show that the string "010010" is accepted.

Translating REs into NFAs



Translating REs into NFAs

Example: Translate $(a \mid b)^*abb$ into an NFA. Answer:



Show that the string "aabb" is accepted. Answer:

$$\longrightarrow 0 \stackrel{\epsilon}{\longrightarrow} 1 \stackrel{\epsilon}{\longrightarrow} 2 \stackrel{a}{\longrightarrow} 3 \stackrel{\epsilon}{\longrightarrow} 6 \stackrel{\epsilon}{\longrightarrow} 7 \stackrel{a}{\longrightarrow} 8 \stackrel{b}{\longrightarrow} 9 \stackrel{b}{\longrightarrow} 10$$

Simulating NFAs

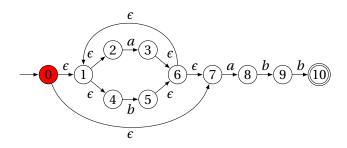
Problem: you must follow the "right" arcs to show that a string is accepted. How do you know which arc is right?

Solution: follow them all and sort it out later.

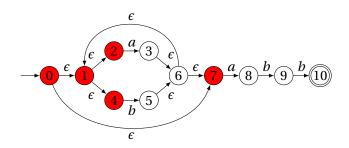
"Two-stack" NFA simulation algorithm:

- 1. Initial states: the ϵ -closure of the start state
- 2. For each character c,
 - ▶ New states: follow all transitions labeled *c*
 - Form the ϵ -closure of the current states
- 3. Accept if any final state is accepting

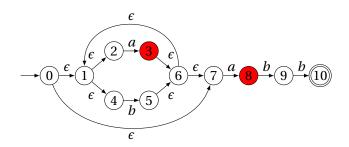
Simulating an NFA: ·aabb, Start



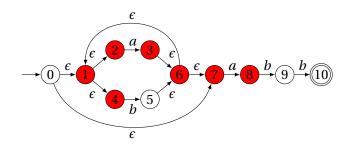
Simulating an NFA: $\cdot aabb$, ϵ -closure



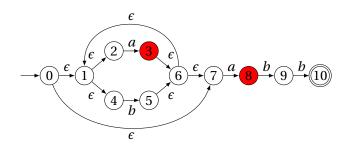
Simulating an NFA: $a \cdot abb$



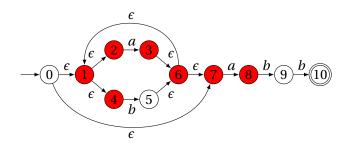
Simulating an NFA: $a \cdot abb$, ϵ -closure



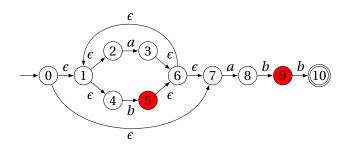
Simulating an NFA: $aa \cdot bb$



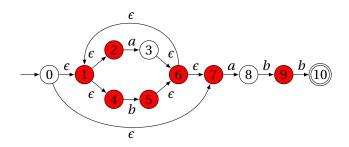
Simulating an NFA: $aa \cdot bb$, ϵ -closure



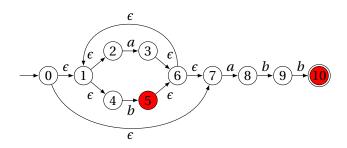
Simulating an NFA: $aab \cdot b$



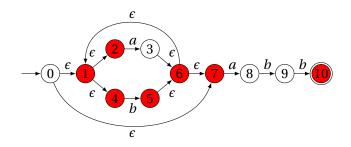
Simulating an NFA: $aab \cdot b$, ϵ -closure



Simulating an NFA: *aabb*·



Simulating an NFA: *aabb*·, Done



Deterministic Finite Automata

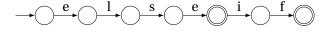
Restricted form of NFAs:

- No state has a transition on ϵ
- ► For each state *s* and symbol *a*, there is at most one edge labeled *a* leaving *s*.

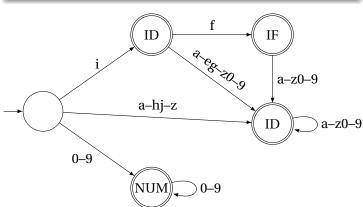
Differs subtly from the definition used in COMS W3261 (Sipser, *Introduction to the Theory of Computation*)

Very easy to check acceptance: simulate by maintaining current state. Accept if you end up on an accepting state. Reject if you end on a non-accepting state or if there is no transition from the current state for the next symbol.

Deterministic Finite Automata



Deterministic Finite Automata

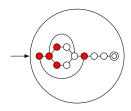


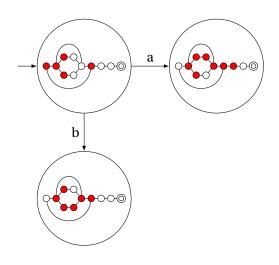
Building a DFA from an NFA

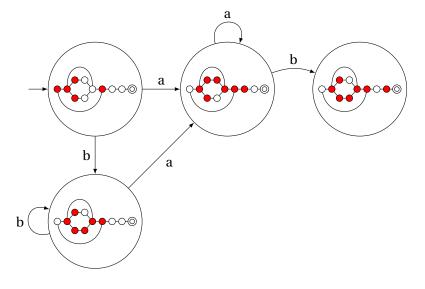
Subset construction algorithm

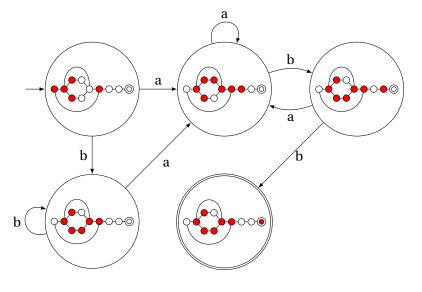
Simulate the NFA for all possible inputs and track the states that appear.

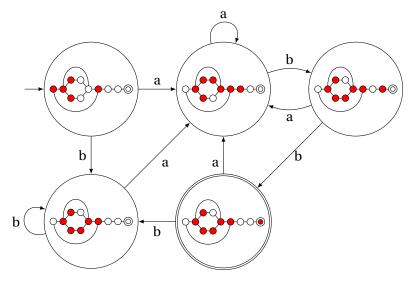
Each unique state during simulation becomes a state in the DFA.



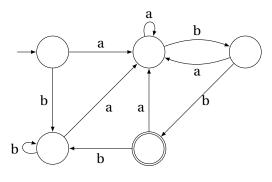






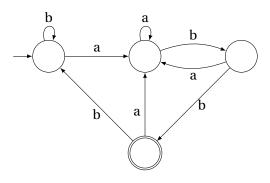


Result of subset construction for $(a \mid b)^*abb$



Is this minimal?

Minimized result of subset construction for $(a \mid b)^*abb$



Subset Construction

An DFA can be exponentially larger than the corresponding NFA.

n states versus 2^n

Tools often try to strike a balance between the two representations.

Part III

Lexical Analysis with Ocamllex

Constructing Scanners with Ocamllex

```
scanner.mll ocamllex scanner.ml
```

An example:

scanner.mll

Ocamllex Specifications

```
(* Header: verbatim OCaml code; mandatory *)
(* Definitions: optional *)
let ident = regexp
let ...
(* Rules: mandatory *)
rule entrypoint1 [arg1 ... argn] =
 parse pattern1 { action (* OCaml code *) }
       patternn { action }
and entrypoint2 [arg1 ... argn]} =
  . . .
and ...
  (* Trailer: verbatim OCaml code; optional *)
```

Patterns (In Order of Decreasing Precedence)

Pattern	Meaning
'c'	A single character
_	Any character (underline)
eof	The end-of-file
"foo"	A literal string
['1' '5' 'a'-'z']	"1," "5," or any lowercase letter
[^ '0'-'9']	Any character except a digit
(pattern)	Grouping
identifier	A pattern defined in the let section
pattern *	Zero or more <i>pattern</i> s
pattern+	One or more <i>pattern</i> s
pattern?	Zero or one <i>pattern</i> s
pattern ₁ pattern ₂	pattern ₁ followed by pattern ₂
pattern ₁ pattern ₂	Either $pattern_1$ or $pattern_2$
pattern as id	Bind the matched pattern to variable <i>id</i>

An Example

```
{ type token = PLUS | IF | ID of string | NUM of int }
let letter = ['a'-'z' 'A'-'Z']
let digit = ['0'-'9']
rule token =
parse [' ' '\n' '\t'] { token lexbuf } (* Ignore whitespace *)
    | '+' { PLUS }
                                    (* A symbol *)
    | "if" { IF }
                                    (* A keyword *)
                                    (* Identifiers *)
    | letter (letter | digit | '_')* as id { ID(id) }
                                    (* Numeric literals *)
    | digit+ as lit { NUM(int_of_string lit) }
    and comment =
 parse "*/" { token lexbuf } (* Return to normal scanning *)
     | _ { comment lexbuf } (* Ignore other characters *)
```

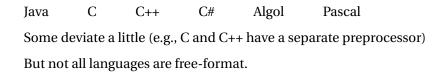
Free-Format Languages

Typical style arising from scanner/parser division

Program text is a series of tokens possibly separated by whitespace and comments, which are both ignored.

- keywords (if while)
- punctuation(, (+)
- identifiers (foo bar)
- ▶ numbers (10 -3.14159e+32)
- strings("A String")

Free-Format Languages



FORTRAN 77

FORTRAN 77 is not free-format. 72-character lines:



When column 6 is not a space, line is considered part of the previous.

Fixed-length line works well with a one-line buffer.

Makes sense on punch cards.

Python

The Python scripting language groups with indentation

```
i = 0
while i < 10:
    i = i + 1
    print i  # Prints 1, 2, ..., 10

i = 0
while i < 10:
    i = i + 1
print i  # Just prints 10</pre>
```

This is succinct, but can be error-prone.

How do you wrap a conditional around instructions?

Syntax and Language Design

Does syntax matter? Yes and no

More important is a language's *semantics*—its meaning.

The syntax is aesthetic, but can be a religious issue.

But aesthetics matter to people, and can be critical.

Verbosity does matter: smaller is usually better.

Too small can be problematic: APL is a succinct language with its own character set.

There are no APL programs, only puzzles.

Syntax and Language Design

Some syntax is error-prone. Classic FORTRAN example:

```
DO 5 I = 1,25 ! Loop header (for i = 1 to 25) DO 5 I = 1.25 ! Assignment to variable DO5I
```

Trying too hard to reuse existing syntax in C++:

```
vector< vector<int> > foo;
vector<vector<int>> foo; // Syntax error
```

C distinguishes > and >> as different operators.

Bjarne Stroustrup tells me they have finally fixed this.

Part IV

Modeling Sentences

Simple Sentences Are Easy to Model

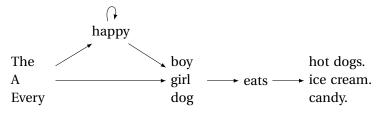
The boy eats hot dogs.

The dog eats ice cream.

Every happy girl eats candy.

A dog eats candy.

The happy happy dog eats hot dogs.

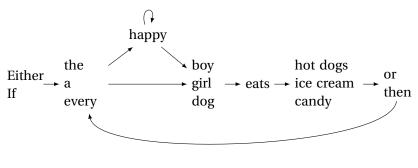


Pinker, The Language Instinct

Richer Sentences Are Harder

If the boy eats hot dogs, then the girl eats ice cream.

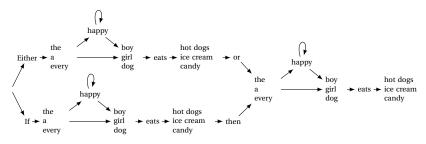
Either the boy eats candy, or every dog eats candy.



Does this work?

Automata Have Poor Memories

Want to "remember" whether it is an "either-or" or "if-then" sentence. Only solution: duplicate states.



Automata in the form of Production Rules

Problem: automata do not remember where they've been

```
S \rightarrow \text{Either } A
S \rightarrow \text{If } A
A \rightarrow the B
A \rightarrow the C
A \rightarrow a B
                                                                    B: happy
A \rightarrow a C
                                                         A:
                                                                                      C:
                                                                                                                    E:
                                           S:
                                                      the
                                                                                                              hot dogs
A \rightarrow \text{everv } B
                                                                                     boy
                                                                                              ► D: eats
                                         Either
                                                                                    girl
                                                                                                              ice cream
A \rightarrow \text{every } C
                                                                                                                                 then
                                                      every
                                                                                    dog
                                                                                                              candy
B \rightarrow \text{happy } B
B \rightarrow \text{happy } C
C \rightarrow \text{boy } D
C \rightarrow \text{girl } D
C \rightarrow \text{dog } D
D \rightarrow \text{eats } E
E \rightarrow \text{hot dogs } F
E \rightarrow \text{ice cream } F
E \rightarrow \text{candy } F
F \rightarrow \text{ or } A
F \rightarrow then A
F \rightarrow \epsilon
```

Solution: Context-Free Grammars

Context-Free Grammars have the ability to "call subroutines:"

 $S \rightarrow \text{ Either } P, \text{ or } P. \text{ Exactly two } Ps$

 $S \rightarrow \text{ If } P$, then P.

 $P \rightarrow A H N$ eats O One each of A, H, N, and O

 $A \rightarrow \text{the}$

 $A \rightarrow a$

 $A \rightarrow \text{every}$

 $H \rightarrow \text{happy } H$

 $H \rightarrow \epsilon$

 $N \rightarrow \text{boy}$

 $N \rightarrow girl$

 $N \rightarrow \log$

 $O \rightarrow \text{hot dogs}$

 $O \rightarrow \text{ice cream}$

 $O \rightarrow candy$

H is "happy" zero or more times

A Context-Free Grammar for a Simplified C

```
program \rightarrow \epsilon \mid program \ vdecl \mid program \ fdecl
    fdecl \rightarrow id (formals) \{ vdecls stmts \}
formals \rightarrow id \mid formals, id
   vdecls → vdecl | vdecls vdecl
    vdecl \rightarrow intid;
   stmts \rightarrow \epsilon \mid stmts stmt
    stmt \rightarrow expr; | return expr; | { stmts} | if ( expr) stmt |
                  if ( expr ) stmt else stmt|
                  for ( expr; expr; expr) stmt | while ( expr) stmt
    expr \rightarrow lit | id | id (actuals) | (expr) |
                  expr + expr | expr - expr | expr * expr | expr / expr |
                  expr == expr | expr |
                  expr > expr | expr > = expr | expr = expr
 actuals \rightarrow expr \mid actuals, expr
```

Part V

Constructing Grammars and Ocamlyacc

Parsing

Objective: build an abstract syntax tree (AST) for the token sequence from the scanner.

Goal: verify the syntax of the program, discard irrelevant information, and "understand" the structure of the program.

Parentheses and most other forms of punctuation removed.

Ambiguity

One morning I shot an elephant in my pajamas.

Ambiguity

One morning I shot an elephant in my pajamas. How he got in my pajamas I don't know. —Groucho Marx

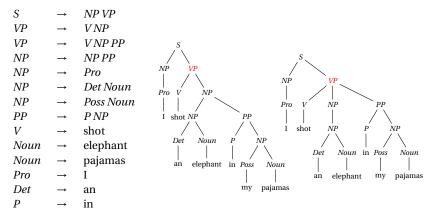






Ambiguity in English

I shot an elephant in my pajamas



Jurafsky and Martin, Speech and Language Processing

my

Poss

The Dangling Else Problem

Who owns the else?

Grammars are usually ambiguous; manuals give disambiguating rules such as C's:

As usual the "else" is resolved by connecting an else with the last encountered elseless if.

The Dangling Else Problem

```
stmt : IF expr THEN stmt
| IF expr THEN stmt ELSE stmt
```

Problem comes after matching the first statement. Question is whether an "else" should be part of the current statement or a surrounding one since the second line tells us "stmt ELSE" is possible.

The Dangling Else Problem

Some languages resolve this problem by insisting on nesting everything.

E.g., Algol 68:

if a < b then a else b fi;</pre>

"fi" is "if" spelled backwards. The language also uses do-od and case-esac.

Another Solution to the Dangling Else Problem

Idea: break into two types of statements: those that have a dangling "then" ("dstmt") and those that do not ("cstmt"). A statement may be either, but the statement just before an "else" must not have a dangling clause because if it did, the "else" would belong to it.

We are effectively carrying an extra bit of information during parsing: whether there is an open "then" clause. Unfortunately, duplicating rules is the only way to do this in a context-free grammar.

Ambiguous Arithmetic

Ambiguity can be a problem in expressions. Consider parsing

$$3 - 4 * 2 + 5$$

 $e \rightarrow e + e \mid e - e \mid e * e \mid e \mid e \mid N$

with the grammar

Operator Precedence and Associativity

Usually resolve ambiguity in arithmetic expressions

Like you were taught in elementary school:

"My Dear Aunt Sally"

Mnemonic for multiplication and division before addition and subtraction.

Operator Precedence

Defines how "sticky" an operator is.

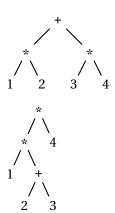
$$1 * 2 + 3 * 4$$

 \ast at higher precedence than +:

$$(1 * 2) + (3 * 4)$$

+ at higher precedence than *:

$$1 * (2 + 3) * 4$$

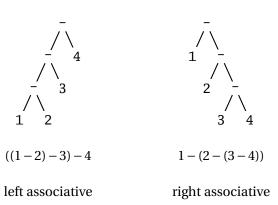


Associativity

Whether to evaluate left-to-right or right-to-left

Most operators are left-associative

$$1 - 2 - 3 - 4$$



Fixing Ambiguous Grammars

A grammar specification:

```
expr :
expr PLUS expr
expr MINUS expr
expr TIMES expr
expr DIVIDE expr
NUMBER
```

Ambiguous: no precedence or associativity.

Ocamlyacc's complaint: "16 shift/reduce conflicts."

Assigning Precedence Levels

Split into multiple rules, one per level

```
expr : expr PLUS expr
| expr MINUS expr
| term

term : term TIMES term
| term DIVIDE term
| atom

atom : NUMBER
```

Still ambiguous: associativity not defined

Ocamlyacc's complaint: "8 shift/reduce conflicts."

Assigning Associativity

Make one side the next level of precedence

```
expr : expr PLUS term
| expr MINUS term
| term
term : term TIMES atom
| term DIVIDE atom
| atom
atom : NUMBER
```

This is left-associative.

No shift/reduce conflicts.

Statement separators/terminators

C uses; as a statement terminator.

```
if (a<b)
  printf("a less");
else {
  printf("b"); printf(" less");
}</pre>
```

Pascal uses; as a statement separator.

```
if a < b then
  writeln('a less')
else begin
  write('a'); writeln(' less')
end</pre>
```

Pascal later made a final; optional.

Ocamlyacc Specifications

```
%{
    (* Header: verbatim OCaml; optional *)
%}

/* Declarations: tokens, precedence, etc. */
%%

/* Rules: context-free rules */
%%

(* Trailer: verbatim OCaml; optional *)
```

Declarations

- %token symbol...Define symbol names (exported to .mli file)
- %token < type > symbol ...Define symbols with attached attribute (also exported)
- %start symbol...Define start symbols (entry points)
- %type < type > symbol...Define the type for a symbol (mandatory for start)
- ▶ %left *symbol*...
- %right symbol...
- %nonassoc symbol...
 Define predecence and associtivity for the given symbols, listed in order from lowest to highest precedence

Rules

```
nonterminal:
   symbol ... symbol { semantic-action }
| ...
| symbol ... symbol { semantic-action }
```

- nonterminal is the name of a rule, e.g., "program," "expr"
- ► *symbol* is either a terminal (token) or another rule
- semantic-action is OCaml code evaluated when the rule is matched
- In a semantic-action, \$1, \$2, ... returns the value of the first, second, ... symbol matched
- ► A rule may include "%prec *symbol*" to override its default precedence

An Example .mly File

```
%token <int> TNT
%token PLUS MINUS TIMES DIV LPAREN RPAREN EOL
%left PLUS MINUS /* lowest precedence */
%left TIMES DIV
%nonassoc UMINUS /* highest precedence */
%start main /* the entry point */
%type <int> main
%%
main:
   expr EOL
                        { $1 }
expr:
   TNT
  | LPAREN expr RPAREN { $2 }
  expr PLUS expr { \$1 + \$3 \}
  expr MINUS expr { $1 - $3 }
  MINUS expr %prec UMINUS { - $2 }
```

Part VI

Parsing Algorithms

Parsing Context-Free Grammars

There are $O(n^3)$ algorithms for parsing arbitrary CFGs, but most compilers demand O(n) algorithms.

Fortunately, the LL and LR subclasses of CFGs have O(n) parsing algorithms. People use these in practice.

e

- $1: e \rightarrow t + e$
- $2:e \rightarrow t$
- $3: t \rightarrow \mathbf{Id} * t$
- $4: t \rightarrow \mathbf{Id}$

At each step, expand the *rightmost* nonterminal.

nonterminal

"handle": The right side of a production

 $1: e \rightarrow t + e$

 $2:e \rightarrow t$

 $3: t \rightarrow \mathbf{Id} * t$

 $4: t \rightarrow \mathbf{Id}$



At each step, expand the *rightmost* nonterminal.

nonterminal

"handle": The right side of a production

 $1: e \rightarrow t + e$

 $2: e \rightarrow t$

 $3: t \rightarrow \mathbf{Id} * t$

 $4: t \rightarrow \mathbf{Id}$

$$t + e$$
 $t + t$

At each step, expand the *rightmost* nonterminal.

nonterminal

"handle": The right side of a production

 $1: e \rightarrow t + e$

 $2: e \rightarrow t$

 $3: t \rightarrow \mathbf{Id} * t$

 $4: t \rightarrow \mathbf{Id}$

$$e$$

$$t + e$$

$$t + t$$

$$t + \mathbf{Id}$$

At each step, expand the *rightmost* nonterminal.

nonterminal

"handle": The right side of a production

 $1: e \rightarrow t + e$

 $2: e \rightarrow t$

 $3: t \rightarrow \mathbf{Id} * t$

 $4: t \rightarrow \mathbf{Id}$

$$\begin{array}{c}
e \\
t + e \\
t + t
\end{array}$$

$$t + \text{Id}$$

$$\begin{array}{c}
\text{Id} * t + \text{Id}
\end{array}$$

At each step, expand the *rightmost* nonterminal.

nonterminal

"handle": The right side of a production

```
1: e \rightarrow t + e
2: e \rightarrow t
3: t \rightarrow \mathbf{Id} * t
4: t \rightarrow \mathbf{Id}
```

$$t + e$$

$$t + t$$

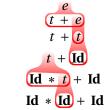
$$t + td$$

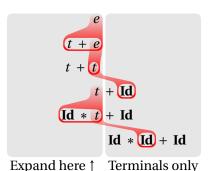
At each step, expand the *rightmost* nonterminal.

nonterminal
"handle": The right side of a production

Rightmost Derivation: What to Expand

```
1: e \rightarrow t + e
2: e \rightarrow t
3: t \rightarrow \mathbf{Id} * t
4: t \rightarrow \mathbf{Id}
```





 $1: e \rightarrow t + e$

 $2:e \rightarrow t$

 $3: t \rightarrow \mathbf{Id} * t$

 $4:t \rightarrow \mathbf{Id}$


$$\begin{array}{c}
e \\
t + e \\
t + t
\end{array}$$

$$\begin{array}{c}
t + t \\
t + t
\end{array}$$

$$\begin{array}{c}
t + t \\
t + t
\end{array}$$

$$\begin{array}{c}
t + t \\
t + t
\end{array}$$

$$\begin{array}{c}
t + t \\
t + t
\end{array}$$



 $1: e \rightarrow t + e$

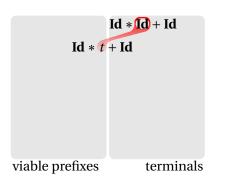
 $2:e \rightarrow t$

 $3: t \rightarrow \mathbf{Id} * t$

 $4:t \rightarrow \mathbf{Id}$

 $\begin{array}{c}
e \\
t + e \\
t + t
\end{array}$ $\begin{array}{c}
t + t \\
t + t
\end{array}$ $\begin{array}{c}
t + t \\
t + t
\end{array}$ $\begin{array}{c}
t + t \\
t + t
\end{array}$ $\begin{array}{c}
t + t \\
t + t
\end{array}$

Id



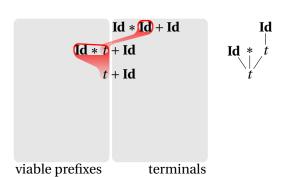
 $1: e \rightarrow t + e$

 $2:e \rightarrow t$

 $3: t \rightarrow \mathbf{Id} * t$

 $4:t \rightarrow \mathbf{Id}$

 $\begin{array}{c}
e \\
t + e \\
t + t
\end{array}$ $\begin{array}{c}
t + \text{Id} \\
\text{Id} * t + \text{Id}
\end{array}$ $\begin{array}{c}
\text{Id} * t + \text{Id} \\
\text{Id} * \text{Id} + \text{Id}
\end{array}$



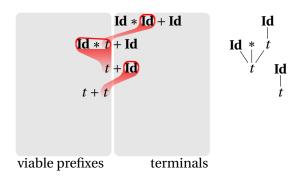
 $1: e \rightarrow t + e$

 $2:e \rightarrow t$

 $3: t \rightarrow \mathbf{Id} * t$

 $4:t \rightarrow \mathbf{Id}$

t + t t + t t + t t + t t + t t + t t + t t + t t + t



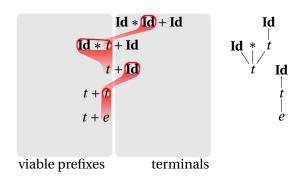
 $1: e \rightarrow t + e$

 $2:e \rightarrow t$

 $3: t \rightarrow \mathbf{Id} * t$

 $4:t \rightarrow \mathbf{Id}$

t + e t + t t + t t + t t + t t + t t + t t + t t + t t + t



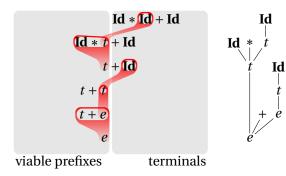
 $1: e \rightarrow t + e$

 $2:e \rightarrow t$

 $3: t \rightarrow \mathbf{Id} * t$

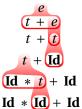
 $4:t \rightarrow \mathbf{Id}$

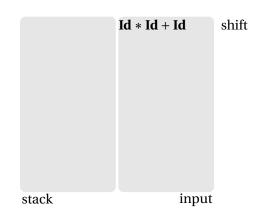
t + t t + t t + t t + t t + t t + t t + t t + t t + t t + t



Shift/Reduce Parsing Using an Oracle

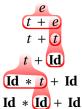
- $1:e \rightarrow t+e$
- $2:e \rightarrow t$
- $3: t \rightarrow \mathbf{Id} * t$
- $4: t \rightarrow \mathbf{Id}$

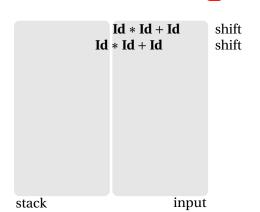




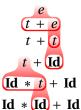
Shift/Reduce Parsing Using an Oracle

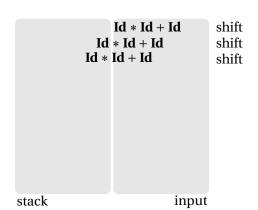
- $1: e \rightarrow t + e$
- $2:e \rightarrow t$
- $3: t \rightarrow \mathbf{Id} * t$
- $4: t \rightarrow \mathbf{Id}$





- $1: e \rightarrow t + e$
- $2:e \rightarrow t$
- $3: t \rightarrow \mathbf{Id} * t$
- $4: t \rightarrow \mathbf{Id}$





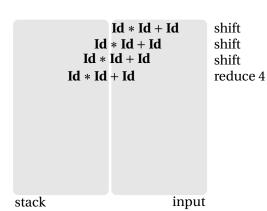
```
1: e \rightarrow t + e
```

 $2:e \rightarrow t$

 $3: t \rightarrow \mathbf{Id} * t$

 $4: t \rightarrow \mathbf{Id}$

$$t + t$$



```
1: e \rightarrow t + e
```

 $2:e \rightarrow t$

 $3: t \rightarrow \mathbf{Id} * t$

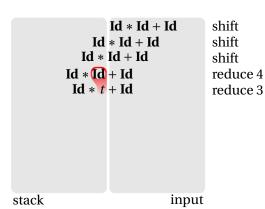
 $4: t \rightarrow \mathbf{Id}$

$$\begin{array}{c}
t + e \\
t + t
\end{array}$$

$$t + Id$$

$$\begin{array}{c}
Id * t + Id
\end{array}$$

$$Id * Id + Id$$



```
1: e \rightarrow t + e
2:e \rightarrow t
```

 $3: t \rightarrow \mathbf{Id} * t$

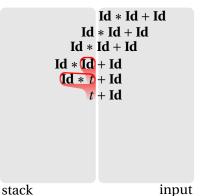
 $4: t \rightarrow \mathbf{Id}$

$$\begin{array}{c}
t + e \\
t + t
\end{array}$$

$$t + Id$$

$$Id * t + Id$$

$$Id * Id + Id$$



shift shift shift reduce 4 reduce 3 shift

```
1: e \to t + e2: e \to t
```

$$3: t \rightarrow \mathbf{Id} * t$$

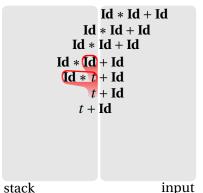
 $4: t \rightarrow \mathbf{Id}$

$$\begin{array}{c}
t + e \\
t + t
\end{array}$$

$$t + \text{Id}$$

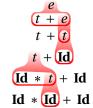
$$\text{Id} * t + \text{Id}$$

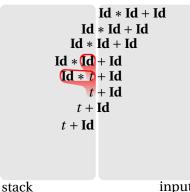
$$\text{Id} * \text{Id} + \text{Id}$$



shift shift reduce 4 reduce 3 shift shift

```
1: e \rightarrow t + e
2:e\rightarrow t
3: t \rightarrow \mathbf{Id} * t
4: t \rightarrow \mathbf{Id}
```



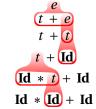


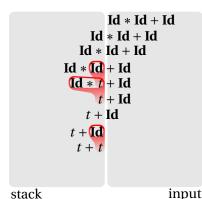
shift shift shift reduce 4 reduce 3 shift shift reduce 4

input

```
1: e \rightarrow t + e2: e \rightarrow t3: t \rightarrow \mathbf{Id} * t
```

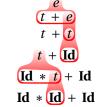
 $4: t \rightarrow \mathbf{Id}$

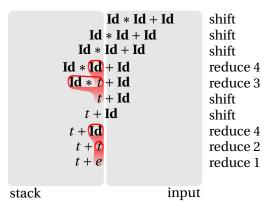




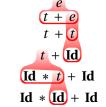
shift shift reduce 4 reduce 3 shift shift reduce 4 reduce 2

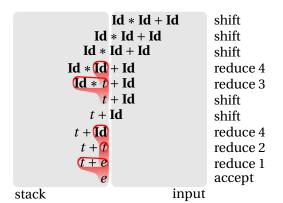
```
1: e \rightarrow t + e
2: e \rightarrow t
3: t \rightarrow \mathbf{Id} * t
4: t \rightarrow \mathbf{Id}
```





```
1: e \rightarrow t + e
2: e \rightarrow t
3: t \rightarrow \mathbf{Id} * t
4: t \rightarrow \mathbf{Id}
```





Handle Hunting

Right Sentential Form: any step in a rightmost derivation

Handle: in a sentential form, a RHS of a rule that, when rewritten, yields the previous step in a rightmost derivation.

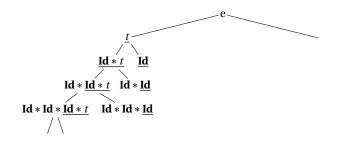
The big question in shift/reduce parsing:

When is there a handle on the top of the stack?

Enumerate all the right-sentential forms and pattern-match against them? *Usually infinite in number, but let's try anyway.*

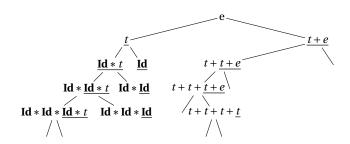
Some Right-Sentential Forms and Their Handles

```
1: e \rightarrow t + e
2: e \rightarrow t
3: t \rightarrow \mathbf{Id} * t
4: t \rightarrow \mathbf{Id}
```



Some Right-Sentential Forms and Their Handles

```
1: e \rightarrow t + e
2: e \rightarrow t
3: t \rightarrow \mathbf{Id} * t
4: t \rightarrow \mathbf{Id}
```



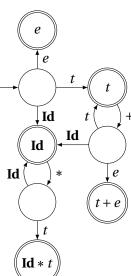
Some Right-Sentential Forms and Their Handles

```
1: e \rightarrow t + e
                                                   Patterns:
                                                                     Id * Id * \cdots * Id * t \cdots
                                                                      Id * Id * \cdots * Id \cdots
2: e \rightarrow t
                                                                      t+t+\cdots+t+e
3: t \rightarrow Id * t
                                                                      t+t+\cdots+t+\mathbf{Id}
4: t \rightarrow \mathbf{Id}
                                                                      t + t + \cdots + t + \mathbf{Id} * \mathbf{Id} * \cdots * \mathbf{Id} * t
                                                                      t + t + \cdots + t
                      Id * t
                                 Id
                                                     t+t+e
                                           t+t+t+e^{-t}
            Id * Id * t Id * Id
                                                                       t + \mathbf{Id} * t
                                                                                              t + Id
Id * Id * Id * t Id * Id * Id
                                                                                    Id * t + Id Id + Id
                                                                       Id * Id * t + Id Id * Id + Id
                                                     Id * Id * Id * t + Id
                                                                                   Id * Id * Id + Id
```

The Handle-Identifying Automaton

Magical result, due to Knuth: *An automaton suffices to locate a handle in a right-sentential form.*

```
\mathbf{Id} * \mathbf{Id} * \cdots * \underline{\mathbf{Id}} * \underline{t} \cdots
\mathbf{Id} * \mathbf{Id} * \cdots * \underline{\mathbf{Id}} \cdots
t + t + \cdots + \underline{t + e}
t + t + \cdots + t + \underline{\mathbf{Id}}
t + t + \cdots + t + \underline{\mathbf{Id}} * \underline{\mathbf{Id}} * \cdots * \underline{\mathbf{Id}} * \underline{t}
t + t + \cdots + \underline{t}
e
```



Building the Initial State of the LR(0) Automaton

 $1: e \rightarrow t + e$

 $2:e \rightarrow t$

 $3: t \rightarrow \mathbf{Id} * t$

 $4: t \rightarrow \mathbf{Id}$

Key idea: automata identify viable prefixes of right sentential forms. Each state is an equivalence class of possible places in productions.

At the beginning, any viable prefix must be at the beginning of a string expanded from e. We write this condition " $e' \rightarrow \&e$ "

Building the Initial State of the LR(0) Automaton

 $1: e \rightarrow t + e$

 $2:e \rightarrow t$

 $3: t \rightarrow \mathbf{Id} * t$

 $4: t \rightarrow \mathbf{Id}$

 $e' \to @e$ $e \to @t + e$ $e \to @t$

Key idea: automata identify viable prefixes of right sentential forms. Each state is an equivalence class of possible places in productions.

At the beginning, any viable prefix must be at the beginning of a string expanded from e. We write this condition " $e' \rightarrow \&e$ "

There are two choices for what an e may expand to: t + e and t. So when $e' \to \&e$, $e \to \&t + e$ and $e \to \&t$ are also true, i.e., it must start with a string expanded from t.

Building the Initial State of the LR(0) Automaton

 $e' \rightarrow \mathfrak{C}e$ $e \rightarrow \mathfrak{C}t + e$ $e \rightarrow \mathfrak{C}t$ $e \rightarrow \mathfrak{C}t$ $t \rightarrow \mathfrak{C}\mathbf{Id} * t$ $t \rightarrow \mathfrak{C}\mathbf{Id}$

Key idea: automata identify viable prefixes of right sentential forms. Each state is an equivalence class of possible places in productions.

At the beginning, any viable prefix must be at the beginning of a string expanded from e. We write this condition " $e' \rightarrow \&e$ "

There are two choices for what an e may expand to: t + e and t. So when $e' \to \&e$, $e \to \&t + e$ and $e \to \&t$ are also true, i.e., it must start with a string expanded from t.

Similarly, *t* must be either $\mathbf{Id} * t$ or \mathbf{Id} , so $t \to \mathbf{CId} * t$ and $t \to \mathbf{CId}$.

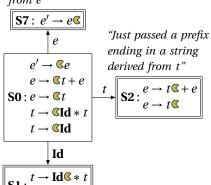
This reasoning is a *closure* operation like ϵ -closure in subset construction.

 $e' \rightarrow \mathfrak{C}e$ $e \rightarrow \mathfrak{C}t + e$ $\mathbf{S0}: e \rightarrow \mathfrak{C}t$ $t \rightarrow \mathfrak{C}\mathbf{Id} * t$ $t \rightarrow \mathfrak{C}\mathbf{Id}$

The first state suggests a viable prefix can start as any string derived from *e*, any string derived from *t*, or **Id**.

Building the LR(0) Automaton "Just passed a

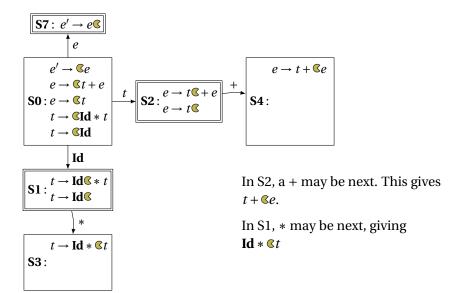
"Just passed a string derived from e"

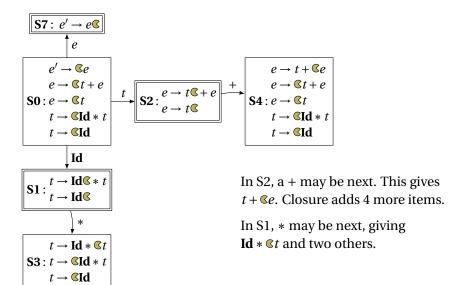


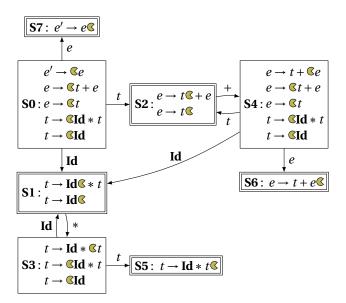
"Just passed a prefix that ended in an **Id**"

The first state suggests a viable prefix can start as any string derived from e, any string derived from t, or **Id**.

The items for these three states come from advancing the across each thing, then performing the closure operation (vacuous here).







The FIRST function

If you can derive a string that starts with terminal t from some sequence of terminals and nonterminals α , then $t \in FIRST(\alpha)$.

- 1. Trivially, $FIRST(X) = \{X\}$ if X is a terminal.
- 2. If $X \to \epsilon$, then add ϵ to FIRST(X).
- 3. For each production $X \to Y \cdots$, add $FIRST(Y) \{\epsilon\}$ to FIRST(X). If X can produce something, X can start with whatever that starts with
- 4. For each production $X \to Y_1 \cdots Y_k Z \cdots$ where $\epsilon \in \text{FIRST}(Y_i)$ for i = 1, ..., k, add $\text{FIRST}(Z) \{\epsilon\}$ to FIRST(X).

 Skip all potential ϵ 's at the beginning of whatever X produces

$1: e \rightarrow t + e$	$FIRST(\mathbf{Id}) = {\mathbf{Id}}$
$2:e \rightarrow t$	$FIRST(t) = \{Id\}$ because $t \to Id * t$ and $t \to Id$
$3: t \to \mathbf{Id} * t$ $4: t \to \mathbf{Id}$	FIRST(e) = { Id } because $e \rightarrow t + e$, $e \rightarrow t$, and FIRST(t) = { Id }.

- 1. Add \$ ("end-of-input") to FOLLOW(S) (start symbol). *End-of-input comes after the start symbol*
- 2. For each production $\rightarrow \cdots A\alpha$, add FIRST(α) $\{\epsilon\}$ to FOLLOW(A). *A is followed by the first thing after it*
- 3. For each production $A \rightarrow \cdots B$ or $a \rightarrow \cdots B\alpha$ where $\epsilon \in FIRST(\alpha)$, then add everything in FOLLOW(A) to FOLLOW(B).

 If B appears at the end of a production, it can be followed by whatever follows that production

```
1: e \rightarrow t + e FOLLOW(e) = {$}

2: e \rightarrow t FOLLOW(t) = { }

3: t \rightarrow \mathbf{Id} * t 1. Because e is the start symbol

FIRST(t) = {\mathbf{Id}}

FIRST(e) = {\mathbf{Id}}
```

- 1. Add \$ ("end-of-input") to FOLLOW(S) (start symbol). *End-of-input comes after the start symbol*
- 2. For each production $\rightarrow \cdots A\alpha$, add FIRST(α) $\{\epsilon\}$ to FOLLOW(A). *A is followed by the first thing after it*
- 3. For each production $A \rightarrow \cdots B$ or $a \rightarrow \cdots B\alpha$ where $\epsilon \in FIRST(\alpha)$, then add everything in FOLLOW(A) to FOLLOW(B).

 If B appears at the end of a production, it can be followed by whatever follows that production

```
1: e \rightarrow t + e
2: e \rightarrow t
3: t \rightarrow \mathbf{Id} * t
4: t \rightarrow \mathbf{Id}
FIRST(t) = \{\mathbf{Id}\}
FIRST(e) = \{\mathbf{Id}\}
FOLLOW(e) = \{\$\}
FOLLOW(e) = \{\$\}
2. Because <math>e \rightarrow \underline{t} + e \text{ and } \text{FIRST}(+) = \{+\}
```

- 1. Add \$ ("end-of-input") to FOLLOW(S) (start symbol). *End-of-input comes after the start symbol*
- 2. For each production $\rightarrow \cdots A\alpha$, add FIRST(α) $\{\epsilon\}$ to FOLLOW(A). *A is followed by the first thing after it*
- 3. For each production $A \to \cdots B$ or $a \to \cdots B\alpha$ where $\epsilon \in FIRST(\alpha)$, then add everything in FOLLOW(A) to FOLLOW(B).

 If B appears at the end of a production, it can be followed by whatever follows that production

```
1: e \rightarrow t + e FOLLOW(e) = {$}

2: e \rightarrow t FOLLOW(t) = {+,$}

3: t \rightarrow \mathbf{Id} * t 3. Because e \rightarrow \underline{t} and $ \in \text{FOLLOW}(e)

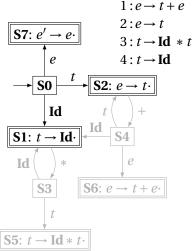
FIRST(t) = {\mathbf{Id}}

FIRST(e) = {\mathbf{Id}}
```

- 1. Add \$ ("end-of-input") to FOLLOW(S) (start symbol). *End-of-input comes after the start symbol*
- 2. For each production $\rightarrow \cdots A\alpha$, add FIRST(α) $\{\epsilon\}$ to FOLLOW(A). *A is followed by the first thing after it*
- 3. For each production $A \to \cdots B$ or $a \to \cdots B\alpha$ where $\epsilon \in FIRST(\alpha)$, then add everything in FOLLOW(A) to FOLLOW(B).

 If B appears at the end of a production, it can be followed by whatever follows that production

$1: e \rightarrow t + e$	$FOLLOW(e) = \{\$\}$
$2:e \rightarrow t$	$FOLLOW(t) = \{+,\$\}$
$3: t \rightarrow \mathbf{Id} * t$	Fixed-point reached: applying any rule does
$4:t\rightarrow \mathbf{Id}$	not change any set
$FIRST(t) = { Id }$	not change any set
$FIRST(e) = \{ \mathbf{Id} \}$	

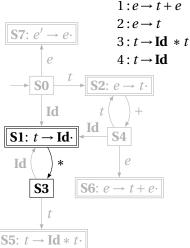


 $FOLLOW(e) = \{\$\}$

 $FOLLOW(t) = \{+, \$\}$

State		Act	Goto			
	Id	+	*	\$	\overline{e}	t
0	sl				7	2

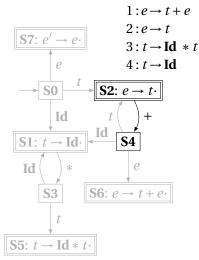
From S0, shift an **Id** and go to S1; or cross a *t* and go to S2; or cross an *e* and go to S7.



S5: $t \rightarrow Id * t$
$FOLLOW(e) = \{\$\}$
$FOLLOW(t) = \{+, \$\}$

State		Action				oto
	Id	+	*	\$	\overline{e}	t
0	s1				7	2
1		r4	s3	r4		

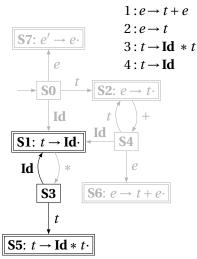
From S1, shift a * and go to S3; or, if the next input \in FOLLOW(t), reduce by rule 4.



$FOLLOW(e) = \{\$\}$	
$FOLLOW(t) = \{+, 3\}$	\$

State		Act	ion		Go	oto
	Id	+	*	\$	\overline{e}	t
0	s1				7	2
1		r4	s3	r4		
2		s4		r2		

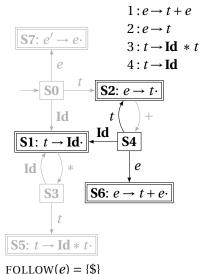
From S2, shift a + and go to S4; or, if the next input \in FOLLOW(e), reduce by rule 2.



FOLLOW(e) = {\$} FOLLOW(t) = {+,\$}

State		Act	ion		Go	oto
	Id	+	*	\$	\overline{e}	t
0	s1				7	2
1		r4	s3	r4		
2		s4		r2		
3	s1					5

From S3, shift an **Id** and go to S1; or cross a *t* and go to S5.



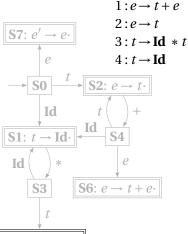
 $FOLLOW(t) = \{+, \$\}$

State		Action				
	Id	+	*	\$	\overline{e}	t
0	sl				7	2
1		r4	s3	r4		
2		s4		r2		
3	s1					5
4	s1				6	2

From S4, shift an **Id** and go to S1; or cross an *e* or a *t*.

State

TA



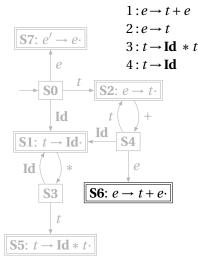
	ıa	+	*	\$	e	τ
0	sl				7	2
1		r4	s3	r4 r2		
2		s4		r2		
3	sl					5 2
4	s1				6	2
2 3 4 5	sl sl	r3		r3		
	•					

Action

Goto

S5: $t \rightarrow \mathbf{Id} * t$ ·

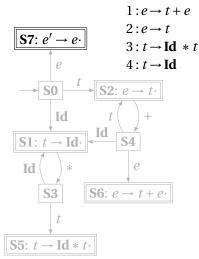
FOLLOW(e) = {\$} FOLLOW(t) = {+,\$} From S5, reduce using rule 3 if the next symbol \in FOLLOW(t).



$FOLLOW(e) = \{\$\}$
$FOLLOW(t) = \{+, \$\}$

State		Action				
	Id	+	*	\$	\overline{e}	t
0	s1				7	2
1		r4	s3	r4		
2		s4		r2		
3	s1					5
4	s1				6	2
5		r3		r3		
6				r1		

From S6, reduce using rule 1 if the next symbol \in FOLLOW(e).



$FOLLOW(e) = \{\$\}$	
$FOLLOW(t) = \{+, \$\}$	ì

State		Act	ion		Go	oto
	Id	+	*	\$	\overline{e}	t
0	s1				7	2
1		r4	s3	r4		
2		s4		r2		
3	s1					5
4	s1				6	5 2
5		r3		r3		
6				r1		
7				\checkmark		

If, in S7, we just crossed an *e*, accept if we are at the end of the input.

 $1: e \rightarrow t + e$

 $2:e \rightarrow t$

 $3: t \rightarrow \mathbf{Id} * t$

 $4: t \rightarrow \mathbf{Id}$

State		Action				oto
	Id	+	*	\$	\overline{e}	t
0	s1				7	2
1		r4	s3	r4		
2		s4		r2		
3	s1					5
4	s1				6	2
5		r3		r3		
6				r1		
7				\checkmark		

Stack	Input	Action
	0 Id * Id + Id\$	Shift, goto 1

Look at the state on top of the stack and the next input token.

Find the action (shift, reduce, or error) in the table.

In this case, shift the token onto the stack and mark it with state 1.

 $1: e \rightarrow t + e$

 $2:e \rightarrow t$

 $3: t \rightarrow \mathbf{Id} * t$

 $4: t \rightarrow \mathbf{Id}$

State		Action			Go	oto
	Id	+	*	\$	\overline{e}	t
0	s1				7	2
1		r4	s3	r4		
2		s4		r2		
3	s1					5
4	s1				6	2
5		r3		r3		
6				r1		
7				\checkmark		

Stack	Input	Action	
0	Id * Id + Id \$	Shift, goto 1	
0 Id	* Id + Id \$	Shift, goto 3	

Here, the state is 1, the next symbol is *, so shift and mark it with state 3.

 $1: e \rightarrow t + e$

 $2:e \rightarrow t$

 $3: t \rightarrow \mathbf{Id} * t$

 $4: t \rightarrow \mathbf{Id}$

State		Action			Go	oto
	Id	+	*	\$	\overline{e}	t
0	s1				7	2
1		r4	s3	r4		
2		s4		r2		
3	s1					5
4	s1				6	2
5		r3		r3		
6				r1		
7				\checkmark		

Stack	Input	Action
0 • Id	Id * Id + Id \$	Shift, goto 1
0 1	* Id + Id \$	Shift, goto 3
0 Id * 1 3	Id + Id \$	Shift, goto 1
0 Id * Id 1 3 1	+ Id \$	Reduce 4

Here, the state is 1, the next symbol is +. The table says reduce using rule 4.

 $1: e \rightarrow t + e$

 $2:e \rightarrow t$

 $3: t \rightarrow \mathbf{Id} * t$

 $4: t \rightarrow \mathbf{Id}$

State		Action			Go	oto
	Id	+	*	\$	\overline{e}	t
0	s1				7	2
1		r4	s3	r4		
2		s4		r2		
3	s1					5 2
4	s1				6	2
5		r3		r3		
6				rl		
7				\checkmark		

Stack	Input	Action
0	Id * Id + Id \$	Shift, goto 1
0 Id	* Id + Id \$	Shift, goto 3
0 Id * 3	Id + Id \$	Shift, goto 1
0 Id * Id 1 3 1	+ Id \$	Reduce 4
0 Id * 1 3	+ Id \$	

Remove the RHS of the rule (here, just **Id**), observe the state on the top of the stack, and consult the "goto" portion of the table.

 $1: e \rightarrow t + e$

 $2:e \rightarrow t$

 $3: t \rightarrow \mathbf{Id} * t$

 $4: t \rightarrow \mathbf{Id}$

State		Action			Go	oto
	Id	+	*	\$	\overline{e}	t
0	s1				7	2
1		r4	s3	r4		
2		s4		r2		
3	s1					5
4	s1				6	2
5		r3		r3		
6				r1		
7				\checkmark		

Stack	Input	Action
0	Id * Id + Id \$	Shift, goto 1
0 Id 1	* Id + Id \$	Shift, goto 3
0 Id * 3	Id + Id \$	Shift, goto 1
0 Id * Id 1 3 1	+ Id \$	Reduce 4
$0 \begin{array}{cccccccccccccccccccccccccccccccccccc$	+ Id \$	Reduce 3

Here, we push a t with state 5. This effectively "backs up" the LR(0) automaton and runs it over the newly added nonterminal.

In state 5 with an upcoming +, the action is "reduce 3."

 $1: e \rightarrow t + e$

 $2:e \rightarrow t$

 $3: t \rightarrow \mathbf{Id} * t$

 $4: t \rightarrow \mathbf{Id}$

State	Action			Goto		
	Id	+	*	\$	\overline{e}	t
0	s1				7	2
1		r4	s3	r4		
2		s4		r2		
3	s1					5
4	sl				6	2
5		r3		r3		
6				r1		
7				\checkmark		

Input	Action
Id * Id + Id \$	Shift, goto
* Id + Id \$	Shift, goto
Id + Id \$	Shift, goto
+ Id \$	Reduce 4
+ Id \$	Reduce 3
+ Id \$	Shift, goto
	Id * Id + Id \$ * Id + Id \$ Id + Id \$ + Id \$ + Id \$

This time, we strip off the RHS for rule 3, $\mathbf{Id} * t$, exposing state 0, so we push a t with state 2.

$1: e \rightarrow t + e$	
$2: e \rightarrow t$	
$3: t \rightarrow \mathbf{Id} * t$	
$4:t\rightarrow \mathbf{Id}$	
	_

State	Action			Goto		
	Id	+	*	\$	e	t
0	s1				7	2
1		r4	s3	r4		
2		s4		r2		
3	sl					5
4	s1				6	2
5		r3		r3		
6				r1		
7				\checkmark		

_	
Id * Id + Id \$	Shift, goto 1
* Id + Id \$	Shift, goto 3
Id + Id \$	Shift, goto 1
+ Id \$	Reduce 4
+ Id \$	Reduce 3
	Shift, goto 4
	Shift, goto 1
	C
\$	Reduce 4
\$	Reduce 2
\$	Reduce 1
\$	Accept
1	•
	* Id + Id \$ Id + Id \$ + Id \$ + Id \$ + Id \$ Id \$ \$ \$ \$ \$

Input

Action

Stack

The Punchline

This is a tricky, but mechanical procedure. The Ocamlyacc parser generator uses a modified version of this technique to generate fast bottom-up parsers.

You need to understand it to comprehend error messages:

Shift/reduce conflicts are caused by a state like

$$t \rightarrow \cdot \mathbf{Else} \, s$$
 $t \rightarrow \cdot$

If the next token is **Else**, do you reduce it since **Else** may follow a *t*, or shift it?

Reduce/reduce conflicts are caused by a state like

$$t \to \mathbf{Id} * t \cdot e \to t + e \cdot$$

Do you reduce by " $t \rightarrow \mathbf{Id} * t$ " or by " $e \rightarrow t + e$ "?