ASTs, Objective CAML, and Ocamlyacc

Stephen A. Edwards

Columbia University

Fall 2012



Parsing and Syntax Trees

Parsing decides if the program is part of the language.

Not that useful: we want more than a yes/no answer.

Like most, parsers generated by *ocamlyacc* can include *actions*: pieces of code that run when a rule is matched.

Top-down parsers: actions executed during parsing rules.

Bottom-up parsers: actions executed when rule is "reduced." (ocamlyacc)

Actions

Simple languages can be interpreted just with parser actions.

```
%token PLUS MINUS TIMES DIVIDE
%token EOF
%token <int> LTT
%left PLUS MINUS
%left TIMES DIVIDE
%start top
%type <int> top
%%
top : expr EOF { $1 }
expr
  : expr PLUS expr { $1 + $3 }
   expr MINUS expr { $1 - $3 }
   expr TIMES expr \{ \$1 * \$3 \}
   expr DIVIDE expr { $1 / $3 }
   LIT
                     { $1 }
```

Actions

Even in a parser for an interpreter, actions usually build a data structure that represents the program.

Separates parsing from translation.

Makes modification easier by minimizing interactions.

Allows parts of the program to be analyzed in different orders.

Bottom-up parsers can only build bottom-up data structures.

Children known first, parents later.

Context of an object only established later.

What To Build?

Typically, an Abstract Syntax Tree that represents the program.

Represents the syntax of the program almost exactly, but easier for later passes to deal with.

Punctuation, whitespace, other irrelevant details omitted.

Abstract vs. Concrete Trees

Like scanning and parsing, objective is to discard irrelevant details.

E.g., comma-separated lists are nice syntactically, but later stages probably just want lists.

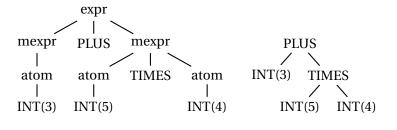
AST structure almost a direct translation of the grammar.



Abstract vs. Concrete Trees

```
expr : mexpr PLUS mexpr { ... };
mexpr : atom TIMES atom { ... };
atom : INT { ... };
```

$$3 + 5 * 4$$



Concrete Parse Tree

Abstract Syntax Tree

Part I

Designing ASTs







Designing an AST Structure

Sequences of things

 $Removing\ unnecessary\ punctuation$

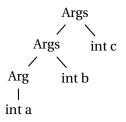
Additional grouping

How to factor

One Way to Handle Comma-Separated Lists

```
{
  type args = Arg of arg | Args of args * arg
  type arg = ...
}
args : LPAREN arglist RPAREN { $2 }
arglist : arglist COMMA arg { Args($1, $3) }
  | arg { Arg($1) }
```

int gcd(int a, int b, int c)



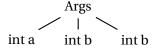
Drawbacks:

Many unnecessary nodes
Branching suggests recursion
Harder for later routines to get the data they want

A Better Way to Handle Comma-Separated Lists

Better to choose a simpler structure for the tree: use lists

int gcd(int a, int b, int c)



Removing Unnecessary Punctuation

Punctuation makes the syntax readable, unambiguous.

Information represented by structure of the AST

Things typically omitted from an AST

- ParenthesesGrouping and precedence/associativity overrides
- Separators (commas, semicolons)
 Mark divisions between phrases. Probably want a list of items in the AST.
- Extra keywords
 while-do, if-then-else. Just want a "While" constructor with
 two children.

How to factor

Two possible ways to represent binary operators:

```
type expr =
  Plus of expr * expr
| Minus of expr * expr
| Times of expr * expr
| ...
```

```
type binop = Plus | Minus | Times | ...


type expr =
  Binop of expr * binop * expr
| ...
```

Each has advantages and disadvantages

Main question is how nice the later code looks. Is each operator a special case, or can you handle them all at once?

Part II

Walking ASTs



It's easy in O'Caml

```
type operator = Add | Sub | Mul | Div
type expr =
    Binop of expr * operator * expr
  | Lit of int
let rec eval = function
    Lit(x) \rightarrow x
  \mid Binop(e1, op, e2) ->
      let v1 = eval \ e1 and v2 = eval \ e2 in
      match op with
         Add \rightarrow v1 + v2
       | Sub -> v1 - v2
       \mid Mu1 \rightarrow v1 * v2
       | Div -> v1 / v2
```

Comments on ASTs

Two ways to handle optional clauses:

```
type stmt =
   If of expr * stmt * stmt option
let rec eval = function
    If(e, s1, None) -> ...
  | If(e, s1, Some(s2)) \rightarrow \dots
(* or *)
let rec eval = function
  If(e, s1, s2) \rightarrow \dots
     match s2 with
        None -> ...
      \mid Some(s) \rightarrow \dots
```

```
type stmt =
    If of expr * stmt
    | IfElse of expr * stmt * stmt
    | ...

let rec eval = function
    If(e, s) -> ...
    | IfElse(e, s1, s2) -> ...
```