
# Logic Programming: Prolog

**COMS W4115** 



Aristotle

Prof. Stephen A. Edwards
Spring 2007
Columbia University
Department of Computer Science

# Logic

All Caltech graduates are nerds.

Stephen is a Caltech graduate.

Is Stephen a nerd?





#### **Prolog**

```
All Caltech graduates are nerds. nerd(X) := techer(X).
```

Stephen is a Caltech graduate. techer(stephen).

Is Stephen a nerd? ?- nerd(stephen).

yes

## **More Logic**

"My Enemy's Enemy is My Friend."

#### The Basic Idea of Prolog

- Al programs often involve searching for the solution to a problem.
- Why not provide this search capability as the underlying idea of the language?
- Result: Prolog

## **Prolog**

Mostly declarative.

Program looks like a declaration of facts plus rules for deducing things.

"Running" the program involves answering questions that refer to the facts or can be deduced from them.

More formally, you provide the axioms, and Prolog tries to prove theorems.

## **Prolog Execution**

#### **Facts**

```
nerd(X) :- techer(X).
techer(stephen).
```

#### Query

?- nerd(stephen).

→ Search (Execution)

Result yes

# Simple Searching

Starts with the query:

```
?- nerd(stephen).
```

Can we convince ourselves that nerd(stephen) is true given the facts we have?

```
techer(stephen).
nerd(X) :- techer(X).
```

First says techer(stephen) is true. Not helpful.

Second says that we can conclude nerd(X) is true if we can conclude techer(X) is true. More promising.

# Simple Searching

```
techer(stephen).
nerd(X) :- techer(X).
?- nerd(stephen).
```

Unifying nerd(stephen) with the head of the second rule, nerd(X), we conclude that X = stephen.

We're not done: for the rule to be true, we must find that all its conditions are true. X = stephen, so we want techer(stephen) to hold.

This is exactly the first clause in the database; we're satisfied. The query is simply true.

## **More Clever Searching**

```
techer(stephen).
techer(todd).
nerd(X) :- techer(X).
?- nerd(X).
```

"Tell me about everybody who's provably a nerd."

As before, start with query. Rule only interesting thing.

Unifying nerd(X) with nerd(X) is vacuously true, so we need to establish techer(X).

## **More Clever Searching**

```
techer(stephen).
techer(todd).
nerd(X) :- techer(X).
?- nerd(X).
```

Unifying techer(X) with techer(stephen) succeeds, setting X = stephen, but we're not done yet.

Unifying techer(X) with techer(todd) also succeeds, setting X = todd, but we're still not done.

Unifying techer(X) with nerd(X): - fails, returning no.

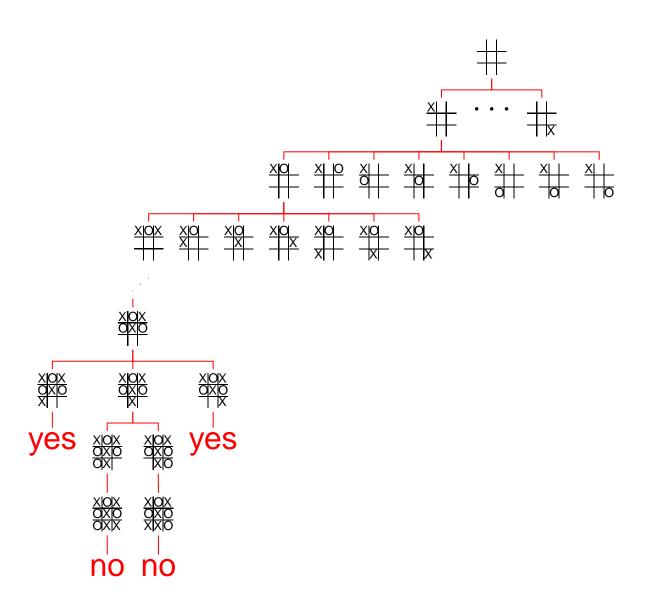
## **More Clever Searching**

```
> ~/tmp/beta-prolog/bp
Beta-Prolog Version 1.2 (C) 1990-1994.
| ?- [user].
:techer(stephen).
:techer(todd).
:nerd(X) :- techer(X).
| : ^D
yes
\mid ?- nerd(X).
X = stephen?;
X = todd?;
no
```

#### **Order Matters**

```
> ~/tmp/beta-prolog/bp
Beta-Prolog Version 1.2 (C) 1990-1994.
?- [user].
:techer(todd).
:techer(stephen).
:nerd(X) :- techer(X).
| : ^D
yes
\mid ?- nerd(X). \rightarrow Todd returned first
X = todd?;
X = stephen?;
no
```

## **Searching and Backtracking**



#### The Prolog Environment

Database consists of clauses.

Each clause consists of terms, which may be constants, variables, or structures.

Constants: foo my\_Const + 1.43

Variables: X Y Everybody My\_var

Structures: rainy(rochester)

teaches(edwards, cs4115)

#### **Structures and Functors**

A structure consists of a functor followed by an open parenthesis, a list of comma-separated terms, and a close parenthesis:

```
paren must follow immediately
bin_tree( foo, bin_tree(bar, glarch) )
What's a structure? Whatever you like.
A predicate nerd(stephen)
A relationship teaches(edwards, cs4115)
A data structure bin(+, bin(-, 1, 3), 4)
```

#### Unification

Part of the search procedure that matches patterns.

The search attempts to match a goal with a rule in the database by unifying them.

#### Recursive rules:

- A constant only unifies with itself
- Two structures unify if they have the same functor, the same number of arguments, and the corresponding arguments unify
- A variable unifies with anything but forces an equivalence

#### **Unification Examples**

The = operator checks whether two structures unify:

```
| ?- a = a.
                            % Constant unifies with itself
ves
| ?- a = b.
                            % Mismatched constants
no
| ?- 5.3 = a.
                            % Mismatched constants
no
?-5.3 = X.
X = 5.3?;
                            % Variables unify
no
\mid ?- foo(a,X) = foo(X,b).
                            % X=a required, but inconsistent
?- foo(a,X) = foo(X,a).
                            % X=a is consistent
X = a?:
no
?- foo(X,b) = foo(a,Y).
X = a
                            % X=a, then b=Y
Y = b?;
no
?- foo(X,a,X) = foo(b,a,c).
                            % X=b required, but inconsistent
no
```

# The Searching Algorithm

```
search(goal g, variables e)
 for each clause h:-t_1,\ldots,t_n in the database
   e = unify(g, h, e)
   if successful,
     for each term t_1, \ldots, t_n,
      e = \operatorname{search}(t_k, e)
     if all successful, return e
 return no
```



This is very abstract; real algorithm includes backtracking

#### **Order matters**

```
search(goal g, variables e) In the order they appear
 for each clause \mathcal{H}:-t_1,\ldots,t_n in the database
   e = unify(g, h, e)
   if successful,
                     In the order they appear
     for each term t_1, \ldots, t_n,
      e = \operatorname{search}(t_k, e)
     if all successful, return e
 return no
```

## **Order Affects Efficiency**

#### Consider the query

```
?- path(a, a).
```

Good programming practice: Put the easily-satisfied clauses first.

# **Order Affect Efficiency**

```
edge(a, b). edge(b, c).
edge(c, d). edge(d, e).
edge(b, e). edge(d, f).

path(X, Y):-
    edge(X, Z), path(Z, Y).

path(X, X).

Consider the query

- path(a, a)

path(a, a)

path(a, a)

path(a, a)

path(a, a)

path(a, a)

|
path(b, a)
```

Will eventually produce the right answer, but will spend much more time doing so.

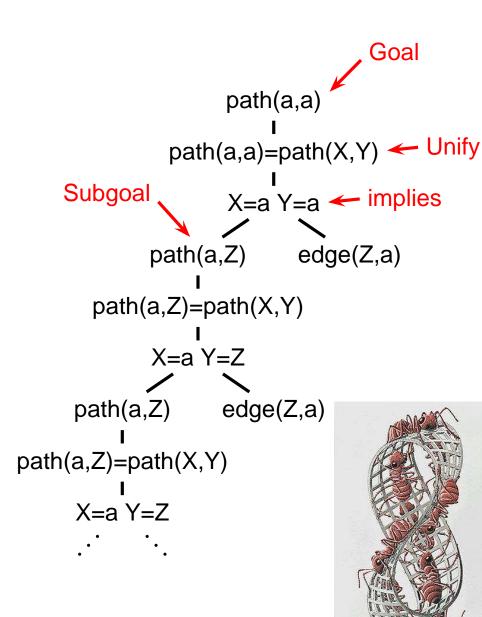
#### Order can cause Infinite Recursion

```
edge(a, b). edge(b, c).
edge(c, d). edge(d, e).
edge(b, e). edge(d, f).
path(X, Y) :-
   path(X, Z), edge(Z, Y).
path(X, X).
```

#### Consider the query

?- path(a, a).

Like LL(k) grammars.



## Bill and Ted in Prolog

```
super_band(X) :- on_guitar(X, eddie_van_halen).
on_guitar(X, eddie_van_halen) :- triumphant_video(X).
triumphant_video(X) :- decent_instruments(X).
decent_instruments(X) :- know_how_to_play(X).
know_how_to_play(X) :- on_guitar(X, eddie_van_halen).
```

super\_band(wyld\_stallyns).

What will Bill and Ted do?



# Prolog as an Imperative Language

A declarative statement such as

P if Q and R and S

can also be interpreted procedurally as

To solve P, solve Q, then R, then S.

This is the problem with the last path example.

```
path(X, Y) := path(X, Z), edge(Z, Y).
```

"To solve P, solve P..."

#### Prolog as an Imperative Language

```
go :- print(hello_), print(world).
?- go.
hello_world
yes
```

#### Cuts

Ways to shape the behavior of the search:

- Modify clause and term order.
   Can affect efficiency, termination.
- "Cuts"
   Explicitly forbidding further backtracking.



#### Cuts

When the search reaches a cut (!), it does no more backtracking.

```
techer(stephen) :- !.
techer(todd).
nerd(X) :- techer(X).
?- nerd(X).
X= stephen?;
no
```



## **Controlling Search Order**

Prolog's ability to control search order is crude, yet often critical for both efficiency and termination.

- Clause order
- Term order
- Cuts

Often very difficult to force the search algorithm to do what you want.

# **Elegant Solution Often Less Efficient**

#### Natural definition of sorting is inefficient:

```
sort(L1, L2) :- permute(L1, L2), sorted(L2).
permute([], []).
permute(L, [H|T]) :-
   append(P, [H|S], L), append(P, S, W), permute(W, T).
```

#### Instead, need to make algorithm more explicit:

```
qsort([], []).
qsort([A|L1, L2) :- part(A, L1, P1, S1),
    qsort(P1, P2), qsort(S1, S2), append(P2, [A|S2], L2).
part(A, [], [], []).
part(A, [H|T], [H|P], S) :- A >= H, part(A, T, P S).
part(A, [H|T], P, [H|S]) :- A < H, part(A, T, P S).</pre>
```

# **Prolog's Failings**

Interesting experiment, and probably perfectly-suited if your problem happens to require an Al-style search.

Problem is that if your peg is round, Prolog's square hole is difficult to shape.

No known algorithm is sufficiently clever to do smart searches in all cases.

Devising clever search algorithms is hardly automated: people get PhDs for it.