Concurrency in Java and **Real-Time Operating Systems**

Languages for Embedded Systems

Prof. Stephen A. Edwards Summer 2004 NCTU. Taiwan









The Java Language

Developed by James Gosling et al. at Sun Microsystems in the early 1990s

Originally called "Oak"

First intended application was as an OS for TV set top boxes

Main goals were portability and safety

Originally for embedded consumer software



Aside: The JVM

```
int gcd(int a, int b) # javap -c Gcd
                               Method int gcd(int, int)
0 goto 19
  while (a != b) {
  if (a > b)
   a -= b;
                                   3 iload_1
4 iload_2
     else
b -= a;
                                    5 if icmple 15
  return a;
                                   8 iload_1
9 iload 2
                                                         // Push a
// Push b
                                  10 isub
11 istore_1
12 goto 19
                                                         // a - b
// Store new a
A stack-based
machine langauge.
                                  15 iload_2
16 iload_1
Mostly low-level
operations (e.g., add
                                                         // Store new h
                                  18 istore_2
top two stack
                                  19 iload_1
20 iload 2
                                                         // Push a // Push b
elements), but also
virtual method
                                  21 if_icmpne 3
                                                        // if a != b goto 3
dispatch.
                                  24 iload_1
25 ireturn
```

Aside: The JVM

Advantages:

Trivial translation of expressions

Trivial interpreters

No problems with exhausting registers

Often compact

Disadvantages:

Semantic gap between stack operations and modern register machines

Hard to see what communicates with what

Difficult representation for optimization

JVM: The Lesson

The Java Language

added to web browsers

Set-top boxes: nobody cared at the time

Incompatible Java implementations

· Few users had enough bandwidth

· Fantastically slow Java interpreters

marketing, has taken over this role.

A partial failure despite agressive Sun marketing.

Javascript, a high-level scripting language that has nothing to do with the Java language, but leverages Sun's

If you're going to interpret something, its level of abstraction must be sufficiently higher than assembly to offset the cost of interpretation.

Java bytecode is stack-based and therefore fairly close to assembly. Usual interpreters run at 1/10th the speed of equivalent C.

Just-in-time compilers, which translate Java bytecode to native assembly and cache the results, are the current solution.

The Java Language

Where does Java succeed?

Corporate programming

- · E.g., dynamic web page generation from large corporate databases in banks
- · Environment demands simpler language
- · Unskilled programmers, unreleased software
- Speed, Space not critical
- Tends to be run on very large servers
- · Main objective is reduced development time

The Java Language

Where does Java succeed?

Education

- Well-designed general-purpose programming
- Spares programmer from many common pitfalls:
- Uninitialized pointers
- Memory management
- · Widely known and used, not just a teaching language

Embedded Systems?

Jury is still out

Concurrency in Java

Language supports threads

Multiple contexts/program counters running within the same memory space

All objects shared among threads by default

Fundamentally nondeterministic

Language provide synchronization facilities (monitors) to help avoid nondeterminsm

Still a difficult paradigm in which to program

Sun's libraries reputed to still not be thread-safe



Thread Basics

A thread is a separate program counter

... and stack, local variables, etc.

Not an object or a collection of things

Classes, objects, methods, etc. do not belong to a thread

But a thread may hold a lock on an object

Any method may be executed by one or more threads, even simultaneously

The Sleep Method



Does this print "tick" once a second?

No: the sleep() delay is merely a lower bound, and it's not clear how much time the rest of the loop takes.

Synchronization

Thread Basics

How to create a thread:

// Returns immediately

```
class MyThread extends Thread {
  public void run() { // A thread's "main" method
    /* thread body */
  }
}

MyThread mt = new MyThread; /* Create thread */
mt.start(); /* Start thread at run() */
```

A Clock?

```
class PrintingClock implements Runnable {
  public void run() {
    for (;;) {
       java.util.Date now = new java.util.Date();
       System.out.println(now.toString());
       try {
         Thread.currentThread().sleep(1000);
       } catch (InterruptedException e) {}
    }
}

public class Clock {
  public static void main(String args[]) {
       Thread t = new Thread(new PrintingClock());
       t.start();
    }
}
```

implements Runnable vs. extends Thread

An alternative:

```
class MyRunnable implements Runnable {
  public void run() {
    /* thread body */
  }
}
Thread t = new Thread(new MyRunnable());
t.start(); /* Starts thread at run() */
// Returns immediately
```

Advantage: class implementing Runnable can be derived from some other class (i.e., not just from Thread).

Disadvantage: "this" is not a Thread so, e.g., sleep() must be called with Thread.currentThread().sleep().

What does the clock print?

```
$ java Clock
Sat Sep 14 13:04:27 EDT 2002
Sat Sep 14 13:04:29 EDT 2002
Sat Sep 14 13:04:30 EDT 2002
Sat Sep 14 13:04:31 EDT 2002
```

What happened to 13:04:28?

Motivation for Synchronization

Something you might want to implement:

```
class ScoreKeeper {
  int _score = 0;
  void score(int v) {
    int tmp = _score;
    tmp += v;
    _score = tmp;
  }
}
```

What could the final score be if two threads simultaneously call score(1) and score(2)?

Non-atomic Operations



Java guarantees 32-bit reads and writes to be atomic

64-bit operations may not be

Therefore,

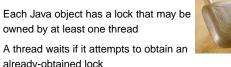
int i; double d;

Thread 1	Thread 2	
i = 10;	i = 20;	
d = 10.0;	d = 20.0;	
i will contain 10 or 20.		

d may contain 10, 20, or garbage.

Per-Object Locks

Each Java object has a lock that may be owned by at least one thread



already-obtained lock

The lock is a counter: one thread may lock an object more than once

The Synchronized Statement

A synchronized statement gets an object's lock before running its body

```
Counter mycount = new Counter;
synchronized(mycount) {
  mycount.count();
```

Releases the lock when the body terminates.

Choice of object to lock is by convention.

Deadlock



```
synchronized(Foo) {
                           synchronized(Bar) {
 synchronized(Bar) {
                            synchronized(Foo) {
   // Asking for trouble
                               // Asking for trouble
```

Rule: always acquire locks in the same order.

Synchronization



An infinite loop may deadlock the system (e.g., if it's using cooperative multitasking).

```
while (!condition) {}
```

Calling yield avoids deadlock, but is inefficient:

```
while (!condition) yield();
```

Scheduler may choose to run this thread often, even though condition has not changed.

Wait() and Notify() in Real Life The Implementation in the CS Office

I often have books delivered to the CS department office.

This operation consists of the following steps:

- 1. Place the order
- 2. Retrieve the book from the CS department office
- 3. Place book on bookshelf

Obviously, there's a delay between steps 1 and 2.

This "order, retrive, file" thread is running in me, and it

needs to wait for the book to arrive.

I could check the department office every minute, hour, day, etc. to see if the book has come in, but this would be waste of time (but possibly good exercise).

Better approach would be to have the "receiving" process alert me when the book actually arrives.

This is what happens: Alice in the front office sends me email saying I have a book.

Synchronized Methods

```
class AtomicCounter {
 private int _count;
 public synchronized void count() {
   _count++;
```

synchronized attribute equivalent to enclosing body with synchronized (this) statement.

Most common way to achieve object-level atomic operations.

Implementation guarantees at most one thread can run a synchronized method on a particular object at once

Java's Solution: wait() and notify()

wait() like yield(), but requires other thread to reawaken it

```
while (!condition) wait();
```

Thread that changes the condition calls notify() to resume the thread.

Programmer responsible for ensuring each wait() has a matching notify().

Implementing the CS Office

```
class Mailbox {}
public class BookOrder {
  static Mailbox m = new Mailbox();
  public static void main(String args[]) {
    System.out.println("Ordering book");
    Thread t = new Delivery(m);
    t.start();
    synchronized (m) {
         m.wait(); // Must own lock on m to wait
        catch (InterruptedException e)
    System.out.println("Book Arrived");
```

Implementing the CS Office

The multi-book problem

The Delivery class also tells the mailbox which book it got.

```
class Delivery extends Thread {
  Mailbox m;
  int book;
  Delivery(Mailbox mm, int b) {
    m = mm; book = b;
  }
  public void run() {
    try {sleep(1000); }
    catch (InterruptedException e) {}
    synchronized (m) {
        m.receive_book(book);
        m.notifyAll();
    }
  }
}
```

A Better Solution

Last solution relied on threads to synchronize their own access to the Mailbox. Mailbox should be doing this itself:

```
class Mailbox {
  int book;
  Mailbox() { book = -1; }
  synchronized void deliver(int b) {
    book = b;
    notifyAll();
  }
  synchronized void wait_for_book(int b) {
    while (book != b) {
      try { wait(); }
      catch (InterruptedException e) {}
    }
}
```

Harder Problem

Sometimes I have a number of books on order, but Alice only tells me a book has arrived. How do I handle waiting for a number of books?

Last solution assumed a single source of notify(); not true in general.

Two rules:

- Use notifyAll() when more than one thread may be waiting
- 2. Wait in a while if you could be notified early, e.g.,
 while (!condition) {
 wait();
 }

The multi-book problem

A Better Solution

```
class Delivery extends Thread {
  Mailbox m;
  int book;
  Delivery(Mailbox mm, int b) {
    m = mm; book = b;
  }
  public void run() {
    try { sleep(1000); }
    catch (InterruptedException e) {}
    m.deliver(book);
  }
}
```

The multi-book problem

```
class Mailbox {
  int book;
  Mailbox() {book = -1; }
  void receive_book(int b) {book = b; }
  int which_book() {return book; }
}
```

This is not thread-safe: we'll need to synchronize all access to it.

The multi-book problem

Finally, the main routine kicks off two ordering threads.

```
public class MultiOrder {
  static Mailbox m = new Mailbox();
  public static void main(String args[]) {
    BookOrder t1 = new BookOrder(m, 1);
    BookOrder t2 = new BookOrder(m, 2);
    t1.start();
    t2.start();
  }
}

$ java MultiOrder
Ordering book 1
Ordering book 2
Book 1 Arrived
Book 2 Arrived
```

A Better Solution

```
class BookOrder extends Thread {
  int book;
  Mailbox m;
  BookOrder(Mailbox mm, int b) {
    m = mm; book = b;
  }
  public void run() {
    System.out.println("Ordering book " +
        Integer.toString(book));
    Thread t = new Delivery(m, book);
    t.start();
    m.wait_for_book(book);
    System.out.println("Book " +
        Integer.toString(book) + " Arrived");
  }
}
```

A Better Solution

```
public class MultiOrder2 {
  static Mailbox m = new Mailbox();
  public static void main(String args[]) {
    BookOrder t1 = new BookOrder(m, 1);
    BookOrder t2 = new BookOrder(m, 2);
    t1.start();
    t2.start();
$ java MultiOrder2
Ordering book 1
Ordering book 2
Book 1 Arrived
Book 2 Arrived
```

Building a Blocking Buffer

Problem: Build a single-place buffer for Objects that will block on write if the buffer is not empty and on read if the buffer is not full.

```
interface OnePlace {
 public void write(Object o);
 public Object read();
```

Blocking Buffer: Read Method

```
class MyOnePlace implements OnePlaceBuf {
 Object o;
 public synchronized // ensure atomic updates
 Object read() {
    try
      while (o == null)
        wait(); // Block while buffer is empty
   } catch (InterruptedException e) {}
   Object oo = o; // Get the object
                    // Empty the buffer
   o = null;
                    // Awaken any waiting processes
   notifyAll();
   return oo;
```

Thread Priorities

Blocking Buffer: Reader and Writer

```
class Writer extends Thread {
  OnePlaceBuf b:
 Writer(OnePlaceBuf bb) {b = bb; }
 public void run() {
   for (int i = 0;; i++) {
     b.write(new Integer(i)); // Will block
class Reader extends Thread {
  OnePlaceBuf b;
  Reader(OnePlaceBuf bb) {b = bb; }
 public void run() {
    for (;;) {
      Object o = b.read(); // Will block
      System.out.println(o.toString());
```

Priorities

Each thread has a priority from 1 to 10 (5 typical) Scheduler's job is to keep highest-priority threads running

thread.setPriority(5)

Blocking Buffer: Write Method

```
class MyOnePlace implements OnePlaceBuf {
 Object o;
 public synchronized // ensure atomic updates
 void write(Object oo) {
    try {
      while (o != null)
        wait(); // Block while buffer is full
   } catch (InterruptedException e) {}
                  // Fill the buffer
   notifyAll(); // Awaken any waiting processes
```

Blocking Buffer: Main Routine

```
public class OnePlace {
 static MyOnePlace b = new MyOnePlace();
 public static void main(String args[]) {
   Reader r = new Reader(b);
   Writer w = new Writer(b);
   r.start();
   w.start();
```

What the Language Spec. Says

From The Java Language Specification

Every thread has a priority. When there is competition for processing resources, threads with higher priority are generally executed in preference to threads with lower priority. Such preference is not, however, a guarantee that the highest priority thread will always be running, and thread priorities cannot be used to reliably implement mutual exclusion.

Vague enough for you?

Multiple threads at same priority?

Language definition gives implementer freedom

Calling yield() suspends current thread to allow other at same priority to run ... maybe

Solaris implementation runs threads until they stop themselves with wait(), yield(), etc.

Solaris uses co-operative, application-level threads

Windows implementation timeslices because it uses native threads

Starvation

Java does not demand a fair scheduler

Higher-priority threads can consume all resources, prevent lower-priority threads from running

This is called starvation

Timing dependent: function of program, hardware, and Java implementation

How do you know if your program suffers from starvation?

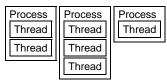
Implementing Threads

Processes and Threads

Many operating systems now distinguish between processes and threads:

Process A thread of control running with its own address space, stack, etc. Uses inter-process communication (e.g., Pipes) with other processes.

Thread A thread of control sharing an address space with another thread, but with its own stack, registers, etc. Communicates through shared memory.



Typical Thread Implementations

"Native threads" Implemented by the operating system

- · Scheduled by the OS
- Preemptive
- · Context switching costly (jump to OS land)
- · Can provide true parallelism on multiprocessors

"Green threads" Implemented by the process

- Scheduled by the process
- Cooperative: control only relinquished voluntarily
- · Do not permit true parallelism
- · Usually faster

Implementing Java Threads

Many-to-one: Java VM in a single process/OS thread Scheduler implemented directly in the JVM

- + Cheaper context switches (no need to involve the OS)
- + Does not rely on particular OS API
- Must carefully wrap all OS calls to avoid them blocking the process
- Can't call other libraries since they may make blocking OS calls
- Often difficult to support per-thread system objects, e.g., multiple network connections

Implementing Java Threads

One-to-one: Each Java thread mapped gets its own OS thread

- + Can exploit multiprocessors (OS can schedule different threads on different processors
- + No need to wrap OS calls or other libraries
- More expensive context switching and thread control.
 Everything is a system call.
- Less portable

Java Thread Implementations

Solaris Supports Light-Weight Processes (OS threads) and Application Threads (in-process threads).

- · Java VM uses Application-level threads by default,
- Application thread scheduler can move threads to other LWPs
- Has 2³¹ priority levels.
- Java thread implementation is non-preemptive

Java Thread Implementations

Windows 95 etc. Supports OS threads only

- Java VM uses native threads only
- Has only 7 priority levels for threads
- · Java thread implementation is preemptive

Linux Supports kernel-level POSIX threads

Java VM uses native threads

Disturbing Conclusion

Since it is very easy to write a threaded Java program whose behavior differs depending on the scheduling policy, Java programs are not the exemplars of portability as touted by Sun.

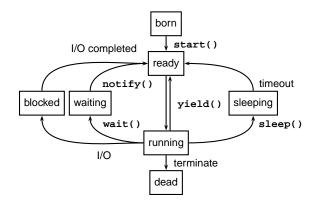
For example, consider

```
bool waiting = true;
while (waiting) {} // wait for waiting=false
```

This deadlocks under a (non-preemptive) green threads implementation, but it might work fine with (preemptive) native threads.

Thread Miscellany

Java Thread States



Real-Time Operating Systems RTOSes

Deprecated Thread methods

Before JDK 1.2, Thread had three other methods:

Terminate a thread and release locks Thread.stop() Suspend thread without releasing locks Thread.suspend() Thread.resume() Resume a suspended thread

These were terribly unsafe and a recipe for disaster:

- · stop() would release locks, but could easily leave objects in an inconsistent state. Catching the exception it threw would be possible, but insanely
- · suspend() did not release locks, so it could cause a deadlock if the thread meant to resume() it needed

locks before it could proceed.

What is an Operating System?

Provides environment for executing programs:

Process abstraction for multitasking/concurrency: Schedulina

Hardware abstraction layer (device drivers)

Filesystems

Communication

We will focus on concurrency and real-time issues

Thread-Related Methods

Object.wait() Wait indefinitely to be notified Object.wait(long t) Object.wait(long t, int n) Object.notify() Object.notifyAll()

Wait at most t milliseconds Wait t plus n nanoseconds Release one waiting thread Release all waiting threads

Break from wait, sleep, etc.

Thread.interrupt() Thread.sleep(long t) Thread.yield()

Sleep for t milliseconds Pass control to another runnable thread

Thread.ioin() Thread.join(long t) Thread.setPriority(int)

Wait for given thread to terminate Wait for termination or timeout Set thread's scheduling priority

Thread.getPriority() Get thread's priority

Common Mistakes

- Forgetting to catch the InterruptedException potentially thrown by wait(), sleep(), and other blocking thread operations.
- Forgetting the notify() for a corresponding wait() (The "Charlie Brown at the Mailbox" error.)
- · Waiting on an object without having its lock (i.e., without having synchronized on the object). Throws an IllegalMonitorStateException.

Do I Need One?

Not always

Simplest approach: cyclic executive

```
for (;;) {
  do part of task 1
  do part of task 2
  do part of task 3
```

Cyclic Executive

Advantages

Simple implementation

Low overhead

Very predictable

Disadvantages

Can't handle sporadic events

Everything must operate in lockstep

Code must be scheduled manually

Interrupts

Some events can't wait for next loop iteration:

- · Communication channels
- Transient events

Interrupt: environmental event that demands attention

• Example: "byte arrived" interrupt on serial channel

Interrupt routine code executed in response to an interrupt

A solution: Cyclic executive plus interrupt routines

Handling an Interrupt

- 1. Program runs normally
- 2. Interrupt occurs
- 3. Processor state saved
 - 4. Interrupt routine runs
 - 5. "Return from Interrupt" instruction runs
- 6. Processor state restored
- 7. Normal program execution resumes

Interrupt Service Routines

Most interrupt routines do as little as possible

- Copy peripheral data into a buffer
- · Indicate to other code that data has arrived
- · Acknowledge the interrupt (tell hardware)

Additional processing usually deferred to outside

E.g., Interrupt causes a process to start or resume running

Objective: let the OS handle scheduling, not the interrupting peripherals

Cyclic Executive Plus Interrupts

Works fine for many signal processing applications

56001 has direct hardware support for this style

Insanely cheap, predictable interrupt handler:

When interrupt occurs, execute a single user-specified instruction

This typically copies peripheral data into a circular buffer No context switch, no environment save, no delay

Drawbacks of CE + Interrupts

Main loop still runs in lockstep

Programmer responsible for scheduling

Scheduling static

Sporadic events handled slowly

Cooperative Multitasking

A cheap alternative

Non-preemptive

Processes responsible for relinquishing control

Examples: Original Windows, Macintosh

A process had to periodically call get_next_event() to let other processes proceed

Drawbacks:

Programmer had to ensure this was called frequently

An errant program would lock up the whole system

Alternative: preemptive multitasking

Concurrency Provided by OS

Basic philosophy:

Let the operating system handle scheduling, and let the programmer handle function

Scheduling and function usually orthogonal

Changing the algorithm would require a change in scheduling

First, a little history

Batch Operating Systems

Original computers ran in batch mode:

Submit job & its input

Job runs to completion

Collect output

Submit next job

Processor cycles very expensive at the time

Jobs involved reading, writing data to/from tapes

Costly cycles were being spent waiting for the tape!

Timesharing Operating Systems

Way to spend time while waiting for I/O: Let another process run

Store multiple batch jobs in memory at once

When one is waiting for the tape, run the other one

Basic idea of timesharing systems

Fairness primary goal of timesharing schedulers

Let no one process consume all the resources

Make sure every process gets equal running time

Aside: Modern Computer Architectures

Memory latency now becoming an I/O-like time-waster.

CPU speeds now greatly outstrip memory systems.

All big processes use elaborate multi-level caches.

An Alternative:

Certain high-end chips (e.g., Intel's Xeon) now contain two or three contexts. Can switch among them "instantly."

Idea: while one process blocks on memory, run another.

Real-Time Concurrency

Real-Time Is Not Fair

Main goal of an RTOS scheduler: meeting deadlines

If you have five homework assignments and only one is due in an hour, you work on that one

Fairness does not help you meet deadlines

Priority-based Scheduling

Typical RTOS has on fixed-priority preemptive scheduler

Assign each process a priority

At any time, scheduler runs highest priority process ready to run (processes can be blocked waiting for resources).

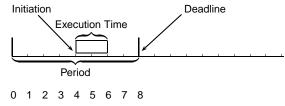
Process runs to completion unless preempted

Typical RTOS Task Model

Each task a triplet: (execution time, period, deadline)

Usually, deadline = period

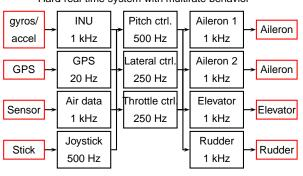
Can be initiated any time during the period



p = (2, 8, 8)

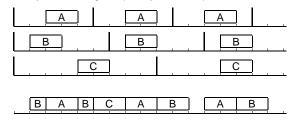
Example: Fly-by-wire Avionics

Hard real-time system with multirate behavior



Priority-based Preemptive Scheduling

Always run the highest-priority runnable process



Solutions to equal priorities

- · Simply prohibit: Each process has unique priority
- Time-slice processes at the same priority
 - Extra context-switch overhead
 - No starvation dangers at that level
- Processes at the same priority never preempt
 - More efficient
- Still meets deadlines if possible

Rate-Monotonic Scheduling

Rate-Monotonic Scheduling

Common way to assign priorities

Result from Liu & Layland, 1973 (JACM)

Simple to understand and implement:

Processes with shorter period given higher priority

E.g.,

Period Priority 10 1 (high) 12 2 15 3

4 (low)

20

Key RMS Result

Rate-monotonic scheduling is optimal:

If there is fixed-priority schedule that meets all deadlines, then RMS will produce a feasible schedule

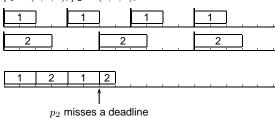
Task sets do not always have a schedule

Simple example: P1 = (10, 20, 20) P2 = (5, 9, 9)

Requires more than 100% processor utilization

RMS Missing a Deadline

 $p_1 = (2, 4, 4), p_2 = (3, 6, 6), 100\%$ utilization



Changing $p_2 = (2, 6, 6)$ would have met the deadline and reduced utilization to 83%.

When Is There an RMS Schedule?

Key metric is processor utilization: sum of compute time divided by period for each process:

$$U = \sum_{i} \frac{c_i}{p_i}$$

No schedule can possibly exist if U>1 No processor can be running 110% of the time

Fundamental result: RMS schedule exists if

$$U < n(2^{1/n} - 1)$$

Proof based on case analysis (P1 finishes before P2)

When Is There an RMS Schedule?

n	${\bf Bound\ for\ } U$	
1	100%	Trivial: one process
2	83%	Two process case
3	78%	
4	76%	
:		
•		
∞	69%	Asymptotic bound

When Is There an RMS Schedule?

Asymptotic result:

If the required processor utilization is under 69%, RMS will give a valid schedule

Converse is not true. Instead:

If the required processor utilization is over 69%, RMS might still give a valid schedule, but there is no guarantee

EDF Scheduling

RMS assumes fixed priorities.

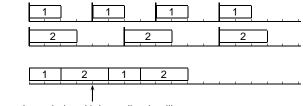
Can you do better with dynamically-chosen priorities?

Earliest deadline first:

Processes with soonest deadline given highest priority

EDF Meeting a Deadline

 $p_1 = (2, 4, 4), p_2 = (3, 6, 6), 100\%$ utilization



 p_2 takes priority with its earlier deadline

Key EDF Result

Earliest deadline first scheduling is optimal:

If a dynamic priority schedule exists, EDF will produce a feasible schedule

Earliest deadline first scheduling is efficient:

A dynamic priority schedule exists if and only if utilization is no greater than 100%

Static Scheduling More Prevalent

RMA only guarantees feasibility at 69% utilization, EDF guarantees it at 100%

EDF is complicated enough to have unacceptable overhead

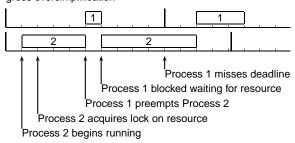
More complicated than RMA: harder to analyze

Less predictable: can't guarantee which process runs when

Priority Inversion

Priority Inversion

RMS and EDF assume no process interaction, often a gross oversimplification



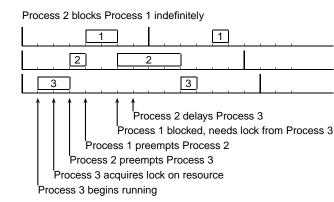
Priority Inversion

Lower-priority process effectively blocks a higher-priority one

Lower-priority process's ownership of lock prevents higher-priority process from running

Nasty: makes high-priority process runtime unpredictable

Nastier Example



Priority Inheritance

Solution to priority inversion

Increase process's priority while it posseses a lock

Level to increase: highest priority of any process that might want to acquire same lock

I.e., high enough to prevent it from being preempted

Danger: Low-priority process acquires lock, gets high priority and hogs the processor

So much for RMS

Priority Inheritance

Basic rule: low-priority processes should acquire high-priority locks only briefly

An example of why concurrent systems are so hard to analyze

RMS gives a strong result

No equivalent result when locks and priority inheritance is used

Summary

Cyclic executive—A way to avoid an RTOS

Adding interrupts helps somewhat

Interrupt handlers gather data, acknowledge interrupt as quickly as possible

Cooperative multitasking, but programs don't like to cooperate

Summary

Preemptive Priority-Based Multitasking—Deadlines, not fairness, the goal of RTOSes

Rate-monotonic analysis

- Shorter periods get higher priorities
- Guaranteed at 69% utilization, may work higher

Earliest deadline first scheduling

- Dynamic priority scheme
- Optimal, guaranteed when utilization 100% or less

Summary

Priority Inversion

- Low-priority process acquires lock, blocks higher-priority process
- Priority inheritance temporarily raises process priority
- Difficult to analyze