Serial Communication

Prof. Stephen A. Edwards sedwards@cs.columbia.edu

Columbia University
Spring 2010

Early Serial Communication

Morse code key

Lett	ers	
A	•—	
В		0.
C	-•-•	
D	••	
E	•	
F	•••	
G		
H	****	
I	••	
J	•	
K	-•-	
L	•-••	
M		
N	-•	
0		
P	••	
Q		
R	•-•	
S	• • •	
T	_	
U	• • —	
V	•••	
W	•	
X	$- \cdot \cdot -$	
Y	$- \cdot$	
7.		

,		
	Numl	bers
	1	•
	2	• •
	3	
	4	••••
	5	
	6	
	7	••
	8	•
	9	
	0	



Later Serial Communication



Data Terminal Equipment

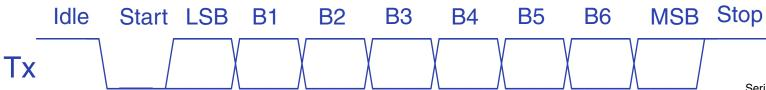


Data
Communications
Equipment

RS-232

Defined in early 1960s Serial, Asynchronous, Full-duplex, Voltage-based, point-to-point, 100 ft+ cables

$$\begin{array}{c}
-3V \\
MARK = 1 \\
-12V
\end{array}$$



RS-232 Signals

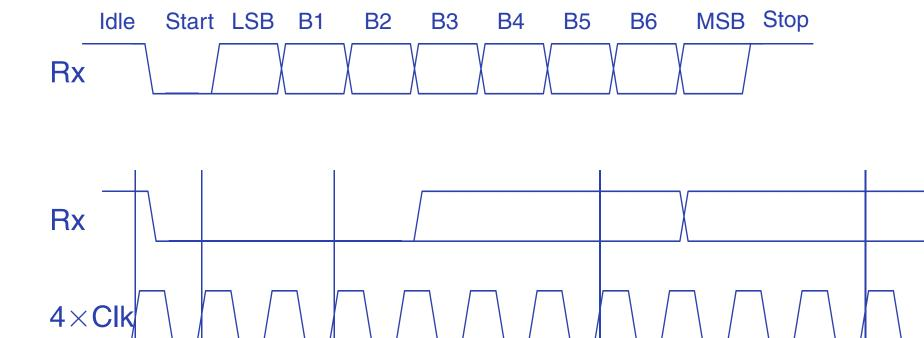


Signal DB-9 DTE ... Meaning

	pin	DCE	
RxD	2	<	Data received by DTE
TxD	3	\longrightarrow	Data sent by DTE
SG	5		Ground
DSR	6	<	Data Set Ready (I'm alive)
DTR	4	\longrightarrow	Data Terminal Ready (me, too)
DCD	1	\leftarrow	Carrier Detect (hear a carrier)
RTS	7	\longrightarrow	Request To Send (Yo?)
CTS	8	\leftarrow	Clear To Send (Yo!)
RI	9	<	Ring Indicator

Receiving RS-232

Start



Sample

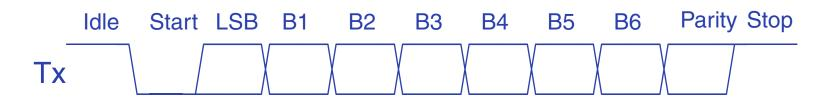
Most UARTs actually use 16× clocks

Sample

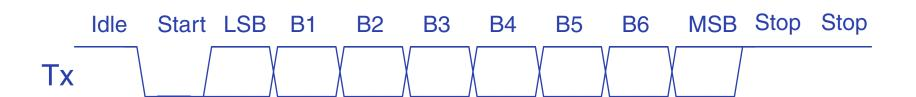
Sample

Variants

Parity bit: (Even = true when even number of 1s)



Two stop bits:



Baud Rate

Baud: bits per second

Baud Application

110 ASR-33 Teletype

300 Early acoustic modems

1200 Direct-coupled modems c. 1980

2400 Modems c. 1990

9600 Serial terminals

19200

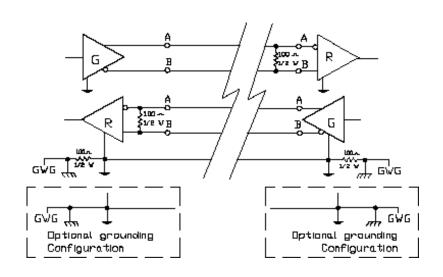
38400 Typical maximum

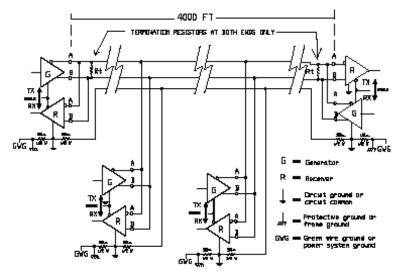
Physical Variants

Connectors: DB-25, DB-9, Mini DIN-8

RS-422: Differential signaling

RS-485: Bus-like



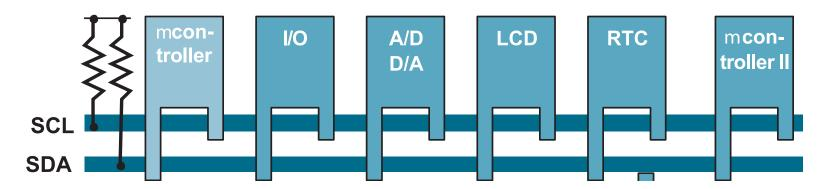


The I²C Bus

Philips invented the Inter-IC bus c. 1980 as a very cheap way to communicate slowly among chips

E.g., good for setting control registers

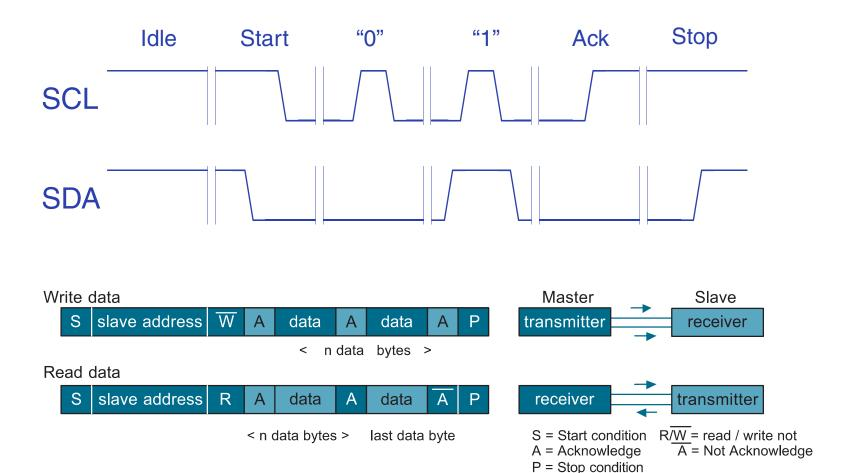
100, 400, and 3400 kHz bitrates



SCL: Clock, generated by a single master

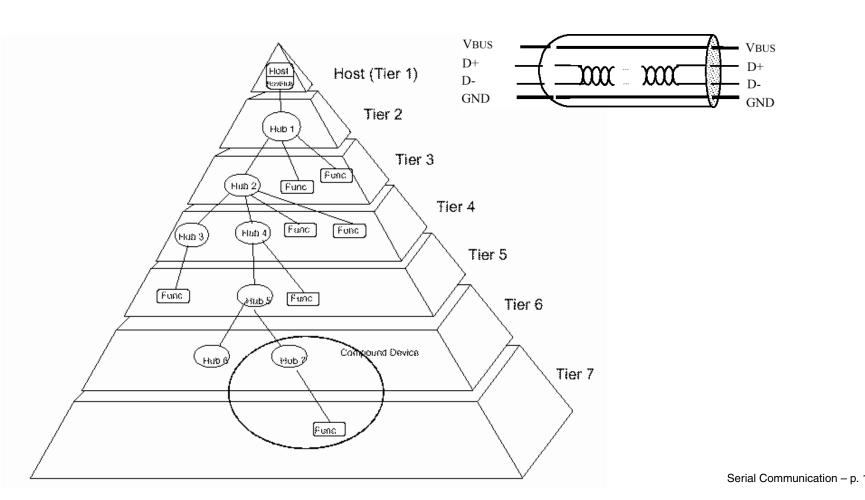
SDA: Data, controlled by either master or slaves

I²C Bus Transaction



USB: Universal Serial Bus

1.5 Mbps, 12 Mbps, and 480 Mbps (USB 2.0)Point-to-point, differential, twisted pair3–5m maximum cable length



USB Connectors

Series "A" Connectors

 Series "A" plugs are always oriented upstream towards the Host System




"A" Plugs (From the USB Device)

"A" Receptacles
(Downstream Output
from the USB Host or
Hub)

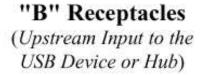



Series "B" Connectors

 Series "B" plugs are always oriented downstream towards the USB Device



"B" Plugs (From the Host System)

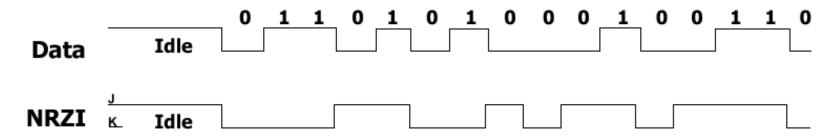




USB signaling

NRZI: 0 = toggle, 1 = no change

Bit stuffing: 0 automatically inserted after six consecutive 1s



Each packet prefixed by a SYNC field: 3 0s followed by two 1s

Low- vs. full-speed devices identified by different pull-ups on D+/D- lines

USB Packets

Always start with SYNC

Then 4-bit type, 4-bit type complemented

2 bits distinguish Token, Data, Handshake, and Special, other two bits select sub-types

Then data, depending on packet type

Data checked using a CRC

Addresses (1-128) assigned by bus master, each with 16 possible endpoints

USB Bus Protocol

Polled bus: host initiates all transfers.

Most transactions involve three packets:

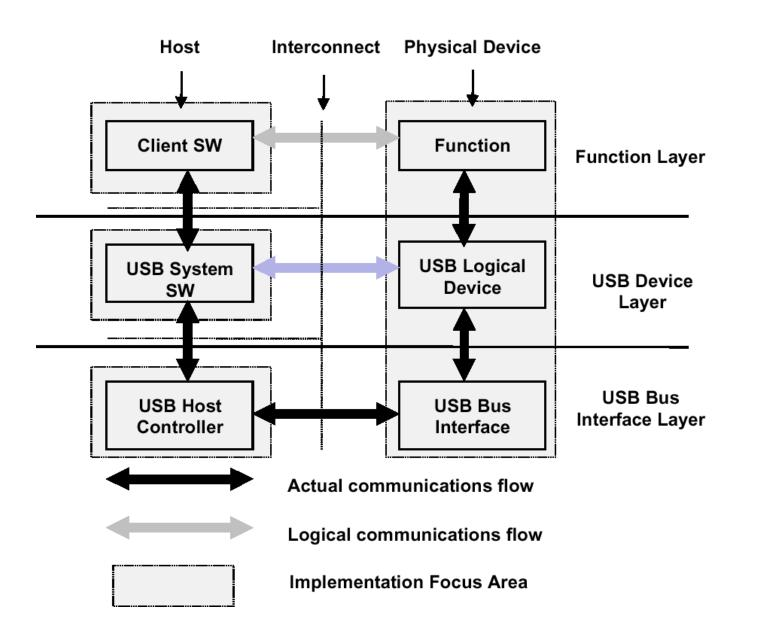
- "Token" packet from host requesting data
- Data packet from target
- Acknowledge from host

Supports both streams of bytes and structured messages (e.g., control changes).

USB Data Flow Types

- Control
 For configuration, etc.
- Bulk Data
 Arbitrary data stream: bursty
- Interrupt Data
 Timely, reliable delivery of data. Usually events.
- Isochronous Data
 For streaming real-time transfer: prenegotiated bandwidth and latency

Layered Architecture



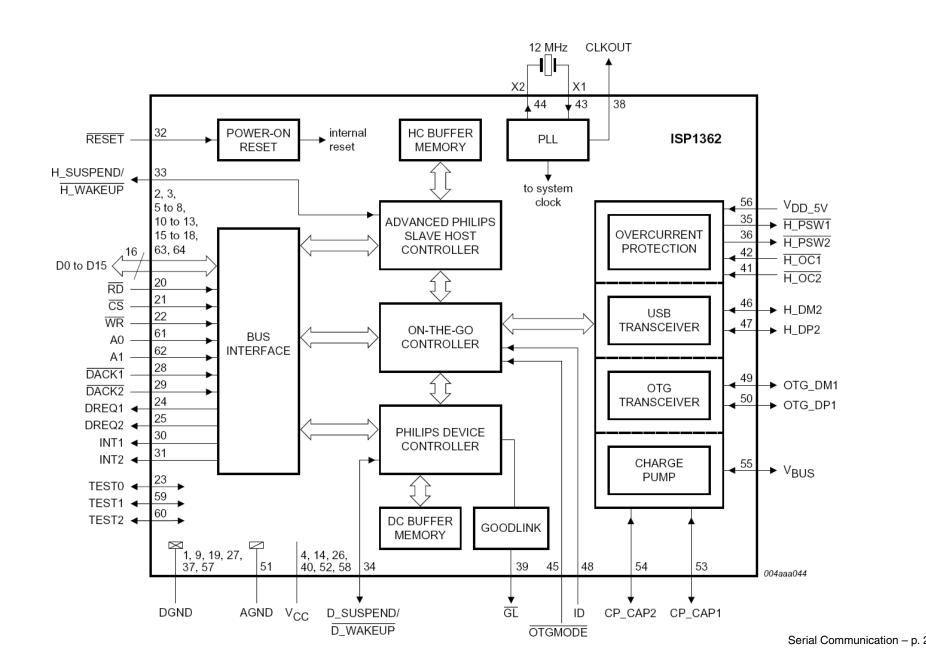
USB: Flash Card Device

```
Bus 001 Device 002: ID 05e3:0760 Genesys Logic, Inc.
  bcdUSB
                        2.00
  bMaxPacketSize0
                          64
  idVendor
                      0x05e3 Genesys Logic, Inc.
  idProduct
                      0 \times 0760
  bcdDevice
                        1.14
  iManufacturer
                           2 Genesys
  iProduct
                           3 Flash Reader
  iSerial
                           4 002364
  Configuration Descriptor:
    bNumInterfaces
                           300mA
    MaxPower
    Interface Descriptor:
      bNumEndpoints
      bInterfaceClass
                               8 Mass Storage
                               6 SCSI
      bInterfaceSubClass
      bInterfaceProtocol
                              80 Bulk (Zip)
      Endpoint Descriptor:
        bEndpointAddress
                              0x81
                                     EP 1 IN
        bmAttributes
                                     Bulk
          Transfer Type
          Synch Type
                                     none
        wMaxPacketSize
                                64
      Endpoint Descriptor:
        bLength
        bDescriptorType
        bEndpointAddress
                              0 \times 02
                                     EP 2 OUT
        bmAttributes
                                     Bulk
          Transfer Type
          Synch Type
                                     none
        wMaxPacketSize
                                64
  Language IDs: (length=4)
     0409 English(US)
```

USB: Mouse Device

```
Bus 002 Device 002: ID 04b4:0001 Cypress Semiconductor Mouse
Device Descriptor:
  bcdUSB
                       1.00
  idVendor
                     0x04b4 Cypress Semiconductor
  idProduct
                     0x0001 Mouse
                       4.90
  bcdDevice
  iManufacturer
                          1 Adomax Sem.
                          2 USB Mouse
  iProduct
  iSerial
  Configuration Descriptor:
    bNumInterfaces
    bmAttributes
                         0xa0
      Remote Wakeup
                          100mA
    MaxPower
    Interface Descriptor:
      bNumEndpoints
      bInterfaceClass
                              3 Human Interface Devices
      bInterfaceSubClass
                              1 Boot Interface Subclass
      bInterfaceProtocol
                              2 Mouse
                              5 EndPoint1 Interrupt Pipe
      iInterface
        HID Device Descriptor:
          bDescriptorType
                                 34 Report
          wDescriptorLength
                                 52
      Endpoint Descriptor:
        bEndpointAddress
                             0x81
                                   EP 1 IN
        bmAttributes
          Transfer Type
                                    Interrupt
          Synch Type
                                   none
        wMaxPacketSize
                               10
        bInterval
  Language IDs: (length=4)
     0409 English(US)
```

Philips ISP1362 USB 2.0 Controller



Philips ISP1362 USB 2.0 Controller

On the DE2, one downstream port, one host

Operates at 12 or 480 Mbps speeds

Two control endpoints + 14 user endpoints

4096 (host) + 2462 (device) bytes buffer memory

Supports DMA data transfers

Many configuration and status registers

150-page data "sheet" + 99-page embedded programming guide