# The Inverse Regression Topic Model

Maxim Rabinovich<sup>†</sup> MR608@CAM.AC.UK

Department of Engineering, University of Cambridge, Trumpington Street, Cambridge CB2 1PZ

David M. Blei BLEI@CS.PRINCETON.EDU

Department of Computer Science, Princeton University, 35 Olden Street, Princeton, NJ 08544

#### **Abstract**

Taddy (2013) proposed multinomial inverse regression (MNIR) as a new model of annotated text based on the influence of metadata and response variables on the distribution of words in a document. While effective, MNIR has no way to exploit structure in the corpus to improve its predictions or facilitate exploratory data analysis. On the other hand, traditional probabilistic topic models (like latent Dirichlet allocation) capture natural heterogeneity in a collection but do not account for external variables. In this paper, we introduce the inverse regression topic model (IRTM), a mixed-membership extension of MNIR that combines the strengths of both methodologies. We present two inference algorithms for the IRTM: an efficient batch estimation algorithm and an online variant, which is suitable for large corpora. We apply these methods to a corpus of 73K Congressional press releases and another of 150K Yelp reviews, demonstrating that the IRTM outperforms both MNIR and supervised topic models on the prediction task. Further, we give examples showing that the IRTM enables systematic discovery of in-topic lexical variation, which is not possible with previous supervised topic models.

## 1. Introduction

Probabilistic topic models are widely used to analyze large collections of documents. Given a corpus, topic models reveal its underlying themes, or *topics*, and how the documents exhibit them. Inferences from topic models can be used to navigate, organize, and analyze the collection.

Proceedings of the 31<sup>st</sup> International Conference on Machine Learning, Beijing, China, 2014. JMLR: W&CP volume 32. Copyright 2014 by the author(s).

Simple topic models are powerful, but they model documents in isolation. Typically, documents occur in a context, captured by associated variables, or *metadata*, and both predictive and exploratory applications require that this side information be taken into account. For example, political speeches are given in the context of a political affiliation; product reviews are written in the context of a star rating; and blog posts are written in the context of blogger demographics.

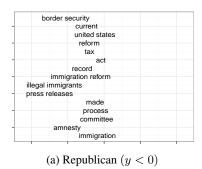
Consider political discourse. Republicans and Democrats both discuss health care, immigration, jurisprudence, and any number of other issues. But their divergent perspectives on these issues lead them to discuss them in different ways. For instance, a Democrat writing about immigration might be more likely to raise questions about economics and social policy, while a Republican might be more likely to speak about border security or amnesty programs. Context shapes the way topics are discussed. We cannot expect to predict party affiliation or analyze its effect on patterns of discourse without accounting for that influence.


In this paper, we develop the inverse regression topic model (IRTM), a model that discovers and quantifies variation in topic expression. For example, Figure 1 illustrates what the model finds in a corpus of 10,000 political press releases. In the center, we show the most prevalent words in the 'neutral' form of a topic about immigration. On the left and right sides, we show words that are strongly associated with the topic as discussed by one or the other party. The difference between Republican terms ("illegal immigrants," "border security") and Democratic ones ("undocumented," "american workers") reflects the parties' differing stance on immigration. <sup>1</sup>

Our method builds on the multinomial inverse regression model (MNIR) (Taddy, 2013), a unigram model of text that uses the per-document context to distort a base distribution

<sup>&</sup>lt;sup>†</sup>Work completed while the author was a student at Princeton University.

<sup>&</sup>lt;sup>1</sup>We pursue this analysis further and explain how we constructed the plots in Section 3.3.








Figure 1. A topic from the subsampled press release corpus, distorted in different ways. This topic corresponds to the legislative process itself, and, notably, immigration reform; the scoring function is that from (5). The neutral words are the top words in the base topic  $\beta_k(0)$ . Horizontal position indicates the value value of the distortion value  $\Phi_w$  for the word (left being more negative).

over words. In the IRTM, each document exhibits several topics and each of them is distorted by the context. We found that the IRTM uncovers a rich structure for the exploration of topic variation, while simultaneously giving better predictions than the basic inverse regression model.

From a topic modeling perspective, the IRTM represents a different type of supervised topic model (Blei & McAuliffe, 2007). Previously, these have primarily focused on the relationship between metadata and the *choice* of topics in a text (Blei & McAuliffe, 2007; Lacoste-Julien et al., 2008; Mimno & McCallum, 2008). Supervised topic models might detect that Republicans discuss climate change less than Democrats, but not how a Republican discussion of climate change is different from a Democratic discussion. We found that the IRTM improves over this approach, though combining the two perspectives on how metadata influences text is a promising area for future work.

Inverse regression models are difficult to fit, and Taddy's original algorithm exploited the simplicity of his unigram model. Unfortunately, the speedups he enjoys are not available when topics come into play. Thus, to fit our model, we designed two new variational algorithms for fitting inverse regression models: first, an efficient batch algorithm based on Taddy's original minorization strategy; and second, a faster online variant, based on stochastic subgradient descent and with sparse updates. These innovations could find application in other multinomial inverse regression settings.

The rest of this paper is organized as follows. In Section

2.1, we specify the assumptions of the IRTM. In Sections 2.2-2.3, we describe two methods for variational MAP estimation of its parameters and how to predict metadata from unlabeled documents. In Sections 3.1-3.2, we study the IRTM's predictive performance on several large corpora, demonstrating that it outperforms both the original MNIR, supervised topic modeling, and Dirichlet multinomial regression. Finally, in Section 3.3, we demonstrate how to use the IRTM to give a new exploratory window into text and its context.

## 2. Model Specification and Inference

In this section, we specify the inverse regression topic model (IRTM) and derive its corresponding inference algorithms. We then discuss how to form predictions from unlabeled documents.

### 2.1. The Inverse Regression Topic Model

Like latent Dirichlet allocation (Blei et al., 2003), the IRTM is a mixed-membership model comprising K topics  $\beta_{1:K}$ , each a distribution over terms. Documents are drawn by first choosing a distribution  $\theta_d$  over topics, then allocating each word slot to one of the topics and drawing the word from that topic.

But whereas a topic in LDA is just a single distribution, in the IRTM it is a family of distributions. Each document is associated with *metadata*  $y_d \in \mathbf{R}^M$ , and its words are drawn from a document-specific set of topics derived by a distortion effect from the base corpus-wide topics. In the remainder of this paper, we take M=1, but the generalization to M>1 is straightforward. The variation in topic probabilities depends on the *distortion*  $\Phi \in \mathbf{R}^W$ , a vector mapping each word to a distortion value or weight, and the metadata  $y_d$ .

Concretely, let  $\beta_k$  be one of K base topics. For document

<sup>&</sup>lt;sup>2</sup>One notable exception is SAGE (Eisenstein et al., 2011), which does however assume discrete metadata. In our terminology, SAGE uses a separate distortion vector for each metadata class, making it unsuitable for continuous metadata (and less parsimonious than the IRTM in the case of discrete but ordered annotations).

d, the probability of drawing word w from this topic in document d with metadata  $y_d$  is

$$\beta_{kw}(y_d) = \frac{\beta_{kw} \exp(\Phi_w y_d)}{C_k(y_d)},\tag{1}$$

where  $C_k(y_d) = \sum_v \beta_{kv} \exp(\Phi_v y)$  is the normalizer. For any given  $y_d$  value, the deviation from the base probabilities will be greatest for words with large values of  $|\Phi_w|$ .

We put a Laplace prior on the distortion, Dirichlet priors on the base topics, and Gaussian priors on the metadata. This leads to the following generative process:

- 1. For each base topic k, draw  $\beta_k \sim \text{Dir}(\eta)$ .
- 2. For each word w, draw the distortion  $\Phi_w \sim \text{Lap}(\lambda)$ .
- 3. For each document d
  - (a) Draw topic proportions  $\theta_d \sim \text{Dir}(\alpha)$ .
  - (b) Draw metadata  $Y_d \sim \mathcal{N}(\mu, \sigma^2)$ .
  - (c) For each word
    - i. Draw topic indicator  $Z_{dn} \sim \theta_d$ .
    - ii. Draw word  $W_{dn} \sim \beta_{z_{dn}}(y_d)$ .

The graphical model is illustrated in Figure 2.

Although fully generative rather than discriminative, the IRTM is a generalization of Taddy's unigram inverse regression model of text (Taddy, 2013). We see below that our model is more powerful, though this power comes at the cost of more complex inference—particularly when large data sets are involved.

In closing, we note that our choice of a single distortion vector, shared across topics, was motivated by the negative results of preliminary experiments. These showed that topic-specific distortion vectors led to lower predictive accuracy and reduced interpretability. We believe this is essentially due to overfitting and that it might be possible (and useful) to permit topic-specific distortion vectors, provided further model structure linking them is also added.

## 2.2. MAP Inference

In training, we are given a collection of documents and their metadata. We obtain MAP estimates of the distortion and topics using a variational EM algorithm. We alternate between approximating the local variables—the topic proportions and topic assignments—and the corpus-wide parameters—the base topics and distortion.

We optimize a variational lower bound on the log-

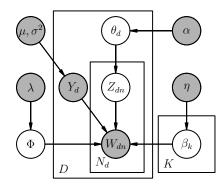


Figure 2. Graphical model for the inverse regression topic model. The metadata  $Y_d$  is observed during training, but not at test time.

likelihood:

$$\mathcal{L} = (\eta - 1) \sum_{k} \sum_{w} \log \beta_{kw} - \lambda ||\Phi||_{1}$$

$$+ \sum_{d} \left( (\alpha - 1) \sum_{k} \log \theta_{dk} + \ell_{d}(\boldsymbol{\beta}, \boldsymbol{\Phi}) \right) + H(q),$$
(2)

where we have denoted the expected log-likelihood of a document given  $\theta_d$ ,  $\beta$ , and  $\Phi$  by

$$\ell_d(\boldsymbol{\beta}, \boldsymbol{\Phi}) = \sum_{w} \sum_{k} n_d^w \gamma_{dwk} (\log \beta_{kw} + \boldsymbol{\Phi}_w \cdot y_d - \log C_{dk}).$$
(3)

Here,  $\gamma_{dwk} \approx p(Z_{dn} = k \mid W_{dn} = w)$ . A maximum of this function gives an approximate MAP estimate of the model parameters.

To fit the per-document variables we use coordinate ascent on the topic proportions  $\theta_d$  and variational topic assignments  $\gamma_{dwk}$ . We iterate the following updates until convergence:

$$\gamma_{dwk} \propto \theta_{dk} \beta_{kw}(y_d); \quad \theta_{dk} \propto \sum_{w} n_d^w \gamma_{dwk} + \alpha - 1.$$

This differs from variational inference for LDA only in that the distorted form of the topics appears in the update equation for the topic assignments. Note that we only compute  $\gamma$  values for words that appear in the document.

We optimize the model parameters in two ways. In batch inference, we adapt the minorization strategy of Taddy (2013), iteratively updating parameters by optimizing a Taylor expansion based lower bound on  $\mathcal{L}$  in a small neighborhood of the current estimate. This algorithm is effective for moderately sized data sets, but cannot handle large corpora. To scale up, we design an online inference scheme based on stochastic subgradient descent, a different form of which has recently proved successful in topic modeling

(Hoffman et al., 2013). Our algorithm repeatedly subsamples the corpus, fits the document variables on the sample, and then updates the global parameters by following a noisy subgradient of the (negative) ELBO. To make this procedure more efficient, we introduce a second level of stochasticity that sparsifies the noisy subgradient before the update.

In our experiments, the batch algorithm typically took about 10 passes over the data, each of which requires O(DWK) time; in contrast, the online algorithm required only about 200 iterations, each of which takes  $\leq (1+p)SWK$  time, where 0 is a sparsity parameter that can be controlled by the user and <math>S is the minibatch size. On some corpora, the resulting speedup was as great as a factor of 10. Inference is slower than for simpler topic models; this reflects the added complexity of the inverse regression setting.

In both algorithms, we initialize the topics  $\beta$  using an LDA inference algorithm,<sup>3</sup> and, in the stochastic case, we only optimize the distortion  $\Phi$  holding topics fixed to the LDA estimate. The mathematical details of both algorithms are in the supplement.

#### 2.3. Prediction

A natural application of the IRTM is to the prediction of the metadata  $y_d$  (e.g., a product rating) from document text. This can be done in a few ways. The most immediate—though also the least effective—is to follow the approach from Taddy (2013), based on the projected document representation  $u_{\rm SRN} = \frac{1}{N} \cdot (n \cdot \Phi)$ , where n is the word count vector. The corresponding prediction is  $\hat{y}_{\rm SRN} = au_{\rm SRN} + b$  for scalars a and b that must be fit.

We can also predict y directly using MAP estimation. Given model parameters and a document, we choose  $\hat{y}_{\text{MAP}}$  to maximize the variational objective

$$\mathcal{L}_{\text{pred}}(\theta, \gamma, y) = (\alpha - 1) \sum_{k} \log \theta_{k} - \frac{(y - \mu)^{2}}{2\sigma^{2}} + \sum_{k} \sum_{w} n^{w} \gamma_{wk} \left( \log \beta_{kw} + \Phi_{w} y - \log C_{k}(y) \right).$$

$$(4)$$

We fit y by coordinate ascent, iteratively optimizing  $\gamma_{wk}$ ,  $\theta_d$ , and y. In the supplement, we use the exponential family structure of  $\beta_k(y)$  to show that the MAP estimate is unique and to show that MAP prediction chooses

 $\hat{y}_{\mathrm{MAP}}$  to approximately match the model expected distortion  $\left(\sum_k \theta_k \mathbf{E}_{W \sim \beta_k(\hat{y}_{\mathrm{MAP}})} \left[\Phi_W\right]\right)$  and its empirical realization  $\left(\frac{1}{N} \sum_w n^w \Phi_w\right)$ 

Notice, however, that the overall scale of MAP predictions is dictated by the degree of lexical variation; it does not necessarily match the scale of the metadata. Likewise, it can happen that MAP predictions systematically have nonzero mean—if, for instance,  $\frac{1}{W} \sum_{w} \Phi_{w} \neq 0$ . This difference is the analogue, in our case, of the scale difference between MNIR's reduced-dimensional document representation  $u_{SRN}$  and the metadata. Taddy (2013) resolves the difficulty by regressing metadata values onto the reduction. Following this lead, we improve on MAP estimation by predicting metadata with a linear model  $y_{\text{MAP-LM}} =$  $a\hat{y}_{MAP} + b$  for scalars a and b. This mechanism is an informal variant of MAP prediction in an extended model where an intermediate latent variable  $u_d$  dictates the distortion via  $\Phi_w u_d$  and  $y_d = a u_d + b$ . As in Taddy (2013), we found that this adjustment lead to good empirical performance.

## 3. Empirical Study

We analyze our algorithms' performance on several collections of documents and their associated metadata. We first examine the predictive performance of the IRTM. We find that the IRTM outperforms MNIR (Taddy, 2013) and several supervised topic modeling approaches (for which open-source code is available): supervised latent Dirichlet allocation (sLDA, (Blei & McAuliffe, 2007)), LDA and regression (Blei & McAuliffe, 2007), and Dirichletmultinomial regression (Mimno & McCallum, 2008). We find the best performance when we combine the IRTM with word-based features in an extended text regression model (Joshi et al., 2010). Finally, we demonstrate how to use the IRTM to explore patterns of word use in topics, and how they relate to metadata.

## 3.1. Data Sets, Preprocessing, and Training

We studied two kinds of documents—product reviews and Congressional press releases. The product reviews came from Amazon and Yelp, with metadata given by the star rating in  $\{1, 2, 3, 4, 5\}$ . The Amazon corpus contains 13,528 reviews from eleven categories (e.g. Books, Health & Personal Care). We used a vocabulary of 8,309 terms. The corpus was obtained from the raw Multi-Domain Sentiment Dataset (Blitzer et al., 2007). The Yelp corpus contains 152,280 reviews of numerous kinds of businesses, though restaurant reviews account for most of the data. For the full corpus, we used a vocabulary of 61,515 terms. In some experiments, we also work with a subset of 15,305 randomly selected reviews from the full corpus. The vocabulary for the subsampled corpus consists of 9,146 terms. All Yelp reviews came from the Yelp Academic Dataset (Yelp, Inc.,

<sup>&</sup>lt;sup>3</sup>For the corpora we used, 100 iterations of collapsed Gibbs sampling sufficed. For even bigger corpora, faster algorithms can be used.

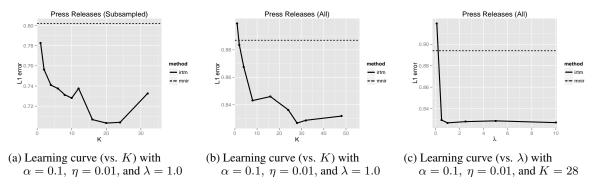


Figure 3. The IRTM's error on the evaluation sets in the Press Release corpora, as a function of hyperparameter values. Predictive error using MNIR with its default  $Ga(1.0,\ 0.5)$  prior on  $\lambda$  is superimposed. In all cases, the IRTM outperforms MNIR and takes advantage of its ability to use multiple topics. Performance is highly robust to the choice of penalty  $\lambda$ , justifying our use of the default setting  $\lambda=1.0$  in further experiments.

Table 1. Comparison of the IRTM to MNIR and supervised topic models on the prediction task. The biggest gains from the IRTM are seen on the complex press release corpora, whose optimal numbers of topics were large ( $K=20,\ 24,\$ and 28, respectively); by comparison, the product review corpora benefited much less—and this is reflected in the lower number of topics ( $K=4,4,\$ and 1). These K values, and those for the other topic models in the table, were chosen to minimize prediction error on an evaluation set. Default values of  $\lambda=1.0,\ \alpha=0.1,\$ and  $\eta=0.01$  were used in all of these experiments; for MNIR, the default rate 0.5 and shape 1.0 for the gamma prior on the penalty was used. The missing values in the supervised LDA row correspond to corpora too large for the implementation of supervised LDA to handle.

Method	Test error $(L_1)$					
	Amazon	Press Releases	Press Releases	Press Releases	Yelp	Yelp
		(Subsampled)	(Top Members)	(All)	(Subsampled)	(All)
IRTM	0.996	0.703	0.420	0.826	0.741	0.704
(This paper)						
MNIR	1.03	0.802	0.597	0.894	0.765	0.721
(Taddy, 2013)						
LDA and regression	1.27	0.952	0.735	0.961	0.866	0.767
(Blei & McAuliffe, 2007)						
Supervised LDA	1.13	0.917	0.711	-	0.805	-
(Blei & McAuliffe, 2007)						
Dirichlet-multinomial regression	1.25	0.978	0.915	0.970	0.853	0.850
(Mimno & McCallum, 2008)						

#### 2012).

The press releases were collected from United States Senators between 2005 and 2008. The metadata is the party affiliation of the source: Republican documents are coded as -1; Democratic documents are coded as 1; and Independent/No Affiliation documents are coded as 0. We looked at two subsets of this data. The "subsampled" subset contains 9,868 documents, chosen at random, and a vocabulary of 4,789 terms. The "top members" subset contains 13,023 documents from the most prolific legislators and a vocabulary of 4,818 terms. The full set contains 72,224 documents from more than 100 Senators, and uses a vocabulary of 19,882 terms. This data comes from Justin Grimmer's work on representational style (Grimmer, 2010).

The vocabulary was initially selected using  $\chi^2$ -tests for col-

locations with a significance level of p=0.00001. We then kept only the terms that occurred more than 50 times. For batch inference, convergence in training was defined as a change in the objective less than 0.1%. For online inference, the learning rate was chosen by optimizing evaluation error on a subsampled corpus and the number of iterations was set to optimize prediction error on an evaluation set drawn from the full corpus.

## 3.2. Predictive Performance

We first assess the predictive power of the IRTM, showing that the IRTM gives better predictions than MNIR and various supervised topic models. In these studies, we use the adjusted MAP estimate of y (Section 2.3), as this was the most effective strategy. Section 4 of the supplement com-

Table 2. Results of experiments comparing  $L_1$ -penalized text regression and the IRTM alone to a hybrid approach. Text regression is competitive with, and often better than, prediction based on generative models. Nonetheless, we find that adding a feature reduces test error on all our corpora—by as much as 12% (relative) compared to IRTM-only prediction or lasso-only prediction. An  $L_1$  penalty was used for the Words, Words +  $\hat{y}_{\text{MAP}}$ , and Words +  $\theta$  feature sets; the other regressions were unpenalized.

Features	Test error $(L_1)$					
	Amazon	Press Releases	Press Releases	Press Releases	Yelp	Yelp
		(Subsampled)	(Top Members)	(All)	(Subsampled)	(All)
Words	1.03	0.703	0.384	0.711	0.753	0.696
$\theta$	1.27	0.952	0.718	0.961	0.866	0.767
$\hat{y}_{ ext{MAP}}$	0.996	0.703	0.420	0.826	0.741	0.704
Words + $\hat{y}_{\text{MAP}}$	0.976	0.647	0.337	0.703	0.718	0.642
Words + $\theta$	1.03	0.705	0.383	0.711	0.739	0.661
$\theta + \hat{y}_{\text{MAP}}$	0.986	0.709	0.417	0.825	0.727	0.679

pares the test error of this approach to those of direct MAP estimation and prediction in the manner of (Taddy, 2013). We demonstrate that the IRTM's predictive performance is robust to changes in the distortion regularizer  $\lambda$ , which obviates the empirical Bayes approach taken in Taddy (2013). Finally, we explain how we can use the IRTM prediction in a text regression on word counts (Joshi et al., 2010), demonstrating that adding the reduced-dimension representation obtained from IRTM as a (single) additional feature by as much as 12%.

Figure 3 illustrates the results of model selection, exploring the number of topics K and the regularization  $\lambda$ . In all cases, we fit to a training set (80%) of the data), optimized the number of topics on an evaluation set (10%), and assessed on a test set (10%). These plots show that the IRTM's success is due to its use of topics; the best results on the complex press release corpora, for instance, came with  $K \geq 20$ . Further, the Press Releases (All) learning curve versus  $\lambda$  shows that a default value of  $\lambda = 1.0$  fares about as well as the best choice of  $\lambda$ . Results with the other corpora were similar.

Table 1 shows prediction errors on the gold-standard test set and compares them to those of several models: MNIR (Taddy, 2013), supervised LDA (Blei & McAuliffe, 2007), LDA and regression (Blei & McAuliffe, 2007), and Dirichlet-Multinomial regression (Mimno & McCallum, 2008). The table shows that IRTM performed best on every corpus, improving on MNIR by as much as 29.6%. The gains over MNIR are most pronounced on the complex press release corpora, which require large numbers of topics to model optimally (K > 20 in our experiments); our model's edge on the more homogeneous Yelp corpora is considerably less. This supports our intuition that topics are important for modeling context-specific distortion in heterogeneous corpora. Likewise, the IRTM's improvement over the supervised topic models confirms that variation in the manner of topic expression is more informative for sentiment and opinion analysis than the expression levels of topics (as manifested in the mixing distribution  $\theta_d$ ).

In pure prediction applications, text regression—where word counts are covariates in a regularized regression—is a popular alternative to topic-based methods (Joshi et al., 2010). Table 2 compares  $L_1$ -penalized (i.e. lasso) text regression to regression onto reduced-dimension representations obtained from LDA ( $\theta$ ) and the IRTM ( $\hat{y}_{MAP}$ ), as well as to regressions that combine these features. Using the IRTM significantly improves prediction on every corpus: adding  $\hat{y}_{MAP}$  to the feature vector of word counts produces drops in error as large as 12% (relative). In addition, in these fits, we found that the lasso puts most of its weight on the  $\hat{y}_{MAP}$  feature; it uses the words (i.e., the usual features in text regression) to slightly correct errors associated with prediction through  $\hat{y}_{MAP}$ .

#### 3.3. Exploring Topic Variation

We now show how to discover variation in the expression of fixed background topics by combining the topics and distortion to identify the most metadata-dependent terms. In this section, we concentrate on the subsampled and full press release corpora.

We base our analysis on the following scoring function:

$$score(k, w) = \beta_{kw} \Phi_w. \tag{5}$$

This score is the contribution of word w to the expected weight  $\mathbf{E}_{V \sim \beta_k}[\Phi_V]$  under topic distribution  $\beta_k$ . It makes sense as a measure of a word's sentiment content because each word influences  $\hat{y}_{\mathrm{MAP}}$  for a document through  $\mathbf{E}_{V \sim \beta_k(y)}[\Phi_V]$  (see Section 2.3). When we wish to find words in topic k most characteristic of documents with positive metadata, we can look at the words with most positive scores. Likewise, when we wish to find words in topic k most characteristic of negative metadata documents, we can look at the most negative-scoring words. This approach consistently gives revealing results supported by actual variation in word usage. Figures 1 and 4 illustrate

this for two topics. In both cases, Republican and Democratic words are obtained as the lowest- and highest-scoring words, respectively, according to (5). Neutral words are just the highest probability words in the base topic. The continuity between the representations shows this combination is reasonable. The supplement discusses exploration via direct examination of the families  $\beta_k(y)$  and explains the shortcomings of that approach.

Table 3. High- (Democratic) and low-scoring (Republican) words in the immigration topic, shown with the proportion of occurrences in documents from the respective parties. Proportions were based on LDA pseudocounts and defined as  $\frac{\text{count}^+}{\text{count}^y}$  (Democratic) and  $1 - \frac{\text{count}^+}{\text{count}^y}$ , respectively, per equations (6) and (7).

Democratic Terms	% Democratic In-Topic	Republican Terms	% Republican In-Topic
workers	72%	border security	77%
minimum wage	87%	reform	54%
undocumented	80%	immigration reform	63%
immigrants	75%	illegal immigrants	77%
security	62%	amnesty	70%
american workers	87%	immigration	51%
rights	71%	borders	56%
wages	92%	visa	63%
voting rights act	80%		
families	78%		
health care	69%		

We now examine differences in the discourse of Democrats (y = 1) and Republicans (y = -1) on issues of immigration reform, which falls under a broader topic about the legislative process itself.<sup>4</sup> As shown in Figure 1, high scoring words tended to concern employers, workers, immigrants' rights, and economic matters, while low scoring words were more likely to refer to border security. Putting ourselves in the position of a practitioner, we might then search among the high-scoring words for some that appear especially relevant to immigration and group these into thematic categories. This leads to the 11 Democratic and 8 Republican words shown in Table 3 (the proportions are explained below), which can be decomposed into a few different semantically coherent categories as follows. On the Democratic side, emergent themes include employment ("workers," "minimum wage," "american workers," "wages"), immigrants ("workers," "undocumented," "immigrants," "families"), welfare and rights ("minimum wage," "rights," "wages," "voting rights act," "families," "health care"), and, to a lesser degree, border control ("security"). On the Republican side, these are instead border control ("border security," "amnesty," "borders," and "visa"), immigrants ("illegal immigrants"), and immigration reform ("reform," "immigration reform"). All of these groupings represent possible lines of investigation for a political scientist.

Based on these breakdowns, we might expect that border

security dominates Republican discourse, while Democrats are more concerned with the economic and social condition and impact of immigrants. The difference between "undocumented"<sup>5</sup> and "illegal immigrants" as labels also suggests differing attitudes toward the people involved.

Such speculations require validation to become conclusions. Even before asking whether the differing vocabularies reflect differing attitudes, we need to show that the vocabularies do differ. Ideally, we would do this by seeing how often each word occurs in each topic in Democratic documents and in Republican documents. Since we do not observe topic labels, however, we must settle for expected counts

$$count^{y}(k, w) = \sum_{d} n_{d}^{w} \gamma_{dwk}$$
 (6)

Restricting to Democratic documents ( $y_d = 1$ ) gives us

$$\operatorname{count}^{+}(k, w) = \operatorname{count}^{y}(k, w)\big|_{d: y_{d}=1} = \sum_{d: y_{d}=1} n_{d}^{w} \gamma_{dwk}.$$
(7)

Based on this, we define the proportion  $\frac{\text{count}^+}{\text{count}^y}$  of Democratic uses of a word in a topic and the analogous Republican proportion  $1 - \frac{\text{count}^+}{\text{count}^y}$ . These proportions, converted to percentages, are the metrics we use in Table 3. Essentially by definition, these metrics capture the overall and Democratic word frequencies in each LDA topic.<sup>6</sup> As Table 3 shows, they confirm that the words that scored highly according to (5) are those that are much more prevalent in Democratic discourse on the topic—likewise, those with low scores are more prevalent in Republican discourse.

Anyone seeking a deeper understanding of the views on immigration policy articulated in this corpus would still need to go deeper than this; ultimately, it would be necessary to look at individual documents somehow believed to be representative of Republican and Democratic views on immigration, respectively. The IRTM facilitates the retrieval of such documents through a scoring function:

$$score(k, d) = \frac{\sum_{w} n_d^w \gamma_{dwk} \Phi_w}{\sum_{w} n_d^w \gamma_{dwk}}.$$
 (8)

The highest- and lowest-scoring documents will be those with greatest expected weight in the topic-and, thus, representative of the ends of the spectrum of document sentiment in that topic. Table 4 shows representative phrases on immigration reform from the two sides of the aisle, considering only documents with  $\theta_{dk} \geq 0.8$  in this topic.

<sup>&</sup>lt;sup>4</sup>Immigration likely falls under this topic in the corpus because of the extensive discussion of the Dream Act in the final years of the Bush presidency.

<sup>&</sup>lt;sup>5</sup> Followed, in 145 of 178 instances, by one of "immigrants" (69), "workers" (29), "aliens" (12), "immigration" (10), "persons" (5), "students" (4), "people" (4), "population" (3), "residents" (2), "children" (2), "individual" (2), "immigrant" (2), and "relatives" (1).

<sup>&</sup>lt;sup>6</sup>Note that these metrics' values depend on the properties of LDA, but not on our specific model of how LDA topics are distorted.

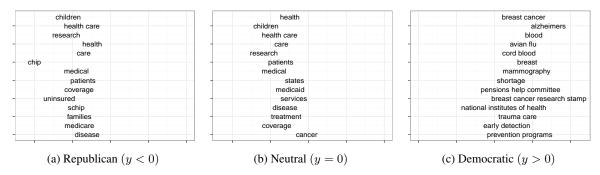


Figure 4. Republican (low-scoring) and Democratic (high-scoring) words in a topic family from the full press release corpus corresponding to medicine and health care using the score (5). The neutral words are the top words in the base topic  $\beta_k(0)$ . Horizontal position indicates  $\Phi$  value (left being more negative).

Table 4. Representative phrases from press releases on immigration policy. Sentences were chosen from among the top 25 most positive (Democratic) and most negative (Republican) documents according to score (8), subject to the requirement that  $\theta_{dk} \geq 0.8$  in the immigration topic.

in the minigration topic.	
Democrats	Republicans
includes extensive labor protec-	It is in our national security interest
tions for the temporary workers	to secure our <b>borders</b>
Millions of undocumented immi-	I have always opposed amnesty
<b>grants</b> persist in the shadows	
muster the political will to pass	praised the passage of an amend-
comprehensive reform that protects	ment he sponsored to the emergency
our security, bolsters our economy,	supplemental spending that would
and preserves America's tradition as	beef up funding for <b>border security</b>
a nation of <b>immigrants</b>	
shouldn't be making criminals	strengthens border security by
out of hardworking <b>families</b> .	increasing border patrol
holding employers accountable if	the vulnerability of our inade-
they hire illegal immigrants and	quately protected borders and the
dealing with the 12 million undoc-	need to allow an earned path to citi-
umented immigrants a way that	zenship
is practical and fair to american	
workers and taxpayers	
We should not punish undocu-	temporary visa workers
mented children who were brought	
to this country	

### 4. Conclusion and Future Work

We have described the inverse regression topic model (IRTM), a new model combining the strengths of topic modeling with those of the recently-proposed multinomial inverse regression (MNIR) framework. The IRTM extends MNIR by accounting for the heterogeneity of text corpora, and gains expressive power by capturing the way context distorts topic *expression*. This is in contrast to previous supervised topic models, which exclusively model the influence of context on the relative *prevalence* of different topics in a document (Blei & McAuliffe, 2007; Lacoste-Julien et al., 2008; Mimno & McCallum, 2008).

To estimate parameters for these models, we introduced an efficient variational MAP inference algorithm. We then de-

veloped a fast online inference algorithm with sparse updates based on stochastic subgradient descent.

We applied both algorithms to several text corpora, including 150K Yelp reviews and 73K Congressional press releases. Comparison to other models on the prediction task consistently demonstrated the advantages of our approach. The large gains over MNIR illustrated the benefit of adding topics, while improvements over supervised topic models provide evidence that variation in topic expression is more informative for opinion analysis than variation in topic prevalence.

Finally, we analyzed the divergence in discourse on immigration reform. This showed how our model can be used to uncover topic-specific variation in word usage and indicated how this might be useful in exploratory data analysis.

These results reveal the benefits of modeling variation in topic expression. Making inference in the IRTM even more scalable, extending the IRTM to account for metadata's influence on topic prevalence, and adding a forward regression component would all be natural next steps in the exploration of this methodology. Additionally, analyzing the exploratory power of the IRTM in detail would be an interesting applied extension of our work.

**Acknowledgements.** The authors would like to thank David Mimno, Rajesh Ranganath, and the anonymous reviewers for helpful feedback. MR is supported in part by a Cambridge Overseas Trust Scholarship. DMB is supported by NSF IIS-0745520, IIS-1247664, IIS-1009542, ONR N00014-11-1-0651, DARPA FA8750-14-2-0009, and the Alfred P. Sloan foundation.

## References

Blei, David M. and McAuliffe, Jon D. Supervised topic models. In *Advances in Neural Information Processing Systems (NIPS)* 20, 2007.

- Blei, David M., Ng, Andrew Y., and Jordan, Michael I. Latent Dirichlet allocation. *Journal of Machine Learning Research (JMLR)*, 3:993–1022, March 2003. ISSN 1532-4435.
- Blitzer, John, Dredze, Mark, and Pereira, Fernando. Biographies, bollywood, boomboxes and blenders: Domain adaptation for sentiment classification. In *Proceedings of 45th Annual Meeting of the Association for Computational Linguistics (ACL)*, pp. 187–205, 2007.
- Eisenstein, Jacob, Ahmed, Amr, and Xing, Eric P. Sparse additive generative models of text. In *Proceedings of the 28th International Conference on Machine Learning (ICML)*, pp. 1041–1048, 2011.
- Grimmer, Justin. Replication data for: The central role of communication in representation. http://hdl.handle.net/1902.1/14596, 2010.
- Hoffman, Matthew D., Blei, David M., Wang, Chong, and Paisley, John. Stochastic variational inference. *Journal* of Machine Learning Research, 14(1):1303–1347, 2013.
- Joshi, Mahesh, Das, Dipanjan, Gimpel, Kevin, and Smith, Noah A. Movie reviews and revenues: An experiment in text regression. In 2010 Conference of the North American Chapter of the Association for Computational Linguistics: Human Language Technologies, pp. 293–296, 2010.
- Lacoste-Julien, Simon, Sha, Fei, and Jordan, Michael I. DiscLDA: Discriminative learning for dimensionality reduction and classification. In Advances in Neural Information Processing Systems (NIPS) 21, pp. 897–904, 2008.
- Mimno, David M. and McCallum, Andrew. Topic models conditioned on arbitrary features with Dirichlet-multinomial regression. In *Proceedings of the 28th Conference on Uncertainty in Artificial Intelligence (UAI)*, 2008.
- Taddy, Matthew A. Multinomial inverse regression for text analysis. *Journal of the American Statistical Association* (*JASA*), 108(3):755–770, 2013.
- Yelp, Inc. Yelp Academic Dataset. http://www.yelp.com/academic\_dataset, 2012.